(e(e))// [b)=(e)



Ongoing Living Update of COVID-19 Therapeutic Options: Summary of Evidence

Rapid Review, 29 January 2021





Ongoing Living Update of COVID-19 Therapeutic Options: Summary of Evidence. Rapid Review, 29 January 2021

PAHO/IMS/EIH/COVID-19/21-0002

© Pan American Health Organization, 2021

Some rights reserved. This work is available under the Creative Commons AttributionNonCommercial-ShareAlike 3.0 IGO license (CC BY-NC-SA 3.0 IGO; https://creativecommons.org/licenses/by-nc-sa/3.0/igo).

Under the terms of this license, this work may be copied, redistributed, and adapted for noncommercial purposes, provided the new work is issued using the same or equivalent Creative Commons license and it is appropriately cited, as indicated below. In any use of this work, there should be no suggestion that the Pan American Health Organization (PAHO) endorses any specific organization, product, or service. Use of the PAHO logo is not permitted.

All reasonable precautions have been taken by PAHO to verify the information contained in this publication. However, the published material is being distributed without warranty of any kind, either expressed or implied. The responsibility for the interpretation and use of the material lies with the reader. In no event shall PAHO be liable for damages arising from its use.

Disclaimer

This document includes the results of a rapid systematic review of current available literature. The information included in this review reflects the evidence as of the date posted in the document. In recognition of the fact that there are numerous ongoing clinical studies, PAHO will periodically update this review and corresponding recommendations as new evidence becomes available.



Table of contents

Exec	cutive summary	ji
Ва	ckground	ii
Su	ımmary of evidence	ii
Ke	y findings	хii
Ch	anges since previous edition	xi۷
Co	oncluding remarks	ΧV
На	ıllazgos clave	ΧV
Ca	mbios respecto a la anterior versiónx	(Vii
Co	onclusiones	. XX
Syste	ematic review of therapeutic options for treatment of COVID-19	1
Ва	ckground	1
Me	ethods	1
9	Search strategy	2
9	Study selection	2
I	Inclusion criteria	2
l	Living evidence synthesis	3
Re	esults	4
9	Studies identified and included	4
F	Risk of bias	4
Ма	ain findings	7
F	Full description of included studies	.27
Ар	pendix 1. Summary of findings tables1	131
Re	eferences1	148

Executive summary

Background

The urgent need for evidence on measures to respond to the COVID-19 pandemic had led to a rapid escalation in numbers of studies testing potential therapeutic options. The vast amount of data generated by these studies must be interpreted quickly so that physicians have the information to make optimal treatment decisions and manufacturers can scale-up production and bolster supply chains. Moreover, obtaining a quick answer to the question of whether or not a particular intervention is effective can help investigators involved in the many ongoing clinical trials to change focus and pivot to more promising alternatives. Since many physicians are currently using treatments that rely on compassionate-use exemptions or off-label indications to treat patients with COVID-19, it is crucial that they have access to the most up-to-date research evidence to inform their treatment decisions.

To address this evidence gap, we compiled the following database of evidence on potential therapeutic options for COVID-19. We hope this information will help investigators, policy makers, and prescribers navigate the flood of relevant data to ensure that management of COVID-19, at both individual and population levels, is based on the best available knowledge. We will endeavor to continually update this resource as more research is released into the public space.

Summary of evidence

Tables 1 and 2, which divide the total group of identified studies into randomized (Table 1) and non-randomized (Table 2) designs, indicate the primary outcome measures used for each investigation and the level of certainty. Table 3, below, summarizes the status of evidence for the 79 potential therapeutic options for COVID-19 for which studies were identified through our systematic review.

Table 1. List of RCTs of interventions for COVID-19 with primary outcome measures and certainty (n=196)

Intervention		Overall number of studies including the intervention, n=196	Mortality (n of studies)	Invasive mechanical ventilation (n of studies)	Symptom resolution (n of studies)	Prevention of infection (n of studies)	Adverse events (n of studies)
Hydroxychloroquine or Chloroquine		31	8	7	5	6	8
Ivermectin	NEW	22	7	1	7	3	2
Glucocorticoids	NEW	12	11	5	4		6
Convalecent plasma	NEW	11	10	5	4		3
Favipiravir		10			6		1
Tocilizumab	NEW	9	7	7	3		8
Lopinavir-Ritonavir		8	3	3	2		1
Remdesivir		6	4 (*)	4	3		3
Umifenovir		5					
Coclchicine	NEW	4	2	2			1
Interferon beta-1a	NEW	4	3	3	2		
Sofosbuvir/Daclatasvir		4	2	2	2		
Azithromycin		3	3	2	2		1
Bamlanivimab	NEW	3	1		2		3
IVIG		3		2			1
Mesenchimal cell tranplantation		3	1		1		
Vitamin C	NEW	3	3	3	1		
	INEVV						
Vitamin D		3		1			1
Zinc		3		1	1		
ACEIs or ARBs (continuation)	NEW	2		2			
Bromhexine Hydrochloride		2		1	1		1
Leflunomide		2					
Ozone		2	2		1		1
99mTc-MDP		1					
Anakinra	NEW	1	1	1	1		1
Anticoagulants		1	1				
Aprepitant		1					
Auxora		1	1	1			
Azvudine		1					
Baloxavir		1			1		
Bamlanivimab + etesevimab		1	1		1		1
Baricitinib		1	1	1	1		1
BCG		1	1				
Chloroquine nasal drops	NEW						
Cofactors	INCH	1			1		1
							1
CIGB-325		1			1		1
Darunavir-Cobicistat		1					
Dutasteride		1					
Electrolyzed saline		1	1		1		
Enisamium	NEW	1			1		
Febuxostat		1					
Flebuxamine		1	1	1			1
Icatibant		1	1				
iC1e/K		1	1				
IFN-alpha2b + IFN-gamma		1					
IFX-1		1	1				1
INM005 (equine antibodies)	NEW	1	1	1	1		1
Interferon beta-1b		1	1	1	1		
Interferon beta-1a (inhaled)		1	1	1	1		1
Interferon kappa + TFF2		1	1				1
Itolizumab		1	1	1			1
Levamizole	NEW	1			1		
Lincomecin		1					
Molnupiravir		1					1
Mouthwash (hydrogen peroxide)		1	1	1	1		
Mouthwash (povidone iodine or essen	tial nile)						
N-acetylcysteine	uui oiio,	1		1			1
Nasal hypertonic saline		1			1		
					1		
Nitazoxanide		1			1		
Novaferon		1					
Omega-3 fatty acids		1					
Peg-IFN lambda		1					1
Progesterone		1		1			1
Prolectin-M		1	1	1			1
Propolis	NEW	1	1	1	1		
Proxalutide	NEW	1	1	1			
Querceritin	NEW	1	1		1		
Ramipril		1	1			1	
Recombinant Super-Compound IFN		1	1		1		
REGN-COV2 (Regeneron)		1					1
Ribavirin		1					



Ribavirin + Interferon beta-1b	1				
Ruxolitinib	1			1	
rhG-CSF	1	1		1	1
Sarilumab	1	1	1		
Sulodexide	1	1	1		1
Telmisartan	1	1	1		
Triazavirin	1	1		1	1
α-Lipoic acid	1	1			

(*) Inconsistent results between included studies. Beigel et al. informed mortality reduction with remdesivir while WHO SOLIDARITY found no significant differences. Pooled estimates show a small non-statitically significant mortality reduction (RR 0.94, 95%CI 0.82 - 1.08).

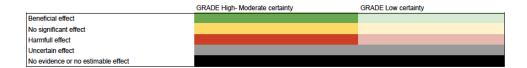


Table 2. List of non-RCTs of interventions for COVID-19 with primary outcome measures and certainty (n=27)

		Mortality	Symptom resolution (n of studies)	Adverse events (n of studies)
Anticoagulants	15	12		
NSAID	7	7		
Famotidine	3	3		
Colchicine	2	2		

* Only specific transfusion related adverse events



Table 3. Summary of findings on potential therapeutic options for COVID-19 (n=79), as of 29 January 2021

	Intervention	Summary of findings
1	99mTc-MDP	Uncertainty in potential benefits and harms. Further research is needed.
2	ACEIs or ARBs	Continuing ACEIS or ARBs in patients with COVID-19 may not increase mortality nor mechanical ventilation requirements
3	Anakinra	Anakinra may not improve time to symptom resolution. It is uncertain if it affects mortality, mechanical ventilation requirements or increases severe adverse events. Further research is needed.
4	Anticoagulants	There are specific recommendations on the use of antithrombotic agents. Studies are ongoing to evaluate the preventive and therapeutic use of antithrombotic agents to mitigate the thrombotic and hemorrhagic events and assess the potential drug interactions with investigational drugs.
5	Aprepitant	Uncertainty in potential benefits and harms. Further research is needed.
6	Auxora	Uncertainty in potential benefits and harms. Further research is needed.
7	Azithromycin	Azithrimycin probably does not reduce mortality or mechanical ventilation and does not improve time to symptom resolution.
8	Azvudine	Uncertainty in potential benefits and harms. Further research is needed.
9	Baricitinib	Baricitinib may reduce mortality, mechanical ventilation requirements and may improve time to symptom resolution. However certainty of the evidence was low because of risk of bias and imprecision. Further research is needed.
10	Baloxavir	Uncertainty in potential benefits and harms. Further research is needed.

	Intervention	Summary of findings
11	Bamlanivimab (monoclonal antibody)	Bamlanivimab probably does not significantly improve time to symptom resolution. It is uncertain if it affects mortality, mechanical ventilation requirements or increases severe adverse events. Further research is needed.
12	Bamlanivimab + etesevimab (monoclonal antibodies)	Bamlanivimab + etesevimab probably does not significantly improve time to symptom resolution. It is uncertain if it affects mortality, mechanical ventilation requirements or increases severe adverse events. Further research is needed.
13	BCG	Uncertainty in potential benefits and harms. Further research is needed.
14	Bromhexine hydrochloride	Uncertainty in potential benefits and harms. Further research is needed.
15	Chloroquine nasal drops	Uncertainty in potential benefits and harms. Further research is needed.
16	CIGB-325	Uncertainty in potential benefits and harms. Further research is needed.
17	Cofactors (L-carnitine, N- acetylcysteine, nicotinamide, serine)	Uncertainty in potential benefits and harms. Further research is needed.
18	Colchicine	Colchicine may reduce mortality and probably reduce mechanical ventilation requirements. Certainty of the evidence was low for mortality and moderate for mechanical ventilation requirements.
19	Convalescent plasma	Convalescent plasma probably does not reduce mortality. Certainty of the evidence was moderate.
20	Darunavir-cobicistat	Uncertainty in potential benefits and harms. Further research is needed.
21	Dutasteride	Uncertainty in potential benefits and harms. Further research is needed.
22	Electrolyzed saline	Uncertainty in potential benefits and harms. Further research is needed.



	Intervention	Summary of findings
23	Enisamium	Uncertainty in potential benefits and harms. Further research is needed.
24	Famotidine	Uncertainty in potential benefits and harms. Further research is needed.
25	Favipiravir	Favipravir may improve time to symptom resolution. It is uncertain if favipravir affects mortality or mechanical ventilation requirements. Further research is needed.
26	Febuxostat	Uncertainty in potential benefits and harms. Further research is needed.
27	Flevuxamine	Uncertainty in potential benefits and harms. Further research is needed.
28	Hydroxychloroquine and chloroquine	Hydroxychloroquine or chloroquine probably does not reduce mortality, invasive mechanical ventilation nor significantly improves time to symptom resolution with moderate certainty. When used prophylactically in persons exposed to COVID-19 it may not significantly reduce the risk of infection. However, certainty of the evidence is low because of risk of bias and imprecision. HCQ/CQ may also be associated with a small increase in severe adverse events.
29	lcatibant/iC1e/K	Uncertainty in potential benefits and harms. Further research is needed.
30	IFX-1	Uncertainty in potential benefits and harms. Further research is needed.
31	INM005 (polyclonal fragments of equine antibodies)	Uncertainty in potential benefits and harms. Further research is needed.
32	Interferon alpha-2b and Interferon gamma	Uncertainty in potential benefits and harms. Further research is needed.
33	Interferon beta-1a	IFN beta-1a probably does not reduce mortality nor invasive mechanical ventilation requirements. Inhaled interferon beta-1a may improve time to symptom resolution.



	Intervention	Summary of findings
34	Interferon beta-1b	Uncertainty in potential benefits and harms. Further research is needed.
35	Interferon kappa and TFF2	Uncertainty in potential benefits and harms. Further research is needed.
36	Itolizumab	Uncertainty in potential benefits and harms. Further research is needed.
37	Ivermectin	Uncertainty in potential benefits and harms. Further research is needed. Although pooled estimates suggest significant benefits with ivermectin, included studies methodological limitations and a small overall number of events results in very low certainty of the evidence. Further research is needed to confirm or discard those findings.
38	Intravenous immunoglobulin	Uncertainty in potential benefits and harms. Further research is needed.
39	Leflunomide	Uncertainty in potential benefits and harms. Further research is needed.
40	Lincomycin	Uncertainty in potential benefits and harms. Further research is needed.
41	Lopinavir-ritonavir	Lopinavir-ritonavir probably does not reduce mortality with moderate certainty. Lopinavir-ritonavir may not be associated with a significant increase in severe adverse events. However, the certainty is low because of risk of bias and imprecision.
42	Mesenchymal stem-cell transplantation	Uncertainty in potential benefits and harms. Further research is needed.
43	Molnupiravir	Uncertainty in potential benefits and harms. Further research is needed.
44	Mouthwash (hydrogen peroxide)	Uncertainty in potential benefits and harms. Further research is needed.

	Intervention	Summary of findings
45	Mouthwash (povidone iodine or essential oils)	Uncertainty in potential benefits and harms. Further research is needed.
46	N-acetylcysteine	Uncertainty in potential benefits and harms. Further research is needed.
47	Nasal hypertonic saline	Uncertainty in potential benefits and harms. Further research is needed.
48	Nitazoxanide	Uncertainty in potential benefits and harms. Further research is needed.
49	Novaferon	Uncertainty in potential benefits and harms. Further research is needed.
50	Non-steroidal anti- inflammatory drugs (NSAIDs)	Current best evidence suggests no association between NSAID consumption and COVID-19 related mortality. However, certainty of the evidence is very low because of risk of bias. Further research is needed.
51	Omega-3 fatty acids	Uncertainty in potential benefits and harms. Further research is needed
52	Ozone	Uncertainty in potential benefits and harms. Further research is needed.
53	Peg-interferon lamda	Uncertainty in potential benefits and harms. Further research is needed.
54	Pentoxifylline	Uncertainty in potential benefits and harms. Further research is needed.
55	Progesterone	Uncertainty in potential benefits and harms. Further research is needed
56	Prolectin-M	Uncertainty in potential benefits and harms. Further research is needed



	Intervention	Summary of findings
57	Propolis	Uncertainty in potential benefits and harms. Further research is needed
58	Proxalutide	Uncertainty in potential benefits and harms. Further research is needed
59	Quercetin	Uncertainty in potential benefits and harms. Further research is needed
60	Ramipril	Uncertainty in potential benefits and harms. Further research is needed.
61	Recombinant super- Compound Interferon	Uncertainty in potential benefits and harms. Further research is needed.
62	REGN-COV2 (Regeneron)	Uncertainty in potential benefits and harms. Further research is needed.
63	Remdesivir	Remdesivir may slightly reduce mortality and improve time to symptom resolution without significantly increasing the risk of severe adverse events. However, the certainty is low because of risk of bias and imprecision.
64	rhG-CSF (in patients with lymphopenia)	Uncertainty in potential benefits and harms. Further research is needed.
65	Ribavirin	Uncertainty in potential benefits and harms. Further research is needed.
66	Ribavirin + Interferon beta-1b	Uncertainty in potential benefits and harms. Further research is needed.
67	Ruxolitinib	Uncertainty in potential benefits and harms. Further research is needed.
68	Sarilumab	Sarilumab may reduce mortality and mechanical ventilation requirements.



	Intervention	Summary of findings
69	Sofosbuvir/daclatasvir	Uncertainty in potential benefits and harms. Further research is needed.
70	Steroids	Steroids reduce mortality and probably reduce invasive mechanical ventilation requirements in patients with severe COVID-19 infection with moderate certainty. Steroids may not significantly increase the risk of severe adverse events.
71	Sulodexide	Uncertainty in potential benefits and harms. Further research is needed.
72	Telmisartan	Uncertainty in potential benefits and harms. Further research is needed.
73	Tocilizumab	Tocilizumab may not reduce mortality but probably reduces mechanical ventilation requirements without possibly increasing severe adverse events.
74	Triazavirin	Uncertainty in potential benefits and harms. Further research is needed.
75	Umifenovir	Uncertainty in potential benefits and harms. Further research is needed.
76	Vitamin C	Uncertainty in potential benefits and harms. Further research is needed.
77	Vitamin D	Uncertainty in potential benefits and harms. Further research is needed.
78	Zinc	Uncertainty in potential benefits and harms. Further research is needed.
79	α-Lipoic acid	Uncertainty in potential benefits and harms. Further research is needed.



Key findings

- Therapeutic options: More than 200 therapeutic options or their combinations are being investigated in more than 1,700 clinical trials. In this review, we examined 79 therapeutic options.
- **Steroids:** The body of evidence on steroids, which includes twelve RCTs, shows that low or moderate dose treatment schemes (RECOVERY trial dose was 6 mg of oral or intravenous preparation once daily for 10 days) are probably effective in reducing mortality in patients with severe COVID-19 infection. These results remained robust after including studies in which patients with acute respiratory distress syndrome (ARDS) secondary to alternative etiologies (not COVID-19 related) were randomized to steroids or placebo/no steroids.
- **Remdesivir:** In the WHO SOLIDARITY trial, remdesivir resulted in little or no effect on overall mortality, initiation of ventilation and duration of hospital stay among hospitalized patients. When combining those findings with those from five other RCTs, remdesivir may slightly reduce mortality and invasive mechanical ventilation requirements and may improve time to symptom resolution. However, overall certainty of the evidence is low and further research is needed to confirm these findings.
- Hydroxychloroquine, lopinavir–ritonavir and interferon beta-1a: The body of evidence on hydroxychloroquine, lopinavir-ritonavir and interferon beta-1a, including anticipated findings from the RECOVERY and SOLIDARITY trials, showed no benefit in terms of mortality reduction, invasive mechanical ventilation requirements or time to clinical improvement. Furthermore, the analysis showed probable mortality increment in those patients treated with hydroxychloroquine. Six studies assessed hydroxychloroquine in exposed individuals and showed a non-statistically significant trend towards reduction in symptomatic infection. Further research is needed to confirm these findings.
- **Convalescent plasma:** The results of eleven RCTs assessing convalescent plasma in COVID-19 patients showed no mortality reduction in hospitalized patients. Certainty of the evidence is moderate.
- **Tocilizumab:** The results of nine RCTs assessing tocilizumab show that, in patients with severe disease, tocilizumab may not reduce mortality but probably reduces mechanical ventilation requirements without significantly increasing severe adverse events.
- Colchicine: The results of four RCTs assessing Colchicine, including the COLCORONA study with 4488 patients with recent COVID-19 diagnosis and risk factors for severe diseases, show probable mortality and mechanical ventilation reduction.



- **Ivermectin:** Although 22 RCTs assessed ivermectin in patients with COVID-19, only seven of those studies reported on clinical important outcomes. Pooled estimates suggest mortality reduction with ivermectin but the certainty of the evidence was very low because of methodological limitations and small number of events. Further research is needed to confirm these findings.
- **Baricitinib:** The results of one RCT show that, in patients with moderate to severe disease, baricitinib may reduce mortality, mechanical ventilation requirements and time to symptom resolution. However the certainty of the evidence was low because of risk of bias and a small number of events. Further research is needed to confirm or discard these findings.
- **Bamlinivimab:** The results of three RCTs suggest that bamlinivimab may not significantly improve time to symptom resolution. Its effects on other relevant outcomes are uncertain. Further research is needed.
- INM005 (polyclonal fragments of equine antibodies): Currently, there is very low certainty about the effects of INM005 on clinically important outcomes.
- **Famotidine:** Currently, there is very low certainty about the effects of famotidine on clinically important outcomes.
- Thromboembolic complications: Thromboembolic complications in patients infected with COVID-19 are relatively frequent. As for hospitalized patients with severe medical conditions current guidelines recommend thromboprophylactic measures to be adopted for inpatients with COVID-19 infection.
- **NSAIDS:** No association between NSAID exposure and increased mortality was observed. However, certainty of the evidence is very low and further research is needed to confirm these findings.
- **ACEIs or ARBs:** Continuing ACEIs or ARBs in patients with COVID-19 may not increase mortality nor invasive mechanical ventilation requirements. However, certainty of the evidence is low and further research is needed to confirm these findings.

Changes since previous edition

• Enisamium: New evidence included affecting results interpretation and/or certainty of the evidence judgments



- **Ivermectin:** New evidence included without significant changes
- Interferon beta 1-a: New evidence included without significant changes
- Convalescent plasma: New evidence included affecting results interpretation and/or certainty of the evidence judgments
- Proxalutide: New evidence included affecting results interpretation and/or certainty of the evidence judgments
- Vitamin C: New evidence included without significant changes
- Omega-3 fatty acids: New evidence included affecting results interpretation and/or certainty of the evidence judgments
- Levamizole: New evidence included affecting results interpretation and/or certainty of the evidence judgments
- **Propolis:** New evidence included affecting results interpretation and/or certainty of the evidence iudgments
- Ozone: New evidence included without significant changes
- Tocilizumab: New evidence included affecting results interpretation and/or certainty of the evidence judgments
- **ACEI/ARB:** New evidence included without significant changes
- Anakinra: New evidence included without significant changes
- Chloroquine nasal drops: New evidence included affecting results interpretation and/or certainty of the evidence judgments
- Quercetin: New evidence included affecting results interpretation and/or certainty of the evidence judgments
- Steroids: New evidence included affecting results interpretation and/or certainty of the evidence judgments

INM005 (polyclonal fragments of equine antibodies): New evidence included affecting results interpretation and/or certainty of the evidence judgments





Concluding remarks

- The Pan American Health Organization (PAHO) is continually monitoring ongoing research on any possible therapeutic options. As evidence emerges, then WHO/PAHO will immediately assess and update its position, particularly as it applies to any special sub-group populations such as children, expectant mothers, and those with immune conditions.
- PAHO is also mindful of the emerging differential impact of COVID-19 on ethnic and minority groups and is continuously seeking data that could help in mitigating excess risk of severe illness or death in minority sub-groups. These groups are plagued by social and structural inequities that bring to bear a disproportionate burden of COVID illness.
- The safety of the patient suffering from COVID-19 is a key priority to improve the quality of care in the provision of health services.
- There remains an urgent need for additional high-quality randomized controlled trials that include patients with COVID-19 before most therapeutic options can be administered with any confidence. Adequately designed and reported clinical trials are crucial for the practice of evidence-based medicine. Most of the research to date on COVID-19 has very poor methodology that is hidden and very difficult to validate. Greater transparency and better designed studies are urgently needed.

Hallazgos clave

- Opciones terapéuticas: Se están investigando más de 200 intervenciones terapéuticas o sus combinaciones en más de 1700 estudios clínicos. En esta revisión se incluyen 79 intervenciones para el manejo de pacientes con COVID-19.
- Esteroides: El conjunto de evidencia sobre los esteroides incluye doce ensayos clínicos controlados aleatorizados (ECCA) y muestra que la administración de dosis bajas y moderadas (la dosis utilizada en el estudio RECOVERY fue dexametasona 6 mg diarios por vía oral o endovenosa durante 10 días) probablemente reducen la mortalidad en pacientes con infección grave por COVID-19. Los resultados se mantuvieron uniformes tras agregar al análisis estudios en los que pacientes con SDRA de otras etiologías recibieron corticosteroides o manejo estándar de forma aleatoria.
- **Remdesivir:** En el estudio SOLIDARITY de la OMS, el remdesivir no tuvo un efecto clínicamente relevante sobre la mortalidad global, la necesidad de ventilación mecánica invasiva o el tiempo de estadía hospitalaria. Tras combinar dichos resultados con otros tres ECCA, se

observó que el remdesivir podría reducir la mortalidad, la necesidad de ventilación mecánica invasiva y mejorar el tiempo hasta la resolución de los síntomas. Sin embargo, la certeza en la evidencia es baja y se necesita más información procedente de estudios con un diseño adecuado para confirmar o descartar estos hallazgos.

- Hidroxicloroquina, interferón beta 1-a y lopinavir-ritonavir: El conjunto de evidencia sobre hidroxicloroquina, interferón beta 1-a y lopinavir-ritonavir, incluidos los resultados preliminares de los estudios RECOVERY y SOLIDARITY, no muestra beneficios en la reducción de la mortalidad, necesidad de ventilación mecánica invasiva o el plazo necesario para la mejoría clínica. Incluso la evidencia sobre hidroxicloroquina sugiere que su utilización probablemente genere un incremento en la mortalidad. Seis estudios que evaluaron la hidroxicloroquina en personas expuestas a la COVID-19 mostraron una tendencia hacia una reducción en el riesgo de infección, pero esta no resulta estadísticamente significativa. Se necesita más información procedente de estudios con un diseño adecuado para confirmar o descartar estos hallazgos.
- Plasma de convalecientes: Los resultados de once ECCA que evaluaron el uso de plasma de convalecientes en pacientes con COVID-19 mostraron ausencia de reduccion de la mortalidad en pacientes hospitalizados. La certeza en la evidencia es moderada.
- Tocilizumab: Los resultados de nueve ECCA muestran que tocilizumab podría no reducir la mortalidad, pero probablemente reduce los requerimientos de ventilación invasiva sin un incremento importante en efectos adversos severos.
- Colchicina: Los resultados de cuatro ECCA, incluyendo al estudio COLCORONA que incluyó 4488 pacientes con diagnóstico reciente de COVID-19 y factores de riesgo para enfermedad severa, mostraron una probable reducción en la mortalidad y los requerimientos de ventilación mecánica invasiva.
- Ivermectina: A pesar de que 22 ECCA evaluaron ivemectina en pacientes con COVID-19, solo siete de estos estudios reportaron sobre desenlaces clínicamente importantes. Los resultados combinados de estos estudios sugieren una reducción en la mortalidad con ivermectina, sin embargo, la certeza en la evidencia resultó muy baja por limitaciones metodológicas y un número pequeño de eventos. Se necesita más información procedente de estudios con un diseño adecuado para confirmar o descartar estas conclusiones.
- Baricitinib: Los resultados de un ECCA muestran que, en pacientes con enfermedad moderada a severa, baricitinib podría reducir la mortalidad, los requerimientos de ventilación mecánica invasiva y mejorar el tiempo a resolución de los síntomas. Sin embargo la certeza en la evidencia





resultó baja por riesgo de sesgo y un número pequeño de eventos. Se necesita más información para confirmar o descartar estas conclusiones.

- **Bamlinivimab:** Los resultados de tres ECCA sugieren que bamlinivimab podría no mejorar significativamente el tiempo a resolución de los síntomas. Sus efectos sobre otros desenlaces importantes son inciertos. Se necesita más información para confirmar o descartar estas conclusiones.
- INM005 (fragmentos policionales de anticuerpos equinos): Hasta el momento, la evidencia sobre los efectos de INM005 es de muy baja certeza. Se necesita más información procedente de estudios con un diseño adecuado para evaluar su eficacia.
- Famotidina: Hasta el momento, la evidencia sobre los efectos de la famotidina es de muy baja certeza. Se necesita más información procedente de estudios con un diseño adecuado para evaluar su eficacia y seguridad.
- Complicaciones tromboembólicas: Las complicaciones tromboembólicas en pacientes con COVID-19 son frecuentes. Al igual que en pacientes hospitalizados por afecciones médicas graves, las directrices de práctica clínica vigentes indican que los pacientes hospitalizados por COVID-19 sean tratados con medidas tromboprofilácticas.
- Antiinflamatorios no esteroideos (AINES): Hasta el momento, el uso de AINES no está asociado con un incremento en la mortalidad. Sin embargo, la certeza en la evidencia es muy baja, por lo que se necesita más información procedente de estudios con un diseño adecuado para confirmar o descartar estas conclusiones.
- IECA y ARB: La continuación del tratamiento con IECA y ARB en pacientes con COVID-19 podría no aumentar la mortalidad ni los requerimientos de ventilación mecánica invasiva. Sin embargo, la certeza en la evidencia es baja, por lo que se necesita más información procedente de estudios con un diseño adecuado para confirmar o descartar estas conclusiones.

Cambios respecto a la anterior versión

- Enisamium: La evidencia nueva modifica la interpretación de los resultados o la certeza de la evidencia.
- Ivermectina: La evidencia nueva no da lugar a cambios significativos.
- Interferon beta 1-a: La evidencia nueva no da lugar a cambios significativos.



- Plasma de convalecientes: La evidencia nueva modifica la interpretación de los resultados y la certeza de la evidencia.
- **Proxalutide:** N La evidencia nueva modifica la interpretación de los resultados o la certeza de la evidencia.
- Vitamina C: La evidencia nueva no da lugar a cambios significativos.
- Omega-3 (ácidos grasos): La evidencia nueva modifica la interpretación de los resultados o la certeza de la evidencia.
- Levamisol: La evidencia nueva modifica la interpretación de los resultados o la certeza de la evidencia.
- **Propolis:** La evidencia nueva modifica la interpretación de los resultados o la certeza de la evidencia.
- Ozono: La evidencia nueva no da lugar a cambios significativos.
- Tocilizumab: La evidencia nueva modifica la interpretación de los resultados o la certeza de la evidencia.
- IECA/ARB: La evidencia nueva no da lugar a cambios significativos.
- Anakinra: La evidencia nueva modifica la interpretación de los resultados o la certeza de la evidencia.
- Cloroquina en gotas nasales: La evidencia nueva modifica la interpretación de los resultados o la certeza de la evidencia.
- Quercetin: La evidencia nueva modifica la interpretación de los resultados o la certeza de la evidencia.
- Corticoides: La evidencia nueva modifica la interpretación de los resultados o la certeza de la evidencia.
- INM005 (fragmentos policlonales de anticuerpos equinos): La evidencia nueva modifica la interpretación de los resultados o la certeza de la evidencia.



Conclusiones

- La Organización Panamericana de la Salud (OPS) hace seguimiento en todo momento de la evidencia en relación con cualquier posible intervención terapéutica. A medida que se disponga de nueva evidencia, la OPS la incorporará con rapidez y actualizará sus recomendaciones, especialmente si dicha evidencia se refiere a grupos en situación de vulnerabilidad como los niños, las mujeres embarazadas o los pacientes inmunocomprometidos, entre otros.
- La OPS también tiene en cuenta las diferencias en el impacto de la COVID-19 sobre las minorías y los diferentes grupos étnicos. En consecuencia, la Organización recopila constantemente información que pueda servir para mitigar el exceso de riesgo de enfermedad grave o muerte de estas minorías. Estos grupos sufren inequidades sociales y estructurales que conllevan una carga de enfermedad desproporcionada.
- La seguridad de los pacientes afectados por la COVID-19 es una prioridad clave de la mejora de la calidad de la atención y los servicios de salud.
- Sigue siendo apremiante la necesidad de elaborar ensayos clínicos aleatorizados de alta calidad que incluyan pacientes con COVID-19 a fin de poder desarrollar estrategias de manejo confiables. La importancia de los ensayos clínicos controlados aleatorizados con un diseño adecuado es fundamental en la toma de decisiones basadas en evidencia. Hasta el momento, la mayoría de la investigación en el campo de la COVID-19 tiene muy baja calidad metodológica, lo que dificulta su uso y aplicación.



Systematic review of therapeutic options for treatment of COVID-19

Background

The vast amount of data generated by clinical studies of potential therapeutic options for COVID-19 presents important challenges. This new information must be interpreted quickly so that prescribers can make optimal treatment decisions with as little harm to patients as possible, and so that medicines manufacturers can scale-up production rapidly and bolster their supply chains. Interpreting new data quickly will save lives by ensuring that reportedly successful drugs can be administered to as many patients as possible as quickly as possible. Moreover, if evidence indicates that a medication is not effective, then ongoing clinical trials could change focus and pivot to more promising alternatives. Since many physicians are currently using treatments that rely on compassionate-use exemptions or off-label indications to treat patients with COVID-19,¹ it is crucial that they have access to the most up-to-date research evidence to inform their treatment decisions.

To address this evidence gap, we compiled the following database of evidence on potential therapeutic options for COVID-19. We hope this information will help investigators, policy makers, and prescribers navigate the flood of relevant data to ensure that management of COVID-19 at both individual and population levels is based on the best available knowledge. We will endeavor to continually update this resource as more research is released into the public space.

Methods

We used the Living OVerview of Evidence (L·OVE; https://iloveevidence.com) platform to identify studies for inclusion in this review. This platform is a system that maps PICO (Patient–Intervention–Comparison–Outcome) questions to a repository developed by Epistemonikos Foundation. This repository is continuously updated through searches in electronic databases, preprint servers, trial registries, and other resources relevant to COVID-19. The last version of the methods, the total number of sources screened, and a living flow diagram and report of the project is updated regularly on the L·OVE website.²



Search strategy

We systematically searched in L·OVE for COVID-19. The search terms and databases covered are described on the L·OVE search strategy methods page available at: https://app.iloveevidence.com/loves/5e6fdb9669c00e4ac072701d?question_domain=undefined§ion=methods. The repository is continuously updated, and the information is transmitted in real-time to the L·OVE platform, however, it was last checked for this review on January 29, 2021. The searches covered the period from the inception date of each database, and no study design, publication status or language restriction was applied.

Study selection

The results of the searches in the individual sources were de-duplicated by an algorithm that compares unique identifiers (database identification number, digital object identifier (DOI), trial registry identification number), and citation details (i.e. author names, journal, year of publication, volume, number, pages, article title, and article abstract). Then, the information matching the search strategy was sent in real-time to the L·OVE platform where at least two authors independently screened the titles and abstracts yielded against the inclusion criteria. We obtained the full reports for all titles that appeared to meet the inclusion criteria or required further analysis and then decided about their inclusion.

Inclusion criteria

We aimed to find all available RCTs for potential therapeutic pharmacological interventions for COVID-19 with study designs that included head-to-head comparisons, or control groups with no intervention or a placebo. Target patient populations included both adults and children exposed to or with confirmed or suspected COVID-19. We focused on comparative effectiveness studies that provide evidence on outcomes of crucial importance to patients (mortality, invasive mechanical ventilation, symptom resolution or improvement, infection [prophylaxis studies] and severe adverse events).³ In addition to RCTs, we included comparative non-RCTs that report on effects of interventions that are being extensively used within the region (Table 3). For some of these interventions (anticoagulants and non-steroidal anti-inflammatory drugs [NSAIDs]), we only incorporated non-RCTs that included at least 100 patients. We presented results of RCT and non-RCT separately.⁴

Living evidence synthesis

An artificial intelligence algorithm deployed in the Coronavirus/COVID-19 topic of the L·OVE platform provides instant notification of articles with a high likelihood of being eligible. The authors review them, decide upon inclusion, and update the living web version of the review accordingly. If meta-analytical pooling is possible from retrieved evidence, we will do this to derive more precise estimates of effect and derive additional statistical power.

The focus has been on RCTs studies for all included therapeutic pharmacological interventions (adults and children). Adults and children exposed to or with confirmed or suspected COVID-19 were and will be included. Trials that compare interventions head-to-head or against no intervention or placebo is the focus. We have focused on comparative effectiveness studies that provide evidence on patient-important outcomes (mortality, invasive mechanical ventilation, symptom resolution or improvement, infection (prophylaxis studies) and severe adverse events).³ No electronic database search restrictions were imposed.

For any meta-analytical pooling, if and when data allow, we pool all studies and present the combined analysis with relative and absolute effect sizes. To assess interventions' absolute effects, we applied relative effects to baseline risks (risks with no intervention). We extracted mortality and invasive mechanical ventilation baseline risks from the ISARIC cohort.^{5,6} For baseline infection risk in exposed to COVID-19 we used estimates from a SR on physical distancing and mask utilization, and for adverse events and symptom resolution/improvement we used the mean risk in the control groups from included RCTs until December 18, 2020. For mortality, there were some drug instances whereby we provide systematic-review (meta-analysis) evidence indirectly related to patients with COVID-19 e.g. corticosteroids in patients with ARDS.

A risk of bias assessment was applied to RCTs focusing on randomization, allocation concealment, blinding, attrition, or other biases relevant to the estimates of effect.⁸ For non-RCTs, potential residual confounding was assumed in all cases and certainty of the evidence was downgraded twice for risk of bias. The GRADE approach was used to assess the certainty on the body of evidence for every comparison on an outcome basis (Table 5).9

We used MAGIC authoring and publication platform (https://app.magicapp.org/) to generate the tables summarizing our findings, which are included in Appendix 1.

Results

Studies identified and included

A total of 223 studies were selected for inclusion, 196 RCT and 27 non-RCT.

Risk of bias

Overall, our risk of bias assessment for the limited reported RCTs resulted in high risk of bias due to suboptimal randomization, allocation concealment, and blinding (as well as other methodological and reporting concerns). Most RCTs were also very small in size and had small event numbers. The methods were very poor overall, and the reporting was sub-optimal. For the observational studies, we had concerns with the representativeness of study groups (selection bias) and imbalance of the known and unknown prognostic factors (confounding). Many studies are also at risk of being confounded by indication. Most are not prospective in nature and the outcome measures are mainly heterogeneous with wide variation in reporting across the included studies. In general, follow-up was short and as mentioned, confounded potentially by the severity of disease, comorbidities, and previous or concomitant COVID-19 treatment. The risk of bias assessment of each RCT is presented in table 4.

Table 4. Risk of bias of included RCTs

Study	Risk-of-bias arising from randomization process	Risk-of-bias due to deviations from the intended interventions	Risk-of-bias due to misssing outcome data	Risk-of-bias in measurement of the outcome	Risk-of-bias in selection of the reported result	Overall Risk-of-bias judge Mortality and Invasive	Symptoms, infection and
DECOMEDY D						mechanical ventilation	adverse events
RECOVERY - Dexamethasone RECOVERY - Hydroxychloroquine	Low	Some Concerns Some Concerns	Low	Low	Low	Low	Some Concerns Some Concerns
BCN PEP CoV-2	Low	Some Concerns	Some Concerns	Some Concerns		NA NA	Some Concerns
ACTT-1	Low	Low	Low	Some Concerns		Low	Low
COVID-19 PEP	Low	Low	High	Low		NA .	High
Cavalcanti et al	Low	Some Concerns	Low	Some Concerns	Low	Low	High
Kamran SM et al	High	Some Concerns	Low	High	Low	NA	High
COVID-19 PET	Low	Low	Low	Low	Low	Low	Low
SIMPLE	Low	Some Concerns	Low	Some Concerns	Low	Low	High
BCN PEP CoV-2	High	Some Concerns	Low	High	Low	NA	High
Chen C et al	High	Some Concerns	Low	Some Concerns	Low	High	High
CAP-China remdesivir 2 LOTUS China	Low	Low	Low	Low	Low	Low	Low
Tang et al	Low	Some Concerns	Low	Some Concerns Some Concerns	Low	Low	High
Hung IF et al	Low	Some Concerns Some Concerns	Low	Some Concerns	Low	Low	High High
GRECCO-19	Low	Some Concerns	Low	Some Concerns	Low	Low	High
Li L et al	High	Some Concerns	Low	Some Concerns	Low	High	High
RASTAVI	Low	Some Concerns	Low	High	Low	NA	High
Chen, Zeng et al	High	Some Concerns	Low	Some Concerns	Low	High	High
Zheng et al	High	Some Concerns	Low	Some Concerns	Low	High	High
ELACOI	Low	Some Concerns	Low	Some Concerns	Low	Low	High
CONCOVID	Low	Some Concerns	Low	Some Concerns	Low	Low	High
GLUCOCOVID	High	Some Concerns	Low	Low	Low	High	High
CloroCOVID19	Low	Low	Low	Some Concerns	Low	Low	Low
Davoudi-Monfared et al	High	Some Concerns	Low	Low	Low	High	High
Chen et al	High	Some Concerns	Low	Low	Low	High	High
Davoodi L et al Ivashchenko AA et al	High	Some Concerns Some Concerns	Low	Low	Low	High	High
Ivashchenko AA et al Rasheed AM et al	High High	Some Concerns Some Concerns	Low	Low	Low	High High	High High
Rasneed Am et al Chen et al	High	Some Concerns	Low	Low	Low	High	High
Cao Y et al	Low	Some Concerns	Low	Low		Low	Low
Chen PC et al	High	Some Concerns	Low	Low	Low	High	High
HC-nCoV	High	Some Concerns	Low	Low	Low	High	High
Lou Y et al	High	Some Concerns	Low	Low	Low	High	High
Vlaar APJ et al	High	Some Concerns	Low	Some Concerns	Low	High	High
DC-COVID-19	High	Some Concerns	Low	Some Concerns	Low	High	High
Guvenmez O et al	High	Some Concerns	Low	Some Concerns	Low	High	High
Huang et al	High	Some Concerns	Low	Some Concerns	Low	High	High
Yuan et al	High	Some Concerns	Low	Some Concerns	Low	High	High
Ren Z et al	High	Some Concerns	Low	Some Concerns	Low	High	High
Mehboob R et al	High	Some Concerns	Low	Some Concerns	Low	High	High
Zhong et al	Low	Some Concerns	Low	Low	Low	Low	High
Sakoulas et al Hu K, Wang M et al	High High	Some Concerns Some Concerns	Low	Some Concerns Some Concerns	Low	High High	High High
ESPERANZA	High	Some Concerns	Low	Some Concerns	Low	High	High
Lopes et al	High	Low	Low	Low	Low	High	High
Duarte M et al	High	Some Concerns	Low	Some Concerns	Some Concerns	High	High
Metcovid	Low	Low	Low	Low	Low	Low	Low
Mansour E et al	Low	Low	Low	Some Concerns	Low	Low	High
Zhang J et al	High	Some Concerns	Low	Some Concerns	Low	High	High
RECOVERY - Lopinavir-ritonavir	Low	Some Concerns	Low	Low	Low	Low	Some Concerns
Miller J et al	High	Some Concerns	Low	Some Concerns	Some Concerns	High	High
Abbaspour Kasgari H et al	High	Some Concerns	Low	Some Concerns	Low	High	High
Sadeghi A et al	High	Some Concerns	Low	Low	Low	High	High
Shu L et al	High	Some Concerns	Low	Some Concerns	Low	High	High
SIMPLE 2	Low	Some Concerns	Low	Some Concerns	Low	Some Concerns	High
Abd-Elsalam S et al Sekhavati E et al	High High	Some Concerns Some Concerns	Low	Some Concerns Some Concerns	Low	High High	High High
Seknavati E et al Zagazig University	High	Some Concerns	Low	Some Concerns	Low	High	High
Zagazig University Rahmani H et al	High	Some Concerns	Low	Some Concerns	Low	High	High
ConPlas-19	Low	Some Concerns	Low	Some Concerns	Low	Low	High
REMAP-CAP	Low	Some Concerns	Low	Some Concerns	Low	Low	High
CoDEX	Low	Some Concerns	Low	Some Concerns	Low	Low	High
COVIDIOL	High	Some Concerns	Low	Some Concerns	Low	High	High
CAPE COVID	Low	Low	Low	Low	Low	Low	Low
COVACTA	Low	Low	Low	Low	Low	Low	Low
COALITION II	Low	Some Concerns	Low	Some Concerns	Low	Low	High
LiTetal	High	Some Concerns	Low	Some Concerns	Low	High	High
Wang D et al	High	Some Concerns	Low	Some Concerns	Low	High	High
Mohiuddin ATMM et al	High	Some Concerns	Low	Some Concerns	Low	High	High
PLACID	Low	Some Concerns	Low	Some Concerns	Low	Low Some Concerns	High Some Concerns
Gharebaghi N et al TX-COVID19	High	Some Concerns		Some Concerns			
Cheng LL et al	High High	Some Concerns	Low	Some Concerns	Low	High High	High High
Crieng LL et al Farahani R et al	High	Some Concerns	Low	Some Concerns	Low	High	High
Kimura KS et al	High	Some Concerns	Low	Some Concerns	Low	High	High
ATENEA-Co-300	High	Some Concerns	Low	Some Concerns	Low	High	High
Wu X et al	Low	Low	Low	Low	Low	Low	Low
Balcells ME et al (Pontificia Universidad Catolica de Chile)	Low	Some Concerns	Low	Some Concerns	Low	Low	High
Edalatifard M et al (Tehran University of Medical Sciences)	High	Some Concerns	Low	Some Concerns	Low	High	High
COVID-19 PREP	Low	Low	Low	Low	Low	Low	Low
Wang M, Hu K et al (Renmin Hospital of Wuhan University)	High	Some Concerns	Low	Some Concerns		High	High
Doi Y et al (Fujita Health University Hospital)	High	Some Concerns	Low	Some Concerns		High	High
Podder CS et al	High	Some Concerns	Low	Some Concerns	Low	High	High
HESACOVID	Low	Some Concerns	Low	Some Concerns		Low	High
	Link	Some Concerns	Low	Some Concerns	Low	High	High
	High						
COVID-19 PREP	Low	Low	Low	Low	Low	Low	Low
Edalatifard M et al (Tehran University of Medical Sciences) COVID-19 PREP Wang M, Hu K et al (Renmin Hospital of Wuhan University) Doi Y et al (Fujita Health University Hospital)			Low Low Low	Low Some Concerns Some Concerns	Low Low Low	Low High High	Low High High

Podder CS et al	High	Some Concerns	Low	Some Concerns	Low	High	High
HESACOVID							
	Low	Some Concerns	Low	Some Concerns	Low	Low	High
TEACH	High	Low	Low	Some Concerns	Low	High	High
Nojomi et al (Iran University of Medical Sciences)	Low	Some Concerns	Low	Some Concerns	Low	Low	High
PrEP_COVID	Low	Low	Low	Low	Low	Low	Low
de Alencar JCG et al (Universidade de São Paulo)	Low	Low	Low	Low	Low	Low	Low
Fu W et al (Shanghai Public Health Clinical Center)	High	Some Concerns	Low	Some Concerns	Low	High	High
		Some Concerns		Some Concerns	Low	-	High
Salehzadeh F (Ardabil University of Medical Sciences)	High		Low			High	
Dabbous H et al (Ain Shams University)	High	Some Concerns	Low	Some Concerns	Low	High	High
PATCH	Low	Low	Low	Low	Low	Low	Low
Zhao H et al	High	Some Concerns	Low	Some Concerns	Low	High	High
PLASM-AR	Low	Low	Low	Low	Low	Low	Low
COVID-19-MCS	Low	Low	Low	Some Concerns	High	Low	High
Ansarin K (Tabriz University of Medical Sciences)	High	Some Concerns	Low	Some Concerns	Low	High	High
WHO SOLIDARITY - HCQ	Low	Some Concerns	Low	Low	Low	Low	Some Concerns
WHO SOLIDARITY - LPV/r		Some Concerns	Low		Low	Low	Some Concerns
	Low			Low			
WHO SOLIDARITY - remdesivir	Low	Some Concerns	Low	Low	Low	Low	Some Concerns
WHO SOLIDARITY - IFN	Low	Some Concerns	Low	Low	Low	Low	Some Concerns
WHO SOLIDARITY - IFN	Low	Some Concerns	Low	Low	Low	Low	Some Concerns
Yethindra V et al	High	Some Concerns	Low	Some Concerns	Low	High	High
Shi L et al	Low	Low	Low	Low	Low	Low	Low
RCT-TCZ-COVID-19	Low	Some Concerns	Low	Some Concerns	Low	Low	High
BACC Bay Tocilizumab Trial	Low	Low	Low	Low	Low	Low	Low
SARITA-2	Low	Some Concerns	Some Concerns	Some Concerns	Low	Low	High
Ghaderkhani S et al (Tehran University of Medical Sciences)	High	Some Concerns	Low	Some Concerns	Low	High	High
COVID-19 PEP (University of Washington)	Low	Low	Low	Low	Low	NA	Low
Hashim HA et a (Alkarkh Health Directorate-Baghdad)	High	Some Concerns	Low	Some Concerns	Low	High	High
ILBS-COVID-02	Low	Some Concerns	Low	Some Concerns	Low	Low	High
PROBIOZOVID	High	Some Concerns	Low	Some Concerns	Low	High	High
Padmanabhan U et al (Medical Education and Drugs Departmer		Low	Low	Low	Low	High	High
AlQahtani M et al	-	Some Concerns	1	Some Concerns			
	High		Low		Low	High	High
Khamis F et al	High	Some Concerns	Low	Some Concerns	Low	High	High
BLAZE-1	High	Low	Low	Low	Low	High	High
PETAL	Low	Low	Low	Low	Low	Low	Low
Lanzoni G et al	High	Low	Low	Low	Low	High	High
Ruzhentsova T et al (R-Pharm)	Low	Some Concerns	Low	Some Concerns	Low	Low	High
Lenze E et al	Low	Low	Low	Low	Low	Low	Low
Monk P et al	Low	Low	Low	Low	Low	Low	Low
		I					
SHADE trial	High	Some Concerns	Low	Some Concerns	Low	High	High
Yakoot M et al (Pharco Corporate)	High	Some Concerns	Low	Some Concerns	Low	High	High
Ghandehari S et al	High	Some Concerns	Low	Some Concerns	Low	High	High
HAHPS	Low	High	Low	Some Concerns	Low	High	High
Elgazzar A et al	High	Some Concerns	Low	Some Concerns	Low	High	High
Elgazzar A et al	High	Some Concerns	Low	Some Concerns	Low	High	High
Elgazzar A et al	High	Some Concerns	Low	Some Concerns	Low	High	High
Tabarsi P et al				Some Concerns			
	High	Some Concerns	Low		Low	High	High
FAV052020 (Promomed, LLC)	High	Some Concerns	Low	Some Concerns	Low	High	High
Murai IH et al (University of Sao Paulo)	Low	Low	Low	Low	Low	Low	Low
Udwadia ZF et al	Low	Some Concerns	Low	Some Concerns	Low	Low	High
CORIMUNO-TOCI 1	Low	Some Concerns	Low	Some Concerns	Low	Low	High
EMPACTA	Low	Low	Low	Low	Low	Low	Low
			Low	Low	Low	Low	Low
IHYCOVID							
HYCOVID	Low	Low					
Krolewiecki A et al	Low	Some Concerns	Low	Some Concerns	Low	Low	High
Krolewiecki A et al ILIAD	Low Low	Some Concerns Low	Low Low	Some Concerns Low	Low Low	Low Low	High Low
Krolewiecki A et al	Low	Some Concerns	Low	Some Concerns	Low	Low	High
Krolewiecki A et al ILIAD	Low Low	Some Concerns Low	Low Low	Some Concerns Low	Low Low	Low Low	High Low
Krolewiecki A et al ILIAD AB-DRUG-SARS-004	Low Low High	Some Concerns Low Low	Low Low Low	Some Concerns Low Low	Low Low Low	Low Low High	High Low High
Krolewiecki A et al ILIAD AB-DRUG-SARS-004 Q-PROTECT	Low Low High Low	Some Concerns Low Low Low	Low Low Low	Some Concerns Low Low	Low Low Low	Low High Low	High Low High Low
Krolewiecki A et al ILIAD AB-DRUG-SARS-004 Q-PROTECT Hassan M et al	Low Low High Low High Low	Some Concerns Low Low Low Low	Low Low Low Low Low	Some Concerns Low Low Low	Low Low Low Low	Low Low High Low High Low	High Low High Low High Low
Krolewiecki A et al ILIAD AB-DRUG-SARS-004 Q-PROTECT Hassan M et al FundacionINFANT-Plasma COVID-Lambda	Low Low High Low High Low Low	Some Concerns Low Low Low Low Low Some Concerns	Low Low Low Low Low Low Low	Some Concerns Low Low Low Low Low Low Some Concerns	Low Low Low Low Low Low	Low Low High Low High Low Low	High Low High Low High Low High
Krolewiecki A et al ILIAD AB-DRUG-SARS-004 Q-RROTECT Hassan M et al FundacionINFANT-Plasma COVID-Lambda Niaee MS et al	Low Low High Low High Low Low Low	Some Concerns Low Low Low Low Low Some Concerns Some Concerns	Low Low Low Low Low Low Low Low	Some Concerns Low Low Low Low Low Some Concerns Some Concerns	Low Low Low Low Low Low	Low Low High Low High Low Low Low	High Low High Low High Low High High
Krolewiecki A et al ILIAD AB-DRUG-SARS-004 Q-RROTECT Hassan M et al FundacioniNFANT-Plasma COVID-Lambda Niaee MS et al PICP 10	Low Low High Low Low Low Low Low High	Some Concerns Low Low Low Low Some Concerns Some Concerns Some Concerns	Low Low Low Low Low Low Low Low	Some Concerns Low Low Low Low Some Concerns Some Concerns Some Concerns	Low	Low Low High Low Low Low Low How High	High Low High Low High High High
Krolewiecki A et al ILIAD AB-DRUG-SARS-004 Q-PROTECT Hassan M et al FundacionINFANT-Plasma COVID-Lambda Niaee MS et al PICP10 Mukhtar K et al	Low Low High Low Low Low Low High High High	Some Concerns Low Low Low Low Some Concerns Some Concerns Some Concerns Some Concerns	Low	Some Concerns Low Low Low Low Some Concerns Some Concerns Some Concerns Some Concerns	Low	Low Low High Low Low Low Low Low High	High Low High Low High High High High
Krolewiecki A et al ILIAD AB-DRUG-SARS-004 Q-RROTECT Hassan M et al FundacioniNFANT-Plasma COVID-Lambda Niaee MS et al PICP10 Mukhtar K et al Ahmed S et al	Low Low High Low Low Low Low Low High High	Some Concerns Low Low Low Low Some Concerns Some Concerns Some Concerns Some Concerns Low	Low	Some Concerns Low Low Low Low Some Concerns Some Concerns Some Concerns Some Concerns Low	Low	Low Low High Low Low Low Low High High High	High Low High Low High High High High
Krolewiecki A et al ILIAD AB-DRUG-SARS-004 Q-RROTECT Hassan M et al FundacioniNFANT-Plasma COVID-Lambda Niaee MS et al PICP10 Mukhtar K et al IFOLI-CONTRACTOR AL IFOLI-CONTRACTOR AL IFOLI-CONTRACTOR AL IFOLI-CONTRACTOR AL ILICATOR AL	Low Low High Low Low Low Low High High High High	Some Concerns Low Low Low Low Some Concerns Some Concerns Some Concerns Some Concerns	Low	Some Concerns Low Low Low Low Some Concerns Some Concerns Some Concerns Some Concerns	Low	Low Low High Low Low Low High High High High High	High Low High Low High High High High High
Krolewiecki A et al ILIAD AB-DRUG-SARS-004 Q-RROTECT Hassan M et al FundacioniNFANT-Plasma COVID-Lambda Niaee MS et al PICP10 Mukhtar K et al Ahmed S et al	Low Low High Low Low Low Low Low High High	Some Concerns Low Low Low Low Some Concerns Some Concerns Some Concerns Low Some Concerns Some Concerns	Low	Some Concerns Low Low Low Low Some Concerns Some Concerns Some Concerns Some Concerns Low	Low	Low Low High Low Low Low Low High High High	High Low High Low High High High High
Krolewiecki A et al ILIAD AB-DRUG-SARS-004 Q-RROTECT Hassan M et al FundacioniNFANT-Plasma COVID-Lambda Niaee MS et al PICP10 Mukhtar K et al IFOLI-CONTRACTOR AL IFOLI-CONTRACTOR AL IFOLI-CONTRACTOR AL IFOLI-CONTRACTOR AL ILICATOR AL	Low Low High Low Low Low Low High High High High	Some Concerns Low Low Low Low Some Concerns Some Concerns Some Concerns Some Concerns Some Concerns Some Concerns	Low	Some Concerns Low Low Low Some Concerns	Low	Low Low High Low Low Low High High High High High	High Low High Low High High High High High
Krolewiecki A et al ILIAD AB-DRUG-SARS-004 Q-PROTECT Hassan M et al FundacionINFANT-Plasma COVID-Lambda Niaee MS et al PICP10 Mukhtar K et al Ahmed S et al ITOLI-C19-02-I-00 Abd-Elsalam S et al (Tanta University)	Low Low High Low Low Low Low High High High High High	Some Concerns Low Low Low Low Some Concerns Some Concerns Some Concerns Low Some Concerns Some Concerns	Low	Some Concerns Low Low Low Low Some Concerns Some Concerns Some Concerns Some Concerns Some Concerns Some Concerns	Low	Low Low High Low Low Low Low High High High High High High	High Low High Low High High High High High High High
Krolewiecki A et al ILIAD AB-DRUG-SARS-004 Q-RROTECT Hassan M et al FundacionINFANT-Plasma COVID-Lambda Niaee MS et al PICP19 Mukhtar K et al Ahmed S et al ITOLI-C19-02-H00 Abd-Elsalam S et al (Tanta University) Prolectin-M	Low High Low High Low Low Low High High High High High High High High	Some Concerns Low Low Low Low Low Some Concerns	Low	Some Concerns Low Low Low Low Some Concerns	Low	Low Low High Low Low Low Low High High High High High High High High	High Low High Low High High High High High High High High
Krolewiecki A et al ILIAD AB-DRUG-SARS-004 Q-PROTECT Hassan M et al FundacioniNFANT-Plasma COVID-Lambda Niaee MS et al PICP 10 Mukhtar K et al Ahmed S et al ITOIL-C119-02-1-00 Abd-Elsalam S et al (Tanta University) Prolectin-M Maldonado V et al	Low Low High Low Low Low Low High High High High High High	Some Concerns Low Low Low Low Some Concerns	Low	Some Concerns Low Low Low Some Concerns	Low	Low Low High Low Low Low Low High High High High High High High	High Low High Low High High High High High High High High
Krolewiecki A et al ILIAD AB-DRUG-SARS-004 Q-ROTECT Hassan M et al FundacioniNFANT-Plasma COVID-Lambda Niaee MS et al PICP19 Mukhthar K et al Ahmed S et al ITOLI-C19-02-I-00 Abd-Elsalam S et al (Tanta University) Prolectin-M Maidonado V et al GARGLES ERSul	Low Low High Low High Low High High High High High High High High	Some Concerns Low Low Low Low Some Concerns	Low	Some Concerns Low Low Low Low Some Concerns	Low	Low Low High Low Low Low High High High High High High High High	High Low High Low High High High High High High High High
Krolewiecki A et al ILIAD AB-DRUG-SARS-004 Q-PROTECT Hassan M et al FundacioniNFANT-Plasma COVID-Lambda Niaee MS et al PICP10 Mukhtar K et al Ahmed S et al ITOLI-C19-02-100 Abd-Elsalam S et al (Tanta University) Prolectin-M Maidonado V et al GARGLES ERSul SAINT	Low Low High Low High Low Low High High High High High High High High	Some Concerns Low Low Low Low Some Concerns	Low	Some Concerns Low Low Low Low Some Concerns Low Low Low Low Low Low	Low	Low Low High Low Low Low Low High High High High High High High High	High Low High Low High High High High High High High High
Krolewiecki A et al ILIAD AB-DRUG-SARS-004 Q-PROTECT Hassan M et al FundacioniNFANT-Plasma COVID-Lambda Niaee MS et al PICP10 Mukhtar K et al Ahmed S et al ITOLI-C19-02-L00 Abd-Elsalam S et al (Tanta University) Prolectin-M Maldonado V et al GARGLES ERSul SAINT ACTT-2	Low Low High Low Low Low Low High High High High High Ligh Ligh Ligh Ligh Ligh Ligh Ligh L	Some Concems Low Low Low Low Low Some Concems Some Concems Some Concems Some Concems Some Concems Some Concems Low Some Concems Some Concems Some Concems Low	Low	Some Concerns Low Low Low Low Low Some Concerns Low	Low	Low Low High Low Low Low Low High High High High High High High High	High Low High Low High Low High High High High High High High High
Krolewiecki A et al ILIAD AB-DRUG-SARS-004 Q-RROTECT HASSAN M et al FundacioniNFANT-Plasma COVID-Lambda Niase MS et al PICP19 Mukhthar K et al Ahmed S et al ITOLI-C19-02-H00 Abd-Elsalam S et al (Tanta University) Prolectir-M Maldonado V et al GARGLES ERSul SAINIT ACIT-2 RECOVERY	Low Low High Low High Low High High High High High High High High	Some Concerns Low Low Low Low Some Concerns Low	Low	Some Concerns Low Low Low Low Some Concerns Low	Low	Low Low High Low High Low Low High High High High High High High High	High Low High Low High Low High High High High High High High High
Krolewiecki A et al ILIAD AB-DRUG-SARS-004 Q-PROTECT Hassan M et al FundacioniNFANT-Plasma COVID-Lambda Niaee MS et al PICP10 Mukhtar K et al Ahmed S et al ITOLI-C119-02-H00 Abd-Elsalam S et al (Tanta University) Prolectin-M Maidonado V et al GARGLES ERSul SAINT ACTT-2 RECOVERY EIDD-2801-1001	Low Low High Low High Low Low High High High High High High High Low Low Low Low Low Low Low Low Low	Some Concerns Low Low Low Low Some Concerns Low	Low	Some Concerns Low Low Low Low Some Concerns Some Concerns Some Concerns Some Concerns Some Concerns Some Concerns Low	Low	Low Low High Low Low Low Low Low High High High High High High High High	High Low High Low High Low High High High High High High High High
Krolewiecki A et al ILIAD AB-DRUG-SARS-004 Q-PROTECT Hassan M et al FundacionINFANT-Plasma COVID-Lambda Niaee MS et al PICP19 Mukhtar K et al Ahmed S et al ITOLI-C19-02-H00 Abd-Elsalam S et al (Tanta University) Prolectin-M Maldonado V et al GARGLES ERSul SAINT ACTT-2 RECOVERY EIDD-2801-1001 Weinreich	Low Low High Low High Low High High High High High High High High	Some Concerns Low Low Low Low Low Some Concerns Some Concerns Some Concerns Some Concerns Some Concerns Some Concerns Low Some Concerns Some Concerns Low	Low	Some Concerns Low Low Low Low Low Some Concerns Some Concerns Some Concerns Some Concerns Some Concerns Low Some Concerns Low	Low	Low Low High Low High Low Low High High High High High High High High	High Low High Low High Low High High High High High High High High
Krolewiecki A et al ILIAD AB-DRUG-SARS-004 Q-PROTECT Hassan M et al FundacioniNFANT-Plasma COVID-Lambda Niaee MS et al PICP10 Mukhtar K et al Ahmed S et al ITOLI-C119-02-H00 Abd-Elsalam S et al (Tanta University) Prolectin-M Maidonado V et al GARGLES ERSul SAINT ACTT-2 RECOVERY EIDD-2801-1001	Low Low High Low High Low Low High High High High High High High Low Low Low Low Low Low Low Low Low	Some Concerns Low Low Low Low Some Concerns Low	Low	Some Concerns Low Low Low Low Some Concerns Some Concerns Some Concerns Some Concerns Some Concerns Some Concerns Low	Low	Low Low High Low Low Low Low Low High High High High High High High High	High Low High Low High Low High High High High High High High High
Krolewiecki A et al ILIAD AB-DRUG-SARS-004 Q-PROTECT Hassan M et al FundacionINFANT-Plasma COVID-Lambda Niaee MS et al PICP19 Mukhtar K et al Ahmed S et al ITOLI-C19-02-H00 Abd-Elsalam S et al (Tanta University) Prolectin-M Maldonado V et al GARGLES ERSul SAINT ACTT-2 RECOVERY EIDD-2801-1001 Weinreich	Low High Low High Low Low Low High High High High High Logh Low	Some Concerns Low Low Low Low Low Some Concerns Some Concerns Some Concerns Some Concerns Some Concerns Some Concerns Low Some Concerns Some Concerns Low	Low	Some Concerns Low Low Low Low Low Some Concerns Some Concerns Some Concerns Some Concerns Some Concerns Low Some Concerns Low	LOW	Low Low High Low Low Low Low High High High High High High High High	High Low High Low High Low High High High High High High High High
Krolewiecki A et al ILIAD AB-DRUG-SARS-004 Q-RROTECT Hassan M et al FundacioniNFANT-Plasma COVID-Lambda Niaee MS et al PICP19 Mukhtar K et al Ahmed S et al ITOLI-C19-02-H00 Abd-Elsalam S et al (Tanta University) Prolectin-M Maldonado V et al GARGLES ERSul SAINT ACTT-2 RECOVERY EIDD-2801-1001 Weinreich Roozbeh F et al	Low Low High Low Low Low Low High High High High High Low	Some Concerns Low Low Low Low Some Concerns Some Concerns Some Concerns Some Concerns Some Concerns Some Concerns Low	Low	Some Concerns Low Low Low Low Some Concerns Low	LOW	Low Low High Low Low Low Low High High High High High High High Some Concerns Low Some Concerns Low	High Low High Low High Low High High High High High High High High
Krolewiecki A et al ILIAD AB-DRUG-SARS-004 Q-ROTECT Hassan M et al FundacioniNFANT-Plasma COVID-Lambda Niaee MS et al PICP19 Mukhtar K et al Ahmed S et al ITOLI-019-02-1-00 Abd-Elsalam S et al (Tanta University) Prolectin-M Maldonado V et al GARGLES ERSul SAINT ACTT-2 RECOVERY EIDD-2801-1001 Weinzeich Roczebeh F et al ACTIV-3/TICO Chachar AZ et al	Low Low High Low High Low High High High High High Low	Some Concerns Low Low Low Low Some Concerns Some Concerns Some Concerns Some Concerns Some Concerns Some Concerns Low Some Concerns Some Concerns Some Concerns Low Low Low Low Some Concerns Low Low Some Concerns	Low	Some Concerns Low	Low	Low Low High Low High Low Low High High High High High High High High	High Low High Low High Low High High High High High High High High
Krolewiecki A et al ILIAD AB-DRUG-SARS-004 Q-ROTECT Hassan M et al FundacioniNFANT-Plasma COVID-Lambda Niaee MS et al PICP19 Mukhtar K et al Ahmed S et al ITOLI-C19-02-H00 Abd-Elsalam S et al (Tanta University) Prolectin-M Maldonado V et al GARGLES ERSul SAINT ACTT-2 RECOVERY EIDD-2801-1001 Weinreich Roozbeh F et al ACTIV-3/TICO Chachar AZ et al Balykova LA et al	Low Low High Low Low High High High High High High Low	Some Concerns Low Low Low Some Concerns Some Concerns Some Concerns Some Concerns Some Concerns Some Concerns Low	Low	Some Concerns Low Low Low Low Some Concerns Some Concerns Some Concerns Some Concerns Some Concerns Some Concerns Low	LOW	Low Low High Low Low Low Low High High High High High High High Ligh Ligh Ligh Ligh Ligh Ligh Ligh L	High Low High Low High Low High High High High High High High High
Krolewiecki A et al ILIAD AB-DRUG-SARS-004 Q-ROTECT Hassan M et al FundacioniNFANT-Plasma COVID-Lambda Niaee MS et al PICP10 Mukhtar K et al Ahmed S et al ITOL-01-02-1-00 Abd-Elsalam S et al (Tanta University) Prolectin-M Maldonado V et al GARGLES ERSul SAINT ACTT-2 RECOVERY EIDD-2801-1001 Weinreich ROCZEEH F et al ACTIV-3TICO Chachar AZ et al Balykova LA et al Balykova LA et al	Low High Low High Low Low Low High High High High High Low	Some Concerns Low Low Low Low Low Some Concerns Some Concerns Some Concerns Some Concerns Some Concerns Some Concerns Low Some Concerns Some Concerns Some Concerns Low	Low	Some Concerns Low Low Low Low Low Some Concerns Low	LOW	Low Low High Low Low Low Low High High High High High High Logh Low	High Low High Low High Low High High High High High High High High
Krolewiecki A et al ILIAD AB-DRUG-SARS-004 Q-ROTECT Hassan M et al FundacioniNFANT-Plasma COVID-Lambda Niase MS et al PICP19 Mukhthar K et al Ahmed S et al ITOLI-C19-02-I-00 Abd-Elsalam S et al (Tanta University) Prolectin-M Maldonado V et al GARGLES ERSul SAINT ACTT-2 RECOVERY EIDD-2801-1001 Weinreich Roozbeh F et al ACTIV-3TICO Chachar AZ et al Balykova LA et al Balykova LA et al Balykova LA et al Babalola et al REMAP-CAP- toolizumab	Low Low High Low High High High High High High High High	Some Concerns Low Low Low Low Some Concerns Low Some Concerns Some Concerns Low Low Some Concerns Some Concerns	Low	Some Concerns Low Low Low Low Some Concerns Low	LOW	Low Low High Low High Low High High High High High High High High	High Low High Low High Low High High High High High High High High
Kolewiecki A et al ILIAD AB-DRUG-SARS-004 Q-PROTECT Hassan M et al FundacionINFANT-Plasma COVID-Lambda Niaee MS et al PICP10 Mukhar K et al Ahmed S et al ITOL-10-02-1-00 Abd-Elsalam S et al (Tanta University) Prolectin-M Madionado V et al GARGLES ERSul SAINT ACTT-2 RECOVERY EIDD-2801-1001 Weinreich Roozbeh F et al ACTIV-3TICO Chachar AZ et al Babalota et al Babalota et al BREMAP-CAP - tocilizumab Abdelmakssoud AA et al	Low High Low High Low Low High High High High High High High High	Some Concems Low Low Low Low Low Some Concems Low	Low	Some Concerns Low	LOW	Low Low High Low Low Low Low High High High High High High Low Some Concerns Low	High Low High Low High Low High High High High High High High High
Krolewiecki A et al ILIAD AB-DRUG-SARS-004 Q-PROTECT Hassan M et al FundacionINFANT-Plasma COVID-Lambda Niaee MS et al PICP19 Mukhtar K et al Ahmed S et al ITOLI-C19-02-H00 Abd-Elsalam S et al (Tanta University) Prolectin-M Maldonado V et al GARGLES ERSul SAINT ACTT-2 RECOVERY EIDD-2801-1001 Weinreich Rocozbeh F et al ACTIV-3/TICO Chachar AZ et al Bajkjova LA et al	Low Low High Low High High High High High High High High	Some Concerns Low Low Low Low Some Concerns Low Some Concerns Some Concerns Low Low Some Concerns Some Concerns	Low	Some Concerns Low Low Low Low Some Concerns Low	LOW	Low Low High Low High Low High High High High High High High High	High Low High Low High Low High High High High High High High High
Kolewiecki A et al ILIAD AB-DRUG-SARS-004 Q-PROTECT Hassan M et al FundacionINFANT-Plasma COVID-Lambda Niaee MS et al PICP10 Mukhar K et al Ahmed S et al ITOL-10-02-1-00 Abd-Elsalam S et al (Tanta University) Prolectin-M Madionado V et al GARGLES ERSul SAINT ACTT-2 RECOVERY EIDD-2801-1001 Weinreich Roozbeh F et al ACTIV-3TICO Chachar AZ et al Babalota et al Babalota et al BREMAP-CAP - tocilizumab Abdelmakssoud AA et al	Low High Low High Low Low High High High High High High High High	Some Concems Low Low Low Low Low Some Concems Low	Low	Some Concerns Low	LOW	Low Low High Low Low Low Low High High High High High High Low Some Concerns Low	High Low High Low High Low High High High High High High High High
Krolewiecki A et al ILIAD AB-DRUG-SARS-004 Q-PROTECT Hassan M et al FundacionINFANT-Plasma COVID-Lambda Niaee MS et al PICP19 Mukhtar K et al Ahmed S et al ITOLI-C19-02-H00 Abd-Elsalam S et al (Tanta University) Prolectin-M Maldonado V et al GARGLES ERSul SAINT ACTT-2 RECOVERY EIDD-2801-1001 Weinreich Rocozbeh F et al ACTIV-3/TICO Chachar AZ et al Bajkjova LA et al	Low High Low Low High High High High High High High High	Some Concerns Low Low Low Low Low Some Concerns Some Concerns Some Concerns Some Concerns Some Concerns Some Concerns Low Some Concerns Some Concerns Some Concerns Low Low Low Low Low Some Concerns Low Some Concerns Some Concerns Some Concerns Low Low Some Concerns	Low	Some Concerns Low Low Low Low Some Concerns Some Concerns Some Concerns Some Concerns Some Concerns Some Concerns Low	LOW	Low Low High Low Low Low Low High High High High High High Low	High Low High Low High Low High High High High High High High High
Krolewiecki A et al ILIAD AB-DRUG-SARS-004 Q-PROTECT Hassan M et al FundacionINFANT-Plasma COVID-Lambda Niaee MS et al PICP10 Mukhar K et al Ahmed S et al ITOL-10-02-1-00 Abd-Elsalam S et al (Tanta University) Prolectin-M Maldonado V et al GARGLES ERSul SAINT ACTT-2 RECOVERY EIDD-2801-1001 Weinreich Roozbeh F et al ACTIV-3TICO Chachar AZ et al Babalola et al REMAP-CAP - toolizurmab Abdelmaksoud AA et al REPLACE COVID Kirtl R et al Kumari P et al	Low High Low Low High Low Low High High High High High High High High	Some Concerns Low Low Low Low Some Concerns Low Some Concerns Some Concerns Some Concerns Low Low Some Concerns Some Concerns Some Concerns Some Concerns	Low	Some Concerns Low Low Low Low Some Concerns Low Low Low Low Low Low Low Low Low Some Concerns Low Low Low Low Low Low Some Concerns Some Concerns Some Concerns Some Concerns Some Concerns Some Concerns	LOW	Low Low High Low Low Low Low High High High High High High Low	High Low High Low High Low High High High High High High High High
Krolewiecki A et al ILIAD AB-DRUG-SARS-004 Q-PROTECT Hassan M et al FundacioniNFANT-Plasma COVID-Lambda Niaee MS et al PICP19 Mukhtar K et al Ahmed S et al ITOLI-C19-02-H00 Abd-Elsalam S et al (Tanta University) Prolectin-M Maldonado V et al GARGLES ERSul SAINT ACTT-2 RECOVERY EIDD-2801-1001 Weinreich ROCCESH F et al ACTIV-3/TICO Chachar AZ et al Balykova LA et al Balykova LA et al Balykova LA et al REMAP-CAP - toolizumab Abdelmaksoud AA et al REPLAGE COVID Kirl R et al Kumari P et al Kumari P et al	Low High Low High Low High High High High High High High High	Some Concerns Low Low Low Low Low Some Concerns Low Low Low Low Low Some Concerns Low Low Some Concerns	Low	Some Concerns Low Low Low Low Some Concerns Some Concerns Some Concerns Some Concerns Some Concerns Some Concerns Low	LOW	Low Low High Low High Low High High High High High High High High	High Low High Low High Low High High High High High High High High
Krolewiecki A et al ILIAD AB-DRUG-SARS-004 Q-ROTECT Hassan M et al FundacionINFANT-Plasma COVID-Lambda Niaee MS et al PICP10 Mukhtar K et al Ahmed S et al ITOL-10-02-1-00 Abd-Elsalam S et al (Tanta University) Prolectin-M Maldonado V et al GARGLES ERSul SAINT ACTT-2 RECOVERY EIDD-2801-1001 Weinreich Roozbeh F et al ACTIV-3/TICO Chachar AZ et al Babalola et al Babalola et al REMAP-CAP - toolizumab Abdelmaksoud AA et al REPLACE COVID Krif R et al Kumari P et al Kumari P et al Krif-AV00A-CoV/2020 IVERCAR-TUC	Low High Low High Low Low High High High High High High High High	Some Concems Low Low Low Low Low Low Some Concems Some Concems Some Concems Some Concems Some Concems Some Concems Low	Low	Some Concerns Low Low Low Low Some Concerns Low	LOW	Low Low High Low High Low High High High High High High High High	High Low High Low High Low High High High High High High High High
Krolewiecki A et al ILIAD AB-DRUG-SARS-004 Q-PROTECT Hassan M et al FundacioniNFANT-Plasma COVID-Lambda Niaee MS et al PICP10 Mukhtar K et al Ahmed S et al ITOLI-C19-02-1-00 Abd-Elsalam S et al (Tanta University) Prolectin-M Maldonado V et al GARGLES ERSul SAINT ACTT-2 RECOVERY EIDD-2801-1001 Weinreich Roozebei F et al ACTIV-3/TICO Chachar AZ et al Babalola et al REMAP-CAP - tocilizumab Abdelmaksoud AA et al REPLACE COVID Kirti R et al Kumari P et al FK/FAVIORA-CoV/2020 IVERCAR-TUC COVIEREON	Low High Low High Low Low High High High High High High High High	Some Concerns Low Low Low Low Low Some Concerns Some Concerns Some Concerns Some Concerns Some Concerns Some Concerns Low Some Concerns Some Concerns Some Concerns Some Concerns Some Concerns Low Low Low Low Low Low Some Concerns Some Concerns Low Low Some Concerns	Low	Some Concerns Low Low Low Low Low Some Concerns Some Concerns Some Concerns Some Concerns Some Concerns Some Concerns Low	LOW	Low Low High Low Low Low Low High High High High High High High High	High Low High Low High Low High High High High High High High High
Krolewiecki A et al ILIAD AB-DRUG-SARS-004 Q-ROTECT Hassan M et al FundacioniNFANT-Plasma COVID-Lambda Niase MS et al PICP19 Mukhtar K et al Ahmed S et al ITOLI-C19-02-I-00 Abd-disalam S et al (Tanta University) Prolectin-M Maidonado V et al GARGLES ERSul SAINT ACTT-2 RECOVERY EIDD-2801-1001 Weinreich Rocozeh F et al ACTIV-3-TICO Chachar AZ et al Balykova LA et al Balykova LA et al Balykova LA et al Balykova LA et al REMAP-CAP - tocilizumab Abdelmaksoud AA et al REPLACE COVID Kirt R et al Kumari P et al	Low Low High Low Low High High High High High High High High	Some Concerns Low Low Low Low Some Concerns Low Low Low Low Low Low Some Concerns Low Low Some Concerns Low Low Some Concerns Low Some Concerns	Low	Some Concerns Low Low Low Low Some Concerns Some Concerns Some Concerns Some Concerns Some Concerns Some Concerns Low	LOW	Low Low High Low High Low High High High High High High High High	High Low High Low High Low High High High High High High High High
Kolewiecki A et al ILIAD AB-DRUG-SARS-004 Q-PROTECT Hassan M et al FundacionINFANT-Plasma COVID-Lambda Niaee MS et al PICP10 Mukhtar K et al Ahmed S et al ITOL-10-02-1-00 Abd-Elsalam S et al (Tanta University) Prolectin-M Madionado V et al GARGLES ERSul SAINT ACTT-2 RECOVERY EIDD-2801-1001 Weinreich Roozbeh F et al ACTTV-3TICO Chachar AZ et al Babalola et al Babalola et al REMAP-CAP - tocilizumab Abdelmaksoud AA et al REPLACE COVID Kirt R et al Kumari P et al FKFAVOOA-COV/2020 IVERCAR-TUC COVIEFERON RECOVERY-Plasma Interferon in COVID (Alavi Darazam I et al)	Low High Low High Low Low High High High High High High High High	Some Concems Low Low Low Low Low Some Concems Low	Low	Some Concerns Low Low Low Low Low Low Low Low Some Concerns Low	LOW	Low Low High Low Low Low Low High High High High High High High High	High Low High Low High Low High High High High High High High High
Krolewiecki A et al ILIAD AB-DRUG-SARS-004 Q-PROTECT Hassan M et al FundacioniNFANT-Plasma COVID-Lambda Niaee MS et al PICP19 Mukhtar K et al Ahmed S et al ITOLI-C19-02-L00 Abd-Elsalam S et al (Tanta University) Prolectin-M Maldonado V et al GARGLES ERSul SAINT ACTT-2 RECOVERY EIDD-2801-1001 Weinreich Roozbeh F et al ACTIV-3/TICO Chachar AZ et al Bajkjova LA et al Bajkjova LA et al Bajkjova LA et al Bajkjova LA et al REMAP-CAP - toolizumab Abdelmaksoud AA et al REPLAGE COVID Krifi R et al Kumari P et al FK/FAV00A-CoV/2020 IVERCAR-TUC COVIFERON RECOVIERY	Low High Low Low High High High High High High High High	Some Concerns Low Low Low Low Low Some Concerns Low Low Low Low Low Low Low Low Low Some Concerns	Low	Some Concerns Low Low Low Low Some Concerns Low	LOW	Low Low High Low Low Low High High High High High High High High	High Low High Low High Low High High High High High High High High
Kolewiecki A et al ILIAD AB-DRUG-SARS-004 Q-PROTECT Hassan M et al FundacionINFANT-Plasma COVID-Lambda Niaee MS et al PICP10 Mukhtar K et al Ahmed S et al ITOL-10-02-1-00 Abd-Elsalam S et al (Tanta University) Prolectin-M Madionado V et al GARGLES ERSul SAINT ACTT-2 RECOVERY EIDD-2801-1001 Weinreich Roozbeh F et al ACTTV-3TICO Chachar AZ et al Babalola et al Babalola et al REMAP-CAP - tocilizumab Abdelmaksoud AA et al REPLACE COVID Kirt R et al Kumari P et al FKFAVOOA-COV/2020 IVERCAR-TUC COVIEFERON RECOVERY-Plasma Interferon in COVID (Alavi Darazam I et al)	Low High Low High Low Low High High High High High High High High	Some Concems Low Low Low Low Low Some Concems Low	Low	Some Concerns Low Low Low Low Low Low Low Low Some Concerns Low	LOW	Low Low High Low Low Low Low High High High High High High High High	High Low High Low High Low High High High High High High High High



Roostaei A et al	High	Low	Low	Low	Low	High	High
Bee-Covid	Low	Some Concerns	Low	Some Concerns	Low	Low	High
SEOT	High	Some Concerns	Low	Some Concerns	Low	High	High
Mohan	High	Some Concerns	Low	Some Concerns	Low	High	High
Rezai	Low	Low	Low	Low	Low	Low	Low
Spoorthi V et al	High	Some Concerns	Low	Some Concerns	Low	High	High
Raad	High	Low	Low	Low	Low	High	High
Asghar	High	Some Concerns	Low	Some Concerns	Low	High	High
Okumus	High	Some Concerns	Low	Some Concerns	Low	High	High
Veiga	Low	Some Concerns	Low	Low	Low	Low	Some Concerns
Gottlieb	Low	Low	Low	Low	Low	Low	Low
BRACE CORONA	Low	Some Concerns	Some Concerns	Low	Low	Some Concerns	Some Concerns
CORIMUNO-ANA-1	Low	Some Concerns	Low	Some Concerns	Low	Low	High
Thakar A et al	High	Some Concerns	Low	Some Concerns	Low	High	High
Onal H et al	High	High	Low	Some Concerns	Low	High	High
Tang X et al	Low	Some Concerns	Low	Low	Low	Low	Low
COLCORONA	Low	Some Concerns	Low	Low	Low	Low	Low
Lopardo	Low	Low	Low	Low	High	Low	High

Main findings

Corticosteroids

See Summary of findings Table 1, Appendix 1

We identified 12 RCTs including 8000 participants in which systemic steroids (dexamethasone, methylprednisolone or hydrocortisone) were compared against standard of care or other treatments. Ten of these trials provided information on relevant outcomes. The RECOVERY trial was the biggest with 2,104 patients assigned to dexamethasone and 4,321 to standard of care. All ten studies included patients with severe to critical disease, as shown by the fact that mortality in the control groups ranged from 14.2% to 61.4%. In the RECOVERY trial, a subgroup analysis which stratified patients by the amount of baseline respiratory support they received, showed significant differences favoring those with oxygen requirements. However, as mortality was high in the subgroup of patients that did not receive baseline oxygen treatment (14%), we decided to adopt a conservative approach and include the primary analysis considering all randomized patients. Our results showed:

- Steroids probably reduce mortality, RR 0.89 (95%CI 0.78 to 1.02); RD -1.8% (95%CI -3.5% to 0.3%); Moderate certainty $\oplus \oplus \oplus \bigcirc$ (Figure 1.)
- Steroids probably reduce invasive mechanical ventilation requirement, RR 0.84 (95%CI 0.67 to 1.04); RD -2.8% (95%CI -5.7% to 0.7%); Moderate certainty ⊕⊕⊕○
- Steroids may improve time-to-symptom resolution, RR 1.32 (95%CI 1 to 1.75); RD 19.4% (95%CI 0% to 45.4%); Low certainty ⊕⊕○○
- Steroids may not significantly increase the risk of severe adverse events, RR 0.89 (95%CI 0.68 to 1.17); RD -1.1% (95%CI -3.3% to 1.7%); Low certainty ⊕⊕⊖⊖





• Results were consistent with trials in which steroids were used to treat non COVID-19 patients with ARDS. No significant differences between subgroups of studies using different steroids were observed. (Figures 2. and 3.)

Figure 1: All-cause mortality in RCTs comparing corticosteroids with standard of care for treatment of patients with COVID-19

Study	TE	seTE	Risk Ratio	RR	95%-CI	Weight (fixed)	Weight (random)
RECOVERY - Dexamethasone	-0.11	0.0476	13	0.89	[0.81; 0.98]	65.4%	35.7%
GLUCOCOVID	0.22	0.4806	 •	1.24	[0.48; 3.19]	0.6%	1.9%
Metcovid	-0.03	0.1299	}	0.97	[0.75; 1.25]	8.8%	16.5%
DEXA-COVID19	0.54	0.8797		1.71	[0.31; 9.61]	0.2%	0.6%
REMAP-CAP	-0.17	0.1715		0.84	[0.60; 1.18]	5.0%	11.3%
Steroids-SARI	-0.04	0.2621	- 1	0.96	[0.57; 1.60]	2.2%	5.7%
COVID STEROID	1.03	0.7270	+	2.80	[0.67; 11.64]	0.3%	0.8%
CoDEX	-0.09	0.0968	*	0.92	[0.76; 1.11]	15.8%	22.8%
CAPE COVID	-0.64	0.3377	 	0.53	[0.27; 1.02]	1.3%	3.6%
Edalatifard M et al (Tehran University of Medical Sciences	-1.99	0.7199		0.14	[0.03; 0.56]	0.3%	0.9%
Tang X et al	-1.10	1.6187	-	0.33	[0.01; 7.96]	0.1%	0.2%
Fixed effect model			ò		[0.83; 0.97]		
Random effects model			•	0.89	[0.78; 1.02]		100.0%
Heterogeneity: $I^2 = 27\%$, $\tau^2 = 0.0103$, $p = 0.19$			1 111 1				
			0.1 0.5.1.2 10				

Figure 2. All-cause mortality in RCTs comparing corticosteroids with standard of care for treatment of patients with COVID-19 or ARDS without COVID-19

Study	TE seTE	Risk Ratio	RR 9	Weight 5%-CI (fixed)	
Population = COVID-19 pati RECOVERY - Dexamethasor GLUCOCOVID Metcovid DEXA-COVID19 REMAP-CAP Steroids-SARI COVID STEROID CODEX CAPE COVID Edalatifard Tang Fixed effect model Random effects model Heterogeneity: I² = 27%, τ² = 0.	ne -0.11 0.0476 0.22 0.4806 -0.03 0.1299 0.54 0.8797 -0.17 0.1715 -0.04 0.2621 1.03 0.7270 -0.09 0.0968 -0.64 0.3377 -1.99 0.7199 -1.10 1.6187		0.89 [0.81; 1.24 [0.48; 0.97 [0.75; 1.71 [0.31; 0.84 [0.60; 0.96 [0.57; 2.80 [0.67; 0.92 [0.76; 0.53 [0.27; 0.14 [0.03; 0.33 [0.01; 0.90 [0.83; 0.89 [0.78;	3.19] 0.6% 1.25] 7.7% 9.61] 0.2% 1.18] 4.4% 1.60] 1.9% 11.64] 0.2% 1.11] 13.8% 1.02] 1.1% 0.56] 0.3% 7.96] 0.0% 0.97] 87.4%	27.4% 1.3% 12.1% 0.4% 8.2% 4.1% 0.6% 17.0% 2.6% 0.1%
Population = ARDS patients Meduri 2007 Rezk 2013 Steinberg 2006 Liu 2012 Tangyuo 2016 Villar 2020 Zhao 2014 Fixed effect model Random effects model Heterogeneity: $I^2 = 0\%$, $\tau^2 = 0$, μ	-0.58 0.3147 -2.53 2.4204 -0.02 0.2330 -1.11 0.7132 -0.15 0.1831 -0.42 0.1906 -0.17 0.3368		0.56 [0.30; 0.08 [0.00; 1.02 [0.65; 0.33 [0.08; 0.86 [0.60; 0.66 [0.45; 0.84 [0.43; 0.77 [0.63; 0.77 [0.63;	9.19] 0.0% 1.61] 2.4% 1.34] 0.3% 1.23] 3.9% 0.96] 3.6% 1.63] 1.1% 0.94] 12.6%	2.9% 0.1% 5.0% 0.6% 7.4% 7.0% 2.6%
Fixed effect model Random effects model Heterogeneity: $I^2 = 21\%$, $\tau^2 = 0$. Residual heterogeneity: $I^2 = 18\%$		0.1 1 10 1	0.88 [0.82; 0.86 [0.77; 000	0.94] 100.0% 0.96]	100.0%

Figure 3. All-cause mortality by type of corticosteroids in RCTs using comparison with standard of care for treatment of patients with COVID-19 or ARDS without COVID-19

Study	TE seTE	Risk Ratio	RR		/eight Weight fixed) (random)
Drug = Dexamethasone RECOVERY - Dexamethason DEXA-COVID19 CoDEX Villar 2020 Fixed effect model Random effects model Heterogeneity: $I^2 = 3\%$, $\tau^2 = 0.0$	0.54 0.8797 -0.09 0.0968 -0.42 0.1906		0.89 [0.8 1.71 [0.3 0.92 [0.7 0.66 [0.4 0.88 [0.8 0.88 [0.8	31; 9.61] 76; 1.11] 35; 0.96] 2; 0.96]	57.2% 27.4% 0.2% 0.4% 13.8% 17.0% 3.6% 7.0% 74.8% 51.8%
Drug = Methylprednisone GLUCOCOVID Metcovid Steroids-SARI Meduri 2007 Rezk 2013 Steinberg 2006 Edalatifard Tang Fixed effect model Random effects model Heterogeneity: I ² = 40%, τ ² = 0.	0.22 0.4806 -0.03 0.1299 -0.04 0.2621 -0.58 0.3147 -2.53 2.4204 0.02 0.2330 -1.99 0.7199 -1.10 1.6187		1.24 [0.4 0.97 [0.7 0.96 [0.5 0.56 [0.3 0.08 [0.0 1.02 [0.6 0.14 [0.0 0.33 [0.0 0.90 [0.7 0.83 [0.6	75; 1.25] 67; 1.60] 60; 1.04] 90; 9.19] 65; 1.61] 93; 0.56] 91; 7.96] 95; 1.09]	0.6% 1.3% 7.7% 12.1% 1.9% 4.1% 1.3% 2.9% 0.0% 0.1% 2.4% 5.0% 0.3% 0.6% 0.0% 0.1% 14.2% 26.2%
Drug = Hydrocortisone REMAP-CAP COVID STEROID CAPE COVID Liu 2012 Tangyuo 2016 Fixed effect model Random effects model Heterogeneity: $I^2 = 36\%$, $\tau^2 = 0$.	-0.17 0.1715 1.03 0.7270 -0.64 0.3377 -1.11 0.7132 -0.15 0.1831	——————————————————————————————————————	0.84 [0.6 2.80 [0.6 0.53 [0.2 0.33 [0.0 0.86 [0.6 0.81 [0.6 0.79 [0.5	7; 11.64] 27; 1.02] 98; 1.34] 60; 1.23] 55; 1.01]	4.4% 8.2% 0.2% 0.6% 1.1% 2.6% 0.3% 0.6% 3.9% 7.4% 9.9% 19.4%
Drug = Budesonide Zhao 2014 Fixed effect model Random effects model Heterogeneity: not applicable	-0.17 0.3368		0.84 [0.4 0.84 [0.4 0.84 [0.4	3; 1.63]	1.1% 2.6% 1.1% 2.6%
Fixed effect model Random effects model Heterogeneity: $I^2 = 21\%$, $\tau^2 = 0$. Residual heterogeneity: $I^2 = 33^\circ$		0.1 1 10 1	0.88 [0.8 0.86 [0.7	2; 0.94] 10 7; 0.96]	00.0% 100.0%

Remdesivir

See Summary of findings Table 2, Appendix 1

We identified six RCTs including 15,057 patients in which remdesivir was compared against standard of care or other treatments. In addition, we identified one study that compared different remdesivir dosage schemes. The WHO SOLIDARITY trial was the biggest with 2,734 patients assigned to remdesivir and 2,708 to standard of care. Three studies included patients with severe disease as shown by the fact that mortality in the control groups ranged from 10.3% to 12.6%, and one study included non-severe patients with 2% mortality in the control arm. Our results showed:

- Remdesivir may slightly reduce mortality, RR 0.94 (95%CI 0.82 to 1.08); RD -1% (95%CI -2.9% to 1.3%); Low certainty ⊕⊕⊖⊖ (figure 4.)
- Remdesivir may reduce invasive mechanical ventilation requirement RR 0.65 (95%CI 0.39 to 1.11); RD -6% (95%CI -10.6% to 1.9%); Low certainty ⊕⊕⊖⊖ (Figure 5.)
- Remdesivir may improve time to symptom resolution, RR 1.17 (95%CI 1.03 to 1.33); RD 10.3% (95%CI 1.8% to 20%); Low certainty ⊕⊕⊖⊖ (Figure 6.)
- Remdesivir may not significantly increase the risk of severe adverse events, RR 0.8 (95%CI 0.48 to 1.33); RD -2% (95%CI -5.3% to 3.4%); Low certainty ⊕⊕⊖⊖

Figure 4. All-cause mortality with remdesivir use vs. standard of care in randomized control trials including COVID-19 patients

Study	TE	seTE		Ris	sk Ra	tio	RR	95%-CI	Weight (fixed)	Weight (random)
ACTT-1 CAP-China remdesivir 2 SIMPLE 2 WHO SOLIDARITY - remdesivi	-0.43	0.3556 0.6651			-		1.10 0.65	[0.49; 1.04] [0.55; 2.21] [0.18; 2.40] [0.84; 1.14]	12.8% 3.8% 1.1% 82.3%	12.8% 3.8% 1.1% 82.3%
Fixed effect model Random effects model Heterogeneity: $I^2 = 0\%$, $\tau^2 = 0$, $p =$	0.41	().2	0.5	1	2		[0.82; 1.08] [0.82; 1.08]	100.0%	 100.0%

Figure 5. Invasive mechanical ventilation requirements in RCTs comparing remdesivir with standard of care for treatment of patients with COVID-19

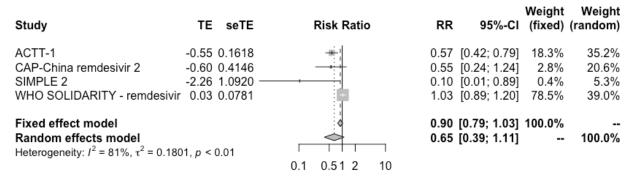
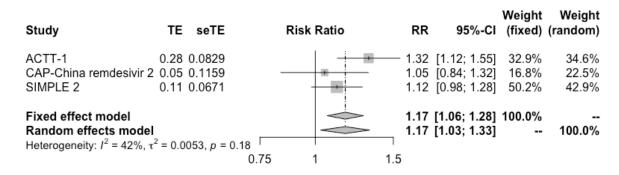


Figure 6. Symptom resolution or improvement in RCTs comparing remdesivir with standard of care for treatment of patients with COVID-19



Hydroxychloroquine and Chloroquine

See Summary of findings Table 3, Appendix 1

We identified 31 RCTs including 16,536 patients in which hydroxychloroquine or chloroquine were compared against standard of care or other treatments. The RECOVERY trial was the biggest with 1,561 patients assigned to dexamethasone and 3,155 to standard of care. In both the RECOVERY and SOLIDARITY trials, patients had severe disease as shown by the high mortality risk in control arms (24.9% and 9.2%, respectively). The remaining studies included patients with non-severe disease, as shown by the lower mortality risk in control arms, ranging from 0 to 5.2%. Additionally, we identified six studies in which hydroxychloroquine was used in healthy persons to prevent COVID-19 infection. Our results showed:

- Hydroxychloroquine or chloroquine probably increase mortality, RR 1.08 (95%CI 0.99 to 1.19); RD 1.3% (95%CI -0.2% to 3.2%); Moderate certainty ⊕⊕⊕○ (Figure 7.)
- Hydroxychloroquine or chloroquine probably does not reduce invasive mechanical ventilation requirement; RR 1.05 (95%CI 0.9 to 1.22); RD 0.9% (95%CI -1.7% to 3.8%); Moderate certainty ⊕⊕⊕○
- Hydroxychloroquine or chloroquine may not improve time to symptom resolution, RR
 1.05 (95%CI 0.94 to 1.18); RD 3% (95%CI -3.6% to 10.9%); Moderate certainty ⊕⊕⊕○
- Hydroxychloroquine or chloroquine may marginally reduce COVID-19 symptomatic infection in exposed individuals, RR 0.90 (95%CI 0.73 to 1.1); RD -1.7% (95%CI -4.7% to 1.7%); Low certainty ⊕⊕⊖⊖ (figure 8.)
- It is uncertain if hydroxychloroquine or chloroquine increase the risk of severe adverse events, RR 1.1 (95%CI 0.77 to 1.57); RD 1% (95%CI -2.3% to 5.8%); Low certainty
 ⊕⊕○○

Figure 7. All-cause mortality in RCTs comparing hydroxychloroquine or chloroquine with standard of care in patients with COVID-19

Study	TE se	Έ	Risk Ratio	RR	95%-CI	Weight (fixed)	Weight (random)
RECOVERY - Hydroxychloroquir	ne 0.07 0.05	18	-	1.08	[0.97; 1.19]	82.4%	82.4%
Cavalcanti et al	0.42 0.57	51		1.51	[0.49; 4.68]	0.7%	0.7%
COVID-19 PET	-0.00 1.41)9 —		1.00	[0.06; 15.81]	0.1%	0.1%
Abd-Elsalam S et al	0.18 0.58	33		1.20	[0.38; 3.80]	0.6%	0.6%
TEACH	0.06 0.52	75		1.06	[0.38; 2.99]	0.8%	0.8%
WHO SOLIDARITY - HCQ	0.17 0.13	91	 	1.18	[0.90; 1.56]	11.4%	11.4%
PETAL	-0.02 0.26	77		0.98	[0.58; 1.65]	3.1%	3.1%
HYCOVID	-0.61 0.49	13		0.54	[0.21; 1.42]	0.9%	0.9%
Fixed effect model			>	1.08	[0.99; 1.19]	100.0%	
Random effects model Heterogeneity: $I^2 = 0\%$, $\tau^2 = 0$, $\rho = 0$	1 89		- · · · · · · · · · · · · · · · · · · ·	1.08	[0.99; 1.19]		100.0%
116.610genoity. 7 = 070, 1 = 0, p = 0	7.00	0.1	0.5 1 2	10			



Figure 8. Symptomatic infection in RCTs comparing hydroxychloroquine or chloroquine with no prophylaxis among individuals exposed to COVID-19

Study	TE	seTE	Risk Ratio	RR	95%-CI	(fixed)	Weight (random)
BCN PEP CoV-2	-0.12	0.2537	+	0.89	[0.54; 1.46]	16.8%	17.1%
COVID-19 PEP	-0.19	0.1810	-	0.83	[0.58; 1.18]	33.0%	32.5%
COVID-19 PREP	-0.30	0.1996	=	0.74	[0.50; 1.10]	27.1%	27.1%
PrEP_COVID	-1.21	1.6284 -		0.30	[0.01; 7.25]	0.4%	0.4%
PATCH	0.65	0.8473		1.91	[0.36; 10.03]	1.5%	1.6%
COVID-19 PEP (University of Washington	0.27	0.2261	-	1.31	[0.84; 2.04]	21.2%	21.3%
Fixed effect model			\rightarrow	0.91	[0.74; 1.11]	100.0%	
Random effects model Heterogeneity: $I^2 = 3\%$, $\tau^2 = 0.0021$, $p = 0.40$			<u> </u>	0.91	[0.74; 1.12]		100.0%
,,,			0.1 0.51 2 10				

In addition, we identified a systematic review¹⁰ that included 12 unpublished studies providing information on mortality outcome. Overall pooled estimates did not differ when including unpublished information (OR 1.08, 95%CI 0.99 to 1.18).

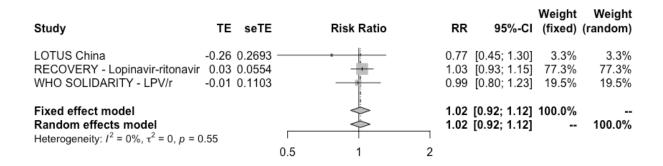
Lopinavir-Ritonavir

See Summary of findings Table 4, Appendix 1

We identified eight RCTs including 5,459 patients in which lopinavir-ritonavir was compared against standard of care or other treatments. The RECOVERY trial was the biggest with 1,616 patients assigned to dexamethasone and 3,424 to standard of care. Three studies provided information on mortality outcome, all of which included patients with severe disease, as shown by the mortality risk in control arms, which ranged from 10.6% to 25%. Our results showed:

- Lopinavir-Ritonavir probably does not reduce mortality, RR 1.02 (95%CI 0.92 to 1.22); RD 0.3% (95%CI -1.3% to 1.9%); Moderate certainty ⊕⊕⊕○ (Figure 9.)
- Lopinavir-Ritonavir does not reduce invasive mechanical ventilation requirement; RR 1.07 (95%CI 0.98 to 1.17); RD 1.2% (95%CI -0.3% to 2.9%); High certainty ⊕⊕⊕⊕
- Lopinavir-Ritonavir probably does not improve symptom resolution or improvement; RR 1.03 (95%CI 0.92 to 1.15); RD 1.8% (95%CI -4.8% to 9%); Moderate certainty ⊕⊕⊕○
- Lopinavir-ritonavir may not increase the risk of severe adverse events, RR 0.6 (95%CI 0.37 to 0.98); RD -4.1% (95%CI -6.5% to -0.2%); Low certainty ⊕⊕⊖⊖

Figure 9. All-cause mortality in RCTs comparing lopinavir—ritonavir with standard of care for treatment of patients with COVID-19



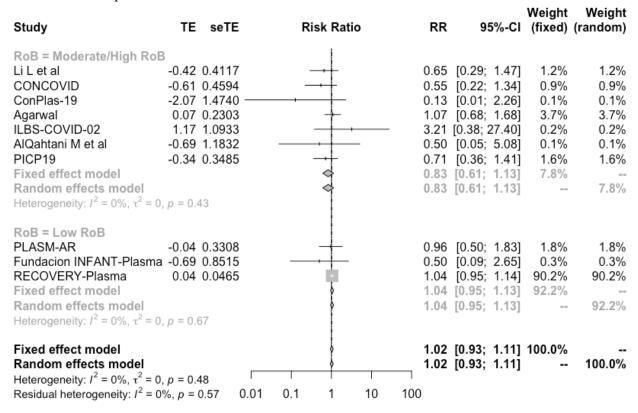
Convalescent plasma

See summary of findings table 5 in appendix 1

We identified ten RCT including 11782 patients in which convalescent plasma was compared against standard of care or other treatments. RECOVERY was the biggest study including 10460 patients. Most studies (9/10) included severely ill patients, as shown by the mortality rate in the control arms, ranging from 10% to 25.6%. The remaining study included patients with recent onset symptoms and reported a control-arm mortality rate of 5%. Convalescent plasma was administered in one or two infusions to symptomatic patients in all cases. Our results showed:

- Convalescent plasma probably does not reduce mortality, RR 1.02 (95%CI 0.93 to 1.11); RD 0.3% (95%CI -1.1% to 1.8%); Moderate certainty ⊕⊕⊕○ (figure 10.).
- It is uncertain if convalescent plasma reduces invasive mechanical ventilation requirements, RR 0.78 (95% CI 0.51 to 1.17); RD -3.8% (95% CI -8.5% to 2.9%); Very Low certainty ⊕○○○.
- It is uncertain if convalescent plasma affects symptom resolution or improvement, RR 1.03 (95% CI 0.89 to 1.2); RD 1.8% (95%CI -6.7% to 12.1%); Very low certainty
- It is uncertain if convalescent plasma increases severe adverse events, RR 1.26 (95% CI 0.83 to 1.9); RD 2.7% (95%CI -1.7% to 9.4%); Very low certainty ⊕○○○
- Specific adverse events related to convalescent plasma infusion are possibly rare: transfusion-related circulatory overload 0.18%; transfusion-related lung injury 0.10%; Severe allergic transfusion reaction 0.10%. However, we are uncertain if convalescent plasma increases severe adverse events as certainty of the evidence is very low.

Figure 10: All-cause mortality in RCTs comparing convalescent plasma with standard of care for treatment of patients with COVID-19



In addition, we identified one study in which 58 patients were randomized to early administration of convalescent plasma (at the time they were randomized) or late administration (only if clinical deterioration was observed). All patients in the early arm received the treatment, while just 43.3% of patients received it in the late arm. Results showed no mortality reduction (OR 4.22, 95%CI 0.33 to 53.57) nor reduction in the need for invasive mechanical ventilation requirement reduction (OR 2.98, 95%CI 0.41 to 21.57) with early infusion. However, the certainty of the evidence was very low ⊕○○○ because of imprecision.

Tocilizumab

See Summary of findings Table 6 in Appendix 1

We identified nine RCTs including 2324 patients in which tocilizumab was compared against standard of care or other interventions. Seven studies reported on mortality outcome and most

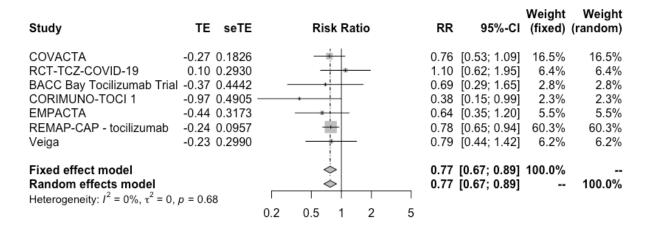
included patients with severe disease as shown by the mortality rates in the control arms, which ranged from 8 to 35.7%. Our results showed:

- Tocilizumab may not reduce mortality, RR 1.01 (95%CI 0.77 to 1.32); RD 0.2% (95%CI -3.7% to 5.1%); Low certainty ⊕⊕⊖⊖ (Figure 11.)
- Tocilizumab probably reduces invasive mechanical ventilation requirements, RR 0.77 (95%CI 0.67 to 0.89); RD -4% (95%CI -5.7% to -1.9%); Moderate certainty ⊕⊕⊕○ (Figure 12.)
- Tocilizumab may not improve time to symptom resolution, RR 1.04 (95%CI 0.96 to 1.12); RD 2.4% (95%CI -2.4% to 7.3%); Low certainty ⊕⊕⊖⊖
- Tocilizumab probably does not significantly increase severe adverse events, RR 0.89 (95%CI 0.75 to 1.07); RD -1.1% (95%CI -2.5% to 0.7%); Moderate certainty ⊕⊕⊕⊖

Figure 11: All-cause mortality in RCTs comparing tocilizumab with standard of care for treatment of patients with COVID-19

Study TE seTE	Risk Ratio	Weight Weight RR 95%-CI (fixed) (random)
COVACTA 0.01 0.2064 RCT-TCZ-COVID-19 0.79 1.2117 BACC Bay Tocilizumab Trial 0.41 0.6526 CORIMUNO-TOCI 1 -0.07 0.4869 EMPACTA 0.19 0.3428 REMAP-CAP - tocilizumab -0.24 0.1090		1.01 [0.68; 1.52] 19.0% 19.0% - 2.20 [0.20; 23.65] 0.6% 0.6% 1.51 [0.42; 5.42] 1.9% 1.9% 0.93 [0.36; 2.42] 3.4% 3.4% 1.22 [0.62; 2.38] 6.9% 6.9% 0.78 [0.63; 0.97] 68.2% 68.2%
Fixed effect model Random effects model Heterogeneity: $I^2 = 0\%$, $\tau^2 = 0$, $\rho = 0.58$	0.1 0.5 1 2 10	0.87 [0.73; 1.04] 100.0% 0.87 [0.73; 1.04] 100.0%

Figure 12: Mechanical ventilation requirement in RCTs comparing tocilizumab with standard of care for treatment of patients with COVID-19



Anticoagulants

See Summary of findings Table 7, Appendix 1

Thromboembolic complications in patients infected with COVID-19 are relatively frequent. As for hospitalized patients with severe medical conditions, current guidelines recommend thromboprophylaxis measures should be used for inpatients with COVID-19 infection. To date, no appropriately designed and powered studies comparing different prophylactic strategies have been published. Hence, optimal intervention, dose and timing remains to be determined. Results of non-RCTs suggest possible benefits with intermediate dosage anticoagulation in comparison to therapeutic or prophylactic dosage (Figure 13). However, the certainty of the evidence is very low $\oplus \bigcirc \bigcirc$, so these findings should be interpreted with extreme caution due to the risk of bias from possible baseline patient prognostic imbalances and other biases.

Figure 13: All-cause mortality in non-RCTs using anticoagulants in therapeutic doses, intermediate dose and prophylactic doses for treatment of patients with COVID-19

Study	TE	seTE	Risk Ratio	RR	95%-CI	Weight	Weight (random)
Study	12	3616	NISK Natio	IXIX	33 /0-01	(IIXeu)	(randoni)
Arm.1 = Therapeutic d	osage		1				
Motta	0.83	0.4054	-	2.30	[1.04; 5.09]	2.3%	8.6%
Stabile	-0.82	0.3382	→	0.44	[0.23; 0.86]	3.3%	9.0%
Jonmaker	-0.10	0.2898	- 	0.90	[0.51; 1.60]	4.5%	9.3%
Patel	1.78	0.2391		5.93	[3.71; 9.47]	6.6%	9.6%
Musoke	1.82	0.3741	· ·	6.16	[2.96; 12.82]	2.7%	8.8%
Ferguson	-0.31	0.4270		0.73	[0.32; 1.69]	2.1%	8.4%
Trinh	-1.29	0.3559	→	0.28	[0.14; 0.55]	3.0%	8.9%
Secco	-1.47	1.3484		0.23	[0.02; 3.23]	0.2%	3.1%
Nadkarni	-0.13	0.0754	#	0.88	[0.76; 1.02]	66.8%	10.3%
Fixed effect model			*	1.02	[0.90; 1.16]	91.6%	
Random effects model			♦	1.16	[0.59; 2.29]		76.0%
Heterogeneity: $I^2 = 93\%$, τ	$x^2 = 0.90$	005, p < 0.01					
Arm.1 = Intermediate d	losane						
Hsu		0.6706		0.26	[0.07; 0.97]	0.8%	6.6%
Paolisso		0.5035			[0.12; 0.83]		7.8%
Gonzalez-Porras		0.2502			[0.34; 0.90]		9.6%
Fixed effect model	0.00	0.2002			[0.30; 0.70]		0.070
Random effects model	I				[0.30; 0.70]	0.470	24.0%
Heterogeneity: $I^2 = 0\%$, τ^2		0.40		3.40	[0.00, 0.70]		24.070

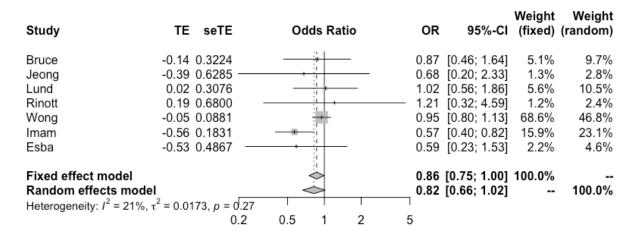
NSAIDs

See Summary of findings table 8, Appendix 1

We identified seven non-RCTs including at least 100 patients in which COVID-19 mortality risk was compared between groups of patients exposed to NSAIDs and those that were not. Populations included varied between studies. For example, Wong et al. included individuals exposed to COVID-19 (living in a region affected by the pandemic) while other studies included only patients with confirmed COVID-19 infection. Our results showed:

• No association between NSAID exposure and mortality, OR 0.82 (95%CI 0.66 to 1.02); Very low certainty ⊕○○○ (Figure 14.)

Figure 14: All-cause mortality in non-RCTs comparing exposure to NSAIDs with no exposure in individuals exposed to or infected with COVID-19



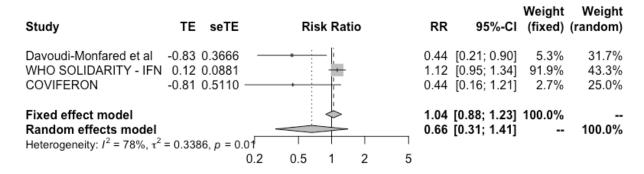
Interferon Beta-1a

See Summary of findings Table 9, Appendix 1

We identified five RCT including 4487 patients in which interferon beta-1a was compared against standard of care or other treatments and informed on mortality outcome. The WHO SOLIDARITY trial was the biggest, with 2,050 patients assigned to intervention and 2,050 to control. The studies included severe patients, as shown by the fact that mortality in the control arms ranged from 10.5% to 45%. Our results showed:

- Interferon beta-1a (subcutaneous) probably does not reduce mortality, RR 1.04 (95%CI 0.88 to 1.23); RD 0.6% (95%CI -1.9% to 3.7%); Moderate certainty ⊕⊕⊕○ (Figure 15.)
- Interferon beta-1a (subcutaneous) probably does not reduce invasive mechanical ventilation requirements, RR 0.98 (95%CI 0.83 to 1.16); RD -0.3% (95%CI -2.9% to 2.8%); Moderate certainty ⊕⊕⊕○
- It is uncertain if interferon beta-1a (subcutaneous) affects symptom resolution or improvement; HR 1.1 (95%CI 0.64 to 1.87); RD 6% (95%CI -21.8% to 52.7%); Very low certainty ⊕○○○
- Interferon beta-1a (inhaled) may increase symptom resolution or improvement, HR 2.19 (95%CI 1.03 to 4.69); RD 26.4% (95%CI 1.1% to 38.1%); Low certainty ⊕⊕⊖⊖

Figure 15: All-cause mortality with IFN beta-1a vs. standard of care in randomized studies including COVID-19 patients



Bamlanivimab (monoclonal antibody)

We identified three RCT including 1187 patients in which bamlanivimab was compared against standard of care. The studies included mild to moderate patients as 0 to 3% patients died. Our results showed:

- It is uncertain if bamlanivimab reduces mortality or mechanical ventilation requirements;
 Very low certainty ⊕○○○
- Bamlanivimab probably does not significantly improve time to symptom resolution, RR
 1.04 (95%CI 0.99 to 1.09); RD 2.4% (95%CI -0.6% to 5.4%); Moderate certainty ⊕⊕⊕○
 (Figure 16.)
- It is uncertain if bamlanivimab increases the risk of severe adverse events; Very low certainty ⊕○○○

Figure 16: Symptom resolution or improvement with bamanivimab vs. standard of care in randomized studies including COVID-19 patients

Study	TE	seTE	Risk R	atio RR	95%-CI	Weight (fixed)	Weight (random)
ACTIV-3/TICO Gottlieb		0.0766 0.0271	+	and the second s	[0.89; 1.20] [0.99; 1.10]	11.1% 88.9%	11.1% 88.9%
Fixed effect model Random effects mode Heterogeneity: $I^2 = 0\%$, τ^2		= 0.92	0.9 1		[0.99; 1.09] [0.99; 1.09]	100.0%	100.0%

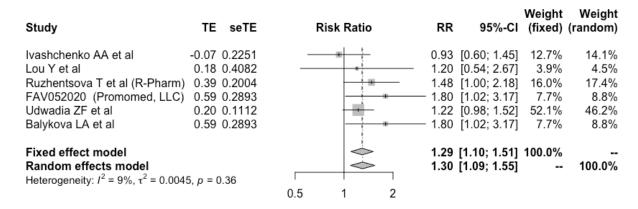
Favipravir

See Summary of findings Table 10, Appendix 1

We identified ten RCTs including 1254 patients in which favipravir was compared against standard of care or other treatments. Six studies including 759 patients reported on favipravir versus standard of care. All studies included patients with mild to moderate disease. Our results showed:

- It is uncertain if favipravir affects mortality or mechanical ventilation requirements; Very low certainty ⊕○○○
- Favipravir may increase symptom resolution or improvement, RR 1.3 (95%Cl 1.09 to 1.55); RD 18.2% (95%Cl 5.5% to 33.3%); Low certainty ⊕⊕○○ (Figure 17.)
- It is uncertain if favipravir increases the risk of severe adverse events; Very low certainty
 ⊕○○○

Figure 17. Symptom resolution at 7-15 days in randomized studies comparing favipravir with standard of care in patient with COVID-19



Ivermectin

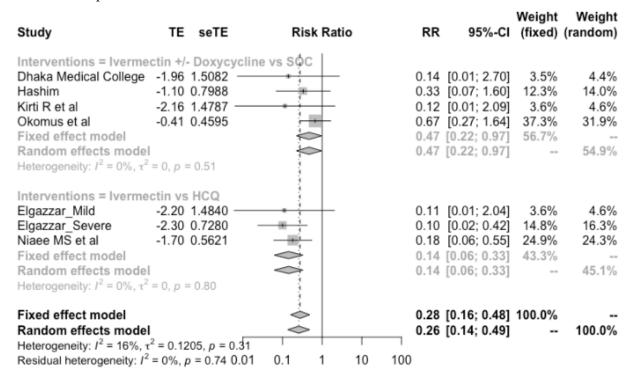
See Summary of findings Table 11, Appendix 1

We identified twenty-two RCT including 2944 patients in which ivermectin was compared against standard of care or other treatments. Studies included patients with mild to severe disease, as shown by the mortality rates in the control arms, which ranged from 0% to 18%. Most

studies have important methodological limitations including probable inappropriate randomization process and lack of allocation concealment. Our results showed:

- It is uncertain if ivermectin affects mortality, RR 0.26 (95%CI 0.14 to 0.49); RD -11.8% (95%CI -8.1% to -13.8%); Very low certainty ⊕○○○ (Figure 18)
- It is uncertain if ivermectin affects mechanical ventilation requirements, RR 0.20 (95%CI 0.02 to 1.72); RD 13.8% (95%CI -17% to 12.5%); Very low certainty ⊕○○○
- It is uncertain if ivermectin affects symptom resolution or improvement, RR 1.26 (95%CI 1.05 to 1.52); RD 15.7% (95%CI 3% to 31.5%); Very low certainty ⊕○○○
- It is uncertain if ivermectin affects symptomatic infection, RR 0.14 (95%CI 0.09 to 0.21); RD -15% (95%CI -13.7% to -15.8%); Very low certainty ⊕○○○
- It is uncertain if ivermectin affects severe adverse events, RR 3.02 (95%CI 0.34 to 26.5); RD 20.6% (95%CI -6.7% to 89.8%); Very low certainty ⊕○○○

Figure 18: Mortality in randomized studies comparing ivermectin with standard of care or other treatments in patients with COVID-19



Although pooled estimates suggest significant benefits with ivermectin, included studies methodological limitations, small overall number of events and the possibility of publication bias

results in very low certainty of the evidence. Further research is needed to confirm or discard those findings.

Baricitinib

We identified one RCT including 1033 patients in which baricitinib in combination with remdesivir was compared against remdesivir combined with placebo. The study included moderate to severe patients. Our results showed:

- Baricitinib may reduce mortality, RR 0.65 (95%CI 0.39 to 1.07); RD -2.5% (95%CI 5.4% to 0.4%); Low certainty ⊕⊕○○
- Baricitinib may reduce mechanical ventilation, RR 0.65 (95%CI 0.46 to 0.93); RD -5.2% (95%CI -9.5% to -0.94%); Low certainty ⊕⊕○○
- Baricitinib may improve time to symptom resolution, RR 1.24 (95%CI 1.07 to 1.44);
 Low certainty ⊕⊕○○
- Baricitinib may not increase severe adverse events, RR 0.65 (95%CI 0.46 to 0.93); RD 4.9% (95%CI -9.6% to -0.2%); Low certainty ⊕⊕○○

Azithromycin

See Summary of findings Table 12, Appendix 1

We identified three RCT including 8272 patients in which azithromicin was compared against standard of care without azithromicin. RECOVERY trial was the biggest study including 7762 patients with severe disease (mortality in the control arm 19%). Our results showed:

- Azythromicin probably does not reduce mortality, RR 1.01 (95%CI 0.92 to 1.1); RD 0.2% (95%CI -1.3% to 1.6%); Moderate certainty ⊕⊕⊕○ (Figure 19.)
- Azythromicin probably does not reduce mechanical ventilation requirements, RR 0.94 (95%CI 0.79 to 1.14); RD -1% (95%CI -3.6% to 2.4%); Moderate certainty ⊕⊕⊕⊖
- Azythromicin does not improve time to symptom resolution, RR 1.01 (95%CI 0.98 to 1.05); RD 0.6% (95%CI -1.2% to 3%); High certainty ⊕⊕⊕⊕
- It is uncertain if azythromicin increases severe adverse events, RR 1.23 (95%CI 0.51 to 2.96); RD 2.4% (95%CI -5% to 19.9%); Very low certainty ⊕○○○

Figure 19. Mortality in randomized studies comparing azythromicin with standard of care in patients with COVID-19

Study	TE seTE	Risk Ratio	Weight Weight RR 95%-Cl (fixed) (random)
Sekhavati E et al COALITION II RECOVERY	-1.12 1.6219 — 0.05 0.1211 -0.00 0.0494		0.33 [0.01; 7.86] 0.1% 0.1% 1.05 [0.83; 1.34] 14.2% 14.2% 1.00 [0.91; 1.10] 85.7% 85.7%
Fixed effect model Random effects mod Heterogeneity: $I^2 = 0\%$,		0.1 0.51 2 10	1.01 [0.92; 1.10] 100.0% 1.01 [0.92; 1.10] 100.0%

ACEI/ARB discontinuation

We identified two RCT including 811 patients in which patients with COVID-19 were randomized to discontinue or continue ACEI/ARB treatment. Our results showed:

- ACEI/ARB discontinuation may not reduce mortality, RR 1.01 (95%CI 0.58 to 1.93); RD 1% (95%CI -6.7% to 14.9%); Low certainty ⊕⊕○○ (Figure 20.)
- ACEI/ARB discontinuation may not reduce mechanical ventilation requirements, RR 0.94 (95%CI 0.63 to 1.39); RD -1.04% (95%CI -6.4% to 6.7%); Low certainty ⊕⊕○○ (Figure 20.)

Figure 20. Mortality in randomized studies comparing discontinuation vs continuation of ACEI/ARB in patients with COVID-19

Study	TE se	ΓE	Risk Ratio	•	RR	95%-CI	Weight (fixed)	Weight (random)
REPLACE COVID BRACE CORONA	0.12 0.40 -0.03 0.46		-			[0.51; 2.50] [0.39; 2.42]		56.8% 43.2%
Fixed effect model Random effects model Heterogeneity: $I^2 = 0\%$, τ	-	0.5	1	2		[0.58; 1.93] [0.58; 1.93]		 100.0%

Colchicine

See Summary of findings Table 13, Appendix 1

We identified four RCT including 4731 patients in which colchicine was compared against standard of care or other treatments. The COLCORONA trial was the biggest, with 2,235 patients assigned to intervention and 2,253 to control. Studies included patients with mild to severe disease, as shown by the mortality rates in the control arms, which ranged from 0% to 7%. Our results showed:

- Colchicine may reduce mortality, RR 0.48 (95%CI 0.18 to 1.28); RD -8.3% (95%CI 13.1% to 4.5%); Low certainty ⊕⊕⊖⊖ (Figure 21.)
- Colchicine probably reduces mechanical ventilation requirements, RR 0.48 (95%CI 0.24 to 0.96); RD -9% (95%CI -13.1% to -0.7%); Moderate certainty ⊕⊕⊕⊖
- Colchicine does not significantly increase severe adverse events, RR 0.78 (95%CI 0.61 to 1); RD -2.2% (95%CI -4% to %); High certainty ⊕⊕⊕⊕
- Colchicine may not significantly increase pulmonary embolism, RR 5.55 (95%CI 1.23 to 25); RD 0.4% (95%CI 0.02% to 2.2%); Low certainty ⊕○○○

Figure 21. Mortality in randomized studies comparing colchicine vs standard of care in patients with COVID-19

Study	TE seTE	Risk Ratio	RR	95%-CI	(fixed)	(random)
GRECCO-19 COLCORONA trial	-1.29 1.1008 - -0.58 0.5570	*		[0.03; 2.38] [0.19; 1.67]		20.4% 79.6%
Fixed effect model Random effects model Heterogeneity: $I^2 = 0\%$, τ		0.1 0.5 1 2 10		[0.18; 1.28] [0.18; 1.28]		 100.0%

Figure 22. Mechanical ventilation in randomized studies comparing colchicine vs standard of care in patients with COVID-19

Study	TE seTE	Risk Ratio	RR	95%-CI	Weight (fixed)	Weight (random)
GRECCO-19 COLCORONA trial	-1.51 1.0779 — -0.64 0.3710	*		[0.03; 1.82] [0.26; 1.09]		10.6% 89.4%
Fixed effect model Random effects mod Heterogeneity: $I^2 = 0\%$,		0.1 0.5 1 2 10		[0.24; 0.96] [0.24; 0.96]		 100.0%

Full description of included studies

Table 5, below, lists all the identified studies that were included in this systematic review by intervention. The treatments are arranged in alphabetical order. Study or author names, publication status, patient populations, interventions, sources of bias, outcomes, effect sizes and certainty are listed for each study.

Table 5. Description of included studies and interventions effects

	99mTc-MDP Uncertainty in potential benefits and harms. Further research is needed.						
Study; publication status	Patients and interventions analyzed	Comorbidities	Additional interventions	Risk of bias and study limitations	Interventions effects vs standard of care (standard of care) and GRADE certainty of the evidence		
RCT							
Yuan et al, ¹³ preprint; 2020	Patients with mild COVID-19 infection. 10 assigned to 99mTc-MDP 5/ml once a day for 7 days and 11 assigned to standard of care	Median age 61 ± 20, male 42.9%	NR	High for mortality and invasive mechanical ventilation; High for symptom resolution, infection and adverse events Notes: Non-blinded study. Concealment of allocation probably inappropriate.	Mortality: No information Invasive mechanical ventilation: No information Symptom resolution or improvement: No information Symptomatic infection (prophylaxis studies): No information Adverse events: No information		

Angiotensin-converting enzyme inhibitors (ACEIs) or angiotensin receptor blockers (ARBs) continuation

Continuing ACEIs OR ARBs may not increase mortality or mechanical ventilation requirements. Further research is needed to confirm or discard these findings

Study; publication status	Patients and interventions analyzed	Comorbidities	Additional interventions	Risk of bias and study limitations	Interventions effects vs standard of care (standard of care) and GRADE certainty of the evidence
RCT					
REPLACE COVID trial; ¹⁴ Cohen et al; Peer reviewed; 2020	Patients mild to severe COVID-19 previously treated with ACEI/ARB. 75 assigned to continuation of ACEI/ARB and 77 assigned to discontinuation of ACEI/ARB	Mean age 62 ± 12, male 55.5%, hypertension 100%, diabetes 37%, COPD 17%, asthma %, CHD 12%,	NR	Low for mortality and invasive mechanical ventilation; high for symptom resolution, infection and adverse events Notes: Non-blinded study which might have introduced bias to symptoms and adverse events outcomes results.	Mortality: RR 1.06 (95%CI 0.58 to 1.93); RD 1% (95%CI -6.7% to 14.9%); Low certainty ⊕⊕○○ Invasive mechanical ventilation: RR 0.94 (95%CI 0.63 to 1.39); RD -1.04% (95%CI -6.4% to 6.7%); Moderate certainty ⊕⊕○○ Symptom
BRACE CORONA trial; ¹⁵ Lopes et al; Peer reviewed; 2020	Patients mild to moderate COVID-19. 334 assigned to continuation of ACEI/ARB and 325 assigned to discontinuation of ACEI/ARB	Median age 55.5 ± 19, male 59.6%, hypertension 100%, diabetes 31.9%, COPD %, asthma 3.9%, CHD 4.6%, CKD 1.4%, , cancer 1.5%,	Steroids 49.5%, hydroxychloroquine 19.7%, tocilizumab 3.6%, azithromycin 90.6%, convalescent plasma %, antivirals 42%	Some Concerns for mortality and mechanical ventilation; Some Concerns for symptom resolution, infection and adverse events Notes: Open label study with blinded outcome assessment. Significant number of patients excluded after randomization.	resolution or improvement: No information Symptomatic infection (prophylaxis studies): No information Adverse events: No information



Anakinra Anakinra may not improve time to symptom resolution. Further research is needed to confirm or discard these findings **Comorbidities** Additional Study; Patients and Risk of bias and Interventions study limitations publication interventions interventions effects vs standard analyzed of care (standard of status care) and GRADE certainty of the evidence **RCT** CORIMUNO-ANA-Patients mild to Median age 66 ± 17, Steroids 46.5%, Low for mortality and Mortality: Very low certainty $\oplus \bigcirc \bigcirc \bigcirc$ <u>1 tria</u>l;¹⁶ Bureau et moderate COVID-19. male 70%, diabetes hydroxychloroquine mechanical ventilation; al; Peer reviewed; 59 assigned to 29.8%, COPD 7.9%, 5.3%, lopinavirhigh for symptom Invasive mechanical 2020 anakinra 400mg a asthma 7%, CHD resolution, infection ritonavir 3.5%, ventilation: Very day for 3 days 31.6%, cancer 9.6%, tocilizumab 0.8%, and adverse events low certainty followed by 200mg azithromycin 24.6%, Θ for 1 day followed by Notes: Non-blinded 100mg for 1 day and study which might **Symptom** resolution or 55 assigned to SOC have introduced bias improvement: RR to symptoms and 0.93 (95%CI 0.69 to adverse events 1.26); RD -4.2% outcomes results. (95%CI -18.8% to 15.8%) Low certainty ⊕⊕○○ **Symptomatic** infection (prophylaxis studies): No information Adverse events: No



information

 $\begin{tabular}{ll} \bf Anticoagulants \\ \bf There are specific recommendations on the use of antithrombotic agents. \end{tabular}$

Studies are ongoing to evaluate the preventive and therapeutic use of antithrombotic agents to mitigate the thrombotic and hemorrhagic events and assess the potential drug interactions with investigational drugs.						
Study; publication status	Patients and interventions analyzed	Comorbidities	Additional interventions	Risk of bias and study limitations	Interventions effects vs standard of care and GRADE certainty of the evidence	
RCT						
HESACOVID trial; ¹⁷ Bertoldi Lemos et al; peer reviewed; 2020	Patients with critical COVID-19. Ten assigned to low molecular weight heparin therapeutic dose and ten assigned to prophylactic dose	Mean age 56.5 ± 13, male 80%, hypertension 35%, diabetes 35%, coronary heart disease 10%, immunosuppression 5%	Steroids 70%, hydroxy-chloroquine 25%, azithromycin 90%	Low for mortality and invasive mechanical ventilation; high for symptom resolution, infection and adverse events Notes: Non-blinded study which might have introduced bias to symptoms and adverse events outcomes results.	Mortality: Very low certainty (Control of the Control of the Contr	
Non-RCT						
Tang et al; ¹⁸ peer reviewed; 2020	Patients with severe COVID-19 infection. 99 received Anticoagulants (heparins mostly in prophylaxis dose) for 7 days or longer and 350 received alternative treatment	Mean age 65.1 ± 12, male 59.6%, comorbidities 60.6%	NR	High for mortality Notes: Non- randomized study with retrospective design. Regression score was implemented to adjust for potential confounders (age, sex,	Mortality: Very low certainty ⊕○○○	



Motta et al; ¹⁹ preprint; 2020	Patients with moderate to severe COVID-19 infection.	Mean age 64.7 ± 18.1, male 58.8%, diabetes 31.6%, chronic lung	Hydroxychloroquine 58.6%, lopinavir- ritonavir 50.8%,	comorbidities and coagulation parameters) High for mortality Notes: Non-
	75 received anticoagulants (heparins in therapeutic dose) and 299 received heparins in prophylactic dose	disease 25.1%, coronary heart disease 56.7%, chronic kidney disease 10.7%, immuno-suppression 2.9%, cancer 12.3%	tocilizumab 15%, ATB 58%	randomized study with retrospective design. Regression was implemented to adjust for potential confounders (age, sex, race, ethnicity, bodymass index, smoking status, diabetes immunosuppression, heart disease, pulmonary disease, kidney disease, cancer, hyperlipidemia, need for intensive care unit admission, invasive mechanical ventilation, pharmacological treatments, laboratory measurements)
Ayerbe et al; ²⁰ peer reviewed; 2020	Patients with moderate to severe COVID-19 infection. 1734 received anticoagulants heparins in any dose and 285 received alternative treatment schemes	male 60.5%,	Steroids 46.2%, hydroxychloroquine 89.5%, lopinavir- ritonavir 59.3%, tocilizumab 20.3%, azithromycin 58.9%	High for mortality Notes: Non- randomized study with retrospective design. Regression was implemented to adjust for potential confounders (age, sex, clinical parameters and concomitant interventions)

	T	T	Τ	1
Stabile et al; ²¹ preprint; 2020	Patients with severe to critical COVID-19 infection. 131 received heparins in therapeutic dosage (enoxaparin 40mg a day) and 126 received heparins in prophylactic dosage (enoxaparin 70/100 mg/kg every 12 hs)	male 67.7%,	Steroids 56.8%, hydroxychloroquine 92.2%, lopinavir- ritonavir 91.8%, tocilizumab 9.7%, azithromycin 90.3%,	High for mortality Notes: Non- randomized study with retrospective design. Regression was implemented to adjust for potential confounders (other treatments)
Jonmaker et al; ²² preprint; 2020	Patients with critical COVID-19 infection. 37 received heparins in therapeutic dosage (tinzaparin ≥175 IU/kg of body weight per daily), 48 received heparins in intermediate dosage (tinzaparin >4500 IU daily to <175 IU/kg of body weight daily) and 67 received heparins in prophylactic dosage (tinzaparin 2500-4500 IU daily)	Mean age 61 ± 17, male 82.2%, hypertension 45.4%, diabetes 16.5%, chronic lung disease 19.7%, coronary heart disease 7.9%, chronic kidney disease 5.9%, immuno-suppression 5.3%, cancer 5.9%,	NR	High for mortality Notes: Non- randomized study with retrospective design. Regression was implemented to adjust for potential confounders (sex, age, body-mass index, invasive mechanical ventilation, and Simplified Acute Physiology Score III)
Patel et al; ²³ preprint; 2020	Patients with moderate to severe COVID-19 infection. 78 received anticoagulants in therapeutic dosage and 1298 received anticoagulants in prophylactic dosage	Mean age NR, male 54.5%, hypertension 58.6%, diabetes 34.7%, chronic lung disease 10.7%, asthma 10.7%, coronary heart disease 15.4%, chronic kidney disease 19.3% immuno-suppression 1.3%, cancer 10.1%	NR	High for mortality Notes: Non- randomized study with retrospective design. Regression was implemented to adjust for potential confounders (age, sex, race and ethnicity, body mass index (BMI), Charlson score, glucose





	T		<u> </u>	<u> </u>
				on admission, and use of antiplatelet agents)
Schiavone et al; ²⁴ peer reviewed; 2020	Patients with COVID- 19 infection. 394 received heparins and 450 did not received heparins	Mean age 63.4 ± 16.1, male 61.7%, hypertension 45.1%, diabetes 16.6%, chronic lung disease 7.4%, coronary heart disease 9.2%, chronic kidney disease 7.5%, cerebrovascular disease 3.9%, obesity 9.4%	Steroids 11%, hydroxychloroquine 80.7%, tocilizumab 15%	High for mortality Notes: Non- randomized study with retrospective design. Regression was implemented to adjust for potential confounders (not specified)
Musoke et al; ²⁵ peer-reviewed; 2020	Patients with COVID- 19 infection. 101 received low molecular weight heparin 1 mg/kg q12 and 254 received alternative treatment schemes (prophylactic dosage or no anticoagulants)	Mean age 66.2 ± 14.2, male 51%, hypertension 77%, diabetes 47%, chronic lung disease 13%, asthma 8%, coronary heart disease 17%, chronic kidney disease 18%	Steroids 29%, hydroxychloroquine 61%, tocilizumab 12%	High for mortality Notes: Non- randomized study with retrospective design. Regression was implemented to adjust for potential confounders (age, gender, comorbidities, race, D-dimer test, venous thromboembolism, major bleeding)
Hsu et al; ²⁶ peer-reviewed; 2020	Patients with moderate to severe COVID-19 infection. 16 received intermediate dosage anticoagulants (low molecular weight heparin 40 mg twice daily or HSQ 7500 units three times daily) and 377 received prophylactic	Mean age 60 ± 24, male 55.2%, diabetes 35.1%, chronic lung disease 9.9%, coronary heart disease 12.2%	NR	High for mortality Notes: Non- randomized study with retrospective design. Regression was implemented to adjust for potential confounders (age, sex, indicators of COVID-19 severity, baseline, comorbidities, and





	dosage			baseline anticoagulant
	anticoagulants			use)
peer-reviewed; 2020	Patients with moderate to severe COVID-19 infection. 89 received anticoagulants in intermediate dosage (low molecular weight heparin 40-60mg twice day) and 361 received anticoagulants in prophylactic dosage (low molecular weight heparin 40mg a day)	Median age 67 ± 24, male 63%, hypertension 50.7%, diabetes 14.4%, chronic lung disease 12.9%, coronary heart disease 8.2%, chronic kidney disease 6.7%, cancer 11.3%,	Hydroxychloroquine 80.7%, tocilizumab 16%,	High for mortality Notes: Non- randomized study with retrospective design. Propensity score and matching were implemented to adjust for potential confounders (age, hypertension, hemoglobin value, PaO2/FIO2 value, administration of hydroxychloroquine and Tocilizumab)
	Patients with moderate to critical COVID-19 infection. 46 received anticoagulants in therapeutic dosage and 95 received anticoagulants in prophylactic dosage	Mean age 64 ± 19, male 55.3%, hypertension %, diabetes 24.1%	Remdesivir 14.2%, hydroxychloroquine 70.9%, azithromycin 62.4%, convalescent plasma 19.8%	High for mortality Notes: Non- randomized study with retrospective design. Regression was implemented to adjust for potential confounders (not specified)
	Patients with severe to critical COVID-19 infection. 161 received anticoagulants in therapeutic dosage and 83 received anticoagulants in prophylactic dosage	Mean age 59.6 ± 13.2, male 66%, hypertension 50%, diabetes 36.9%, chronic lung disease 4.1%, asthma 12.3%, chronic kidney disease 9.8%, cerebrovascular disease 6.2%, cancer 7.8%, obesity %	Steroids 83.2%, remdesivir 4.5%, hydroxychloroquine 88.4%, tocilizumab 14.3%,	High for mortality Notes: Non- randomized study with retrospective design. Regression and propensity score matching were implemented to adjust for potential confounders





Secco et al. ³⁰ peer-reviewed; 2020	Patients with severe to critical COVID-19 infection. 48 received anticoagulants in therapeutic dosage and 64 received anticoagulants in prophylactic dosage	Median age 69 ± 23, male 67.8%, hypertension 40.9%, diabetes 14.8%,	Hydroxychloroquine 91.3%, tocilizumab 8.7%,	(anticoagulation for 5 days, age, gender, history of chronic kidney disease, changes in creatinine over time, asthma, concurrent therapies, lactate, baseline sequential organ failure assessment (SOFA) score, and time from intubation day) High for mortality Notes: Non-randomized study with retrospective design. Regression was implemented to adjust for potential confounders (not specified)
Gonzalez-Porras et al; ³¹ preprint; 2020	Patients with COVID- 19 infection. received Anticoagulants in intermediate dosage (low molecular weight heparin 1mg/kg once a day or equivalent) and received anticoagulants in prophylactic dosage (low molecular weight heparin 40 mg once daily or equivalent)	male 59.8%,	Steroids 49.4%, hydroxychloroquine 63.9%, lopinavir- ritonavir 56.2%, tocilizumab 30%	High for mortality Notes: Non- randomized study with retrospective design. Regression was implemented to adjust for potential confounders (not specified)
Nadkarni et al; ³² peer-reviewed;	Patients with moderate to critical	Median age 65 ± 24, male 66%,	NR	High for mortality





2020	COVID-19 infection.	hunortonsics 24 99/		Notes: Non-	
2020		hypertension 34.8%,			
	766 received	diabetes 22.6%,		randomized study with	
	anticoagulants in	chronic lung disease		retrospective design.	
	therapeutic dosage	4.9%, asthma 6.3%,		Inverse probability	
	and 1860 received	coronary heart disease		treatment weighted	
	anticoagulants in	8.3%, chronic kidney		models were	
	prophylactic dosage	disease 6.8%, cancer		implemented to adjust	
		7.8%		for potential	
				confounders (and age,	
				sex, race and ethnicity,	
				body mass index,	
				history of	
				hypertension, atrial	
				fibrillation, heart	
				failure, chronic kidney	
				disease or renal failure,	
				use of anticoagulants	
				or antiplatelet agents	
				prior to hospitalization,	
				month of admission,	
				intubation during	
				hospitalization, time of	
				implementation of	
				institutional guidelines	
				for AC at Mount Sinai,	
				respiratory rate,	
				oxygen saturation, and	
				D-dimer at admission)	
	<u> </u>		•		
	Uncerta	${f Apr}$ inty in potential benefits a	epitant and harms. Further resea	arch is needed.	
Otrodon	Petiente	O a manufacture	Additional	Diele of his	In terms of
Study; publication status	Patients and interventions analyzed	Comorbidities	Additional interventions	Risk of bias and study limitations	Interventions effects vs standard of care (standard of care) and GRADE certainty of the evidence
RCT					
Mehboob et al; ³³	Patients with mild to	Mean age 54.2 ±	NR	High for mortality and	Mortality: No
preprint; 2020	critical COVID-19 infection. 10	10.91, male 61.1%,		invasive mechanical ventilation; high for	information





	assigned to aprepitant 80mg once a day for 3-5 days and 8 assigned to standard of care	A inty in potential benefits :	UXO ra and harms. Further resea	symptom resolution, infection and adverse events Notes: Non-blinded study. Concealment of allocation probably inappropriate.	Invasive mechanical ventilation: No information Symptom resolution or improvement: No information Symptomatic infection (prophylaxis studies): No information Adverse events: No information
Study; publication status	Patients and interventions analyzed	Comorbidities	Additional interventions	Risk of bias and study limitations	Interventions effects vs standard of care (standard of care) and GRADE certainty of the evidence
RCT	•				
Miller et al; ³⁴ peer-reviewed; 2020	Patients with severe COVID-19 infection. 17 assigned to Auxora initial dose 2.0 mg/kg (max 250 mg), followed by 1.6 mg/kg (max 200 mg) at 24 and 48 h and nine assigned to standard of care	Mean age 60 ± 12, male 46.1%, hypertension 46.1%, diabetes 38.4%,	NR	High for mortality and invasive mechanical ventilation; High for symptom resolution, infection and adverse events Notes: Non-blinded study. Concealment of allocation probably inappropriate. Analysis performed on a subgroup (patients that required high-flow nasal cannula (HFNC) were excluded from	Mortality: Very low certainty ����� Invasive mechanical ventilation: Very Low certainty ����� Symptom resolution or improvement: No information Symptomatic infection (prophylaxis studies): No information



				primary analysis).	Adverse events: No information
Azithrimyo	in probably does not rec		romycin ical ventilation and does	not improve time to sympt	om resolution.
Study; publication status	Patients and interventions analyzed	Comorbidities	Additional interventions	Risk of bias and study limitations	Interventions effects vs standard of care (standard of care) and GRADE certainty of the evidence
RCT					
Sekhavati et al; ³⁵ peer-reviewed; 2020	Patients with moderate to severe COVID-19 infection. 56 assigned to azithromycin 500 mg twice-daily and 55 assigned to standard of care	Mean age 57.1 ± 15.73, male 45.9%	Hydroxychloroquine 100%, lopinavir- ritonavir 100%	High for mortality and invasive mechanical ventilation; High for symptom resolution, infection and adverse events Notes: Non-blinded study. Concealment of allocation probably inappropriate.	Mortality: RR 1.01 (95%CI 0.92 to 1.1); RD 0.2% (95%CI - 1.3% to 1.6%); Moderate certainty ⊕⊕⊕○ Invasive mechanical ventilation: RR 0.94 (95%CI 0.79 to 1.14); RD -1% (95%CI -3.6% to 2.4%); Moderate
Guvenmez et al; ³⁶ peer-reviewed; 2020	Patients with moderate COVID-19 infection. 12 assigned to lincomicin 600mg twice a day for 5 days and 12 assigned to Azithromycin 500mg on first day followed by 250mg a day for 5 days	Mean age 58.7 ± 16, male 70.8%,	NR	High for mortality and invasive mechanical ventilation; high for symptom resolution, infection and adverse events Notes: Non-blinded study. Concealment of allocation probably inappropriate.	certainty ⊕⊕⊕○ Symptom resolution or improvement: RR 1.01 (95%CI 0.98 to 1.05); RD 0.6% (95%CI -1.2% to 3%); High certainty ⊕⊕⊕⊕ Symptomatic infection
COALITION II trial; ³⁷ Furtado et al; peer-reviewed; 2020	Patients with severe COVID-19. 214 assigned to azithromycin 500mg	Median age 59.8 ± 19.5, male 66%, hypertension 60.7%, diabetes 38.2%,	Steroids 18.1%, remdesivir %, hydroxychloroquine %, lopinavir-ritonavir	Low for mortality and invasive mechanical ventilation; high for symptom resolution,	(prophylaxis studies): No information Adverse events: RR



RECOVERY trial; ³⁸ Horby et al; preprint; 2020	once a day for 10 days and 183 assigned to standard of care Patients with moderate to critical COVID-19. 2582 assigned to azitromicin 500mg a	chronic lung disease 6%, asthma %, coronary heart disease 5.8%, chronic kidney disease 11%, cerebrovascular disease 3.8%, immunosuppression %, cancer 3.5%, obesity % Mean age 65.3 ± 15.6, male 62%, diabetes 27.5%, COPD 24.5%, asthma %, coronary heart disease 26.5%,	1%, tocilizumab %, azithromycin %, convalescent plasma %, oseltamivir 46%, ATB 85%	infection and adverse events Notes: Non-blinded study which might have introduced bias to symptoms and adverse events outcomes results. Low for mortality and mechanical ventilation; some concerns for symptom resolution, infection and adverse	1.23 (95%CI 0.51 to 2.96); RD 2.4% (95%CI -5% to 19.9%); Very low certainty ⊕○○○
	day for 10 days and 5182 assigned to standard of care	chronic kidney disease 6%	vudine	events Notes: Non-blinded study which might have introduced bias to symptoms and adverse events outcomes results.	
	Uncerta	inty in potential benefits a		arch is needed.	
Study; publication status	Patients and interventions analyzed	Comorbidities	Additional interventions	Risk of bias and study limitations	Interventions effects vs standard of care (standard of care) and GRADE certainty of the evidence
RCT					
Ren et al; ³⁹ peer-reviewed; 2020	Patients with mild to moderate COVID-19 infection. 10 assigned to Azvudine 5mg once a day and 10 assigned to standard of care	Median age 52 ± 59, male 60%, hypertension 5%, diabetes 5%, coronary heart disease 5%	Antivirals 100%, antibiotics 40%	High for mortality and invasive mechanical ventilation; high for symptom resolution, infection and adverse events	Mortality: No information Invasive mechanical ventilation: No information Symptom





			Notes: Non-blinded study. Concealment of allocation probably inappropriate.	resolution or improvement: No information Symptomatic infection (prophylaxis studies): No information Adverse events: No information
luce mortality, mechanic	al ventilation requiremen	ts and may improve time	e to symptom resolution. H	owever certainty of the
Patients and interventions analyzed	Comorbidities	Additional interventions	Risk of bias and study limitations	Interventions effects vs standard of care (standard of care) and GRADE certainty of the evidence
Patients with moderate to severe COVID-19. 515 assigned to baricitinib + remdesivir 4mg a day for 14 days + 200mg once followed by 100mg a day for 10 days and 518 assigned to remdesivir	Mean age 55.4 ± 15.7, male 63.1%, comorbidities 84.4%	Steroids 11.9%, convalescent plasma %	Some Concerns for mortality and mechanical ventilation; some concerns for symptom resolution, infection and adverse events Notes: Significant loss to follow up.	Mortality: RR 0.65 (95%CI 0.39 to 1.07); RD -2.5% (95%CI -5.4% to 0.4%); Low certainty ⊕⊕⊖⊖ Invasive mechanical ventilation: RR 0.65 (95%CI 0.46 to 0.93); RD -5.2% (95%CI -9.5% to -0.94%); Low certainty ⊕⊕⊖⊖
				Symptom resolution or improvement: RR 1.24 (95%CI 1.07 to 1.44); Low certainty ⊕⊕○○ Symptomatic
	Patients and interventions analyzed Patients with moderate to severe COVID-19. 515 assigned to baricitinib + remdesivir 4mg a day for 14 days + 200mg once followed by 100mg a day for 10 days and 518 assigned to	Patients and interventions analyzed Patients with moderate to severe COVID-19. 515 assigned to baricitinib + remdesivir 4mg a day for 14 days + 200mg once followed by 100mg a day for 10 days and 518 assigned to dividence was low because of risk of bias Comorbidities Mean age 55.4 ± 15.7, male 63.1%, comorbidities 84.4% comorbidities 84.4%	Patients and interventions analyzed Patients with moderate to severe COVID-19. 515 assigned to baricitinib + remdesivir 4mg a day for 14 days + 200mg once followed by 100mg a day for 10 days and 518 assigned to and Comorbidities Additional interventions Additional interventions Steroids 11.9%, convalescent plasma %	Baricitinib Incermortality, mechanical ventilation requirements and may improve time to symptom resolution. He evidence was low because of risk of bias and imprecision. Further research is needed. Patients and interventions analyzed Comorbidities Additional interventions Additional interventions Risk of bias and study limitations Risk of bias and study limitations Some Concerns for mortality and mechanical ventilation; some concerns for symptom resolution, infection and adverse events Notes: Significant loss to follow up.

			•		infection (prophylaxis studies): No information Adverse events: RR 0.65 (95%CI 0.46 to 0.93); RD -4.9% (95%CI -9.6% to - 0.2%); Low certainty ⊕⊕○○
	Uncerta	Bal inty in potential benefits a	OXAVir and harms. Further resea	arch is needed.	
Study; publication status	Patients and interventions analyzed	Comorbidities	Additional interventions	Risk of bias and study limitations	Interventions effects vs standard of care (standard of care) and GRADE certainty of the evidence
RCT					
Lou et al; ⁴¹ preprint; 2020	Patients with mild to severe COVID-19 infection. 10 assigned to Baloxavir 80mg a day on days 1, 4 and 7, 9 assigned to favipiravir and 10 assigned to standard of care	male 72.4%, hypertension 20.7%, diabetes 6.9%, coronary heart disease	Antivirals 100%, interferon 100%	High for mortality and invasive mechanical ventilation; high for symptom resolution, infection and adverse events Notes: Non-blinded study. Concealment of allocation probably inappropriate.	Mortality: No information Invasive mechanical ventilation: No information Symptom resolution or improvement: Very low certainty OOO Symptomatic infection (prophylaxis studies): No information Adverse events: No information

Bamlanivimab (monoclonal antibody)

Bamlanivimab may not significantly improve time to symptom resolution. It is uncertain if it affects mortality, mechanical ventilation requirements or increases severe adverse events. Further research is needed.

Study; publication status	Patients and interventions analyzed	Comorbidities	Additional interventions	Risk of bias and study limitations	Interventions effects vs standard of care (standard of care) and GRADE certainty of the evidence
RCT					
BLAZE-1 trial; ⁴² Chen et al; peer-reviewed; 2020	Patients with mild to moderate COVID-19. 309 assigned to bamlanivimab 700 mg, 2800 mg or 7000 mg once and 143 assigned to standard of care	Mean age 45 ± 68, male 55%	NR	High for mortality and mechanical ventilation; high for symptom resolution, infection and adverse events Notes: Concealment of allocation probably inappropriate.	Mortality: Very low certainty ⊕○○○ Invasive mechanical ventilation: No information
ACTIV-3/TICO trial; ⁴³ Lundgren et al; Peer reviewed; 2020	Patients moderate to severe COVID-19. 163 assigned to bamlanivimab 7000mg once and 151 assigned to SOC	Median age 71 ± 22, male 66%, hypertension 49%, diabetes 29%, COPD %, asthma 9%, CHD 4%, CKD 11%, obesity 52%	Steroids 49%, remdesivir 95%,	Low for mortality and adverse events; high for symptom resolution. Notes: Significant lost to follow up for symptom improvement/resolution outcome	Symptom resolution or improvement: RR 1.04 (95%CI 0.99 to 1.09); RD 2.4% (95%CI -0.6% to 5.4%); Moderate certainty ���� Symptomatic infection (prophylavis
Gottlieb et al; ⁴⁴ Peer reviewed; 2020	Patients mild to moderate COVID-19. 309 assigned to Bamlanivimab 700- 7000mg once, 112 assigned to Bamlanivimab + etesevimab and 156 assigned to SOC	Mean age 44.7 ± 15.7, male 45.4%	NR	Low for mortality and mechanical ventilation; low for symptom resolution, infection and adverse events	(prophylaxis studies): No information Adverse events: Very Low certainty ⊕○○○



Bamlanivimab + etesevimab (monoclonal antibodies)

Bamlanivimab + etesevid probably does not significantly improve time to symptom resolution. It is uncertain if it affects mortality, mechanical ventilation requirements or increases severe adverse events. Further research is needed.

Study; publication status	Patients and interventions analyzed	Comorbidities	Additional interventions	Risk of bias and study limitations	Interventions effects vs standard of care (standard of care) and GRADE certainty of the evidence
RCT					
Gottlieb et al; ⁴⁴ Peer reviewed; 2020	Patients mild to moderate COVID-19. 309 assigned to Bamlanivimab 700-7000mg once, 112 assigned to Bamlanivimab + etesevimab and 156 assigned to SOC	Mean age 44.7 ± 15.7, male 45.4%	NR	Low for mortality and mechanical ventilation; low for symptom resolution, infection and adverse events	Mortality: Very low certainty ⊕○○○ Invasive mechanical ventilation: No information Symptom resolution or improvement: RR 1.04 (95%CI 0.98 to 1.1); RD 2.4% (95%CI -0.6% to 5.4%); Moderate certainty ⊕⊕⊕○ Symptomatic infection (prophylaxis studies): No information Adverse events: Very Low certainty ⊕○○○



	Uncerta	Inty in potential benefits a	BCG and harms. Further resea	arch is needed.	
Study; publication status	Patients and interventions analyzed	Comorbidities	Additional interventions	Risk of bias and study limitations	Interventions effects vs standard of care (standard of care) and GRADE certainty of the evidence
RCT					
Padmanabhan et al; ⁴⁵ preprint; 2020	Patients with severe COVID-19. 30 assigned to BCG 0.1ml once and 30 assigned to standard of care	Mean age 45.2 ± 36.5, male 60%, obesity 23%	Remdesivir 6.6%,	High for mortality and mechanical ventilation; high for symptom resolution, infection and adverse events Notes: Concealment of allocation probably inappropriate.	Mortality: Very low certainty (1) (2) (1) (1) (2) (1) (1) (2) (1) (1) (2) (1) (1) (2) (1) (2) (1) (2) (1) (2) (1) (2) (1) (2) (2) (2) (2) (2) (2) (2) (2) (2) (2
	Uncerta	Bromhexine inty in potential benefits a	e hydrochloride and harms. Further rese	arch is needed.	
Study; publication status	Patients and interventions analyzed	Comorbidities	Additional interventions	Risk of bias and study limitations	Interventions effects vs standard of care (standard of care) and GRADE certainty of the evidence
RCT					
<u>Li T et al</u> ; ⁴⁶ peer-reviewed; 2020	Patients with severe to critical COVID-19. 12 assigned to bromhexine hydrochloride 32mf three times a day for	Median age 52 ± 15.5, male 77.8%, hypertension 33.3%, diabetes 11.1%	Steroids 22.2%, interferon 77.7%	High for mortality and invasive mechanical ventilation; high for symptom resolution, infection and adverse events	Mortality: Very low certainty (1) (2) (1) (1) (1) (1) (1) (1) (1) (1) (1) (1





Ansarin et al; ⁴⁷ peer-reviewed; 2020	14 days and 6 assigned to standard of care Patients with mild to critical COVID-19. 39 assigned to bromhexine 8 mg three time a day for 14 days and 39 assigned to standard of care	Mean age 59.7 ± 14.9, male 55.1%, hypertension 50%, diabetes 33.3%	Hydroxychloroquine 100%	Notes: Non-blinded study. Concealment of allocation probably inappropriate. High for mortality and invasive mechanical ventilation; High for symptom resolution, infection and adverse events Notes: Non-blinded study. Concealment of allocation probably inappropriate.	Symptom resolution or improvement: Very low certainty Company Symptomatic infection (prophylaxis studies): No information Adverse events: Very low certainty Company Compan		
	Chloroquine nasal drops Uncertainty in potential benefits and harms. Further research is needed.						
Study; publication status	Patients and interventions analyzed	Comorbidities	Additional interventions	Risk of bias and study limitations	Interventions effects vs standard of care (standard of care) and GRADE certainty of the evidence		
RCT							
Thakar et al; ⁴⁸ Peer reviewed; 2020	Patients mild COVID- 19. 30 assigned to Chloroquine nasal drops 0.03% six times a day for 10 days and 30 assigned to SOC	Mean age 34.9 ± 10.35, male 78.3%	NR	High for mortality and mechanical ventilation; High for symptom resolution, infection and adverse events Notes: Non-blinded study. Concealment of allocation probably inappropriate.	Mortality: No information Invasive mechanical ventilation: No information Symptom resolution or improvement: No information Symptomatic infection (prophylaxis studies): No		

					Adverse events: No information	
CIGB-325 Uncertainty in potential benefits and harms. Further research is needed.						
Study; publication status	Patients and interventions analyzed	Comorbidities	Additional interventions	Risk of bias and study limitations	Interventions effects vs standard of care (standard o care) and GRADE certainty of the evidence	
RCT						
ATENEA-Co-300 trial; ⁴⁹ Cruz et al;	Patients with mild to moderate COVID-19.	Mean age 45.3 ± 12, male 70%,	Hydroxychloroquine 100%, lopinavir-	High for mortality and invasive mechanical	Mortality: No information	
preprint; 2020	10 assigned to CIGB- 325 2.5 mg/kg/day during 5-consecutive days) and 10	hypertension 25%, diabetes 0%, cancer 5%, obesity 25%	ritonavir 100%, IFN 100%	ventilation; high for symptom resolution, infection and adverse events	Invasive mechanica ventilation: No information	
	assigned to standard of care			Notes: Non-blinded study. Concealment of allocation probably inappropriate.	Symptom resolution or improvement: Very low certainty	
					Symptomatic infection (prophylaxis studies): No information	
					Adverse events: Very low certainty	

Cofactors (L-carnitine, N-acetylcysteine, nicotinamide, serine) Uncertainty in potential benefits and harms. Further research is needed.							
Study; publication status	Patients and interventions analyzed	Comorbidities	Additional interventions	Risk of bias and study limitations	Interventions effects vs standard of care (standard of care) and GRADE certainty of the evidence		
RCT							
COVID-19-MCS trial; ⁵⁰ Altay et al; preprint; 2020	Patients with mild to moderate COVID-19. 71 assigned to Cofactors (L-carnitine, N-acetylcysteine, nicotinamide, serine) and 22 assigned to standard of care	Mean age 35.6 ± 47, male 60%	Hydroxychloroquine 100%	Low for mortality and invasive mechanical ventilation; high for symptom resolution, infection and adverse events Notes: Outcome assessors not blinded. Possible reporting bias.	Mortality: No information Invasive mechanical ventilation: No information Symptom resolution or improvement: Very low certainty ⊕○○○ Symptomatic infection (prophylaxis studies): No information Adverse events: Very low certainty ⊕○○○		
	Colchicine Uncertainty in potential benefits and harms. Further research is needed.						
Study; publication status	Patients and interventions analyzed	Comorbidities	Additional interventions	Risk of bias and study limitations	Interventions effects vs standard of care (standard of care) and GRADE certainty of the evidence		
RCT							
GRECCO-19 trial; ⁵¹ Deftereos et al;	Patients with severe COVID-19 infection.	Median age 64 ± 11, male 58.1%,	Hydroxychloroquine 98%, lopinavir-	Low for mortality and invasive mechanical	Mortality: RR 0.48 (95%CI 0.18 to		





	1			1	
peer-reviewed; 2020	50 assigned to colchicine 1.5 mg once followed by 0.5 mg twice daily until hospital discharge or 21 days and 55 assigned to standard of care	hypertension 45%, diabetes 20%, chronic lung disease 4.8%, coronary heart disease 13.3%, immunosuppression 3.75%	ritonavir 31.4%, tocilizumab 3.8%, azithromycin 92%	ventilation; high for symptom resolution, infection and adverse events Notes: Non-blinded study which might have introduced bias to symptoms and adverse events	1.28); RD -8.3% (95%CI -13.1% to 4.5%); Low certainty ⊕⊕⊖⊖ Invasive mechanical ventilation: RR 0.48 (95%CI 0.24 to 0.96); RD -9% (95%CI -13.1% to -0.7%); Moderate certainty ⊕⊕⊕⊖
Lopes et al; ⁵² preprint; 2020	Patients with moderate to severe COVID-19 infection. 19 assigned to	Median age 50.75 ± 26.2, male 40%, diabetes 31.4%, chronic lung disease	Steroids 40%, hydroxychloroquine 100%, azithromycin 100%, heparin 100%	High for mortality and invasive mechanical ventilation; high for symptom resolution, infection and adverse	Symptom resolution or improvement: No information
	colchicine 0.5 mg three times a day, for 5 days followed by 0.5 mg twice daily for 5 days and 19 assigned to standard of care	14.2%, coronary heart disease 40%		events Notes: Non-blinded study. Concealment of allocation probably inappropriate.	Symptomatic infection (prophylaxis studies): No information Adverse events: RR 0.78 (95%CI 0.61 to
Salehzadeh et al; ⁵³ preprint; 2020	Patients moderate to critical COVID-19. 50 assigned to colchicine 1 mg a day for 6 days and 50 assigned to standard of care	Mean age 56, male 41%, hypertension 11%, diabetes 11%, chronic lung disease 4%, coronary heart disease 15%, chronic kidney disease 5%	Hydroxychloroquine 100%	High for mortality and invasive mechanical ventilation; high for symptom resolution, infection and adverse events Notes: Non-blinded study. Concealment of allocation probably inappropriate.	1); RD -2.2% (95%CI -4% to %); High certainty $\oplus \oplus \oplus \oplus \oplus$ Pulmonary embolism: RR 5.55 (95%CI 1.23 to 25); RD 0.4% (95%CI 0.02% to 2.2%); Low certainty $\oplus \oplus \bigcirc$
Tardif et al; ⁵⁴ Preprint; 2020	Patients recently diagnosed mild COVID-19 and risk factors for severe disease. 2235 assigned to	Mean age 54.3, male 46%, hypertension 36.3%, diabetes 19.9%, COPD 26.5%, CHD 5.4%, obesity 45.7%	NR	Low for mortality and mechanical ventilation; Low for symptom resolution, infection and adverse events	



Non-RCT	colchicine 1mg a day for 3 days followed by 0.5mg for a total of 27 days and 2253 assigned to SOC				
Scarsi et al;55 peer-reviewed; 2020	Patients with moderate to severe COVID-19 infection. 122 received colchicine and 140 received alternative treatment schemes	Mean age 70 ± 9.6, male 63.7%, chronic lung disease 18.8%, coronary heart disease 69.4%, cancer 15%	Steroids 43%, hydroxychloroquine 51.6%, lopinavir- ritonavir 25.7%	High for mortality Notes: Non- randomized study with retrospective design. Regression was implemented to adjust for potential confounders. (demographical (gender and age), clinical and laboratory parameters (PaO2/FiO2 ratio, ferritin and C reactive protein), comorbidities (history of malignancies, cardiovascular disease or chronic obstructive pulmonary disease) and other treatments (HCQ, antivirals and dexamethasone)	Mortality: Very low certainty ⊕○○○
Brunetti et al; ⁵⁶ peer-reviewed; 2020	Patients with moderate to critical COVID-19 infection. 33 received colchicine and 33 received alternative treatment schemes	Mean age 62.9 ± 13.3, male 66.2%, hypertension 48.5%, diabetes 21.2%, chronic lung disease 13.6%, coronary heart disease 9.1%, cerebrovascular disease 10.6%, obesity	Remdesivir 12.1%, hydroxychloroquine 72.7%, tocilizumab 34.8%, azithromycin 56%,	High for mortality Notes: Non- randomized study with retrospective design. Propensity score and matching was implemented to adjust for potential	



		45.4%		confounders (age, sex, body mass index (BMI), baseline laboratory values, baseline oxygen saturation on room air, receipt of tocilizumab, receipt of remdesivir, and comorbidity score)	
	Uncerta	Convales inty in potential benefits a	scent plasma and harms. Further resea	arch is needed.	
Study; publication status	Patients and interventions analyzed	Comorbidities	Additional interventions	Risk of bias and study limitations	Interventions effects vs standard of care and GRADE certainty of the evidence
RCT					
Li et al; ⁵⁷ peer-reviewed; 2020	Patients with moderate to critical COVID-19 infection. 52 assigned to convalescent plasma 4 to 13 mL/kg of recipient body weight and 51 assigned to standard of care	Median age 70 ± 8, male 58.3%, hypertension 54.3%, diabetes 10.6%, coronary heart disease 25%, chronic kidney disease 5.8%, cerebrovascular disease 17.45%, cancer 2.9%, liver disease 10.7%	Steroids 39.2%, antivirals 89.3%, ATB 81%, IFN 20.2%, IVIG 25.4%	High for mortality and invasive mechanical ventilation; high for symptom resolution, infection and adverse events Notes: Non-blinded study. Concealment of allocation probably inappropriate.	Mortality: RR 1.02 (95%CI 0.93 to 1.11); RD 0.3% (95%CI -1.1% to 1.8%); Moderate certainty ⊕⊕⊕○ Invasive mechanical ventilation: RR 0.78 (95% CI 0.51 to 1.17); RD -3.8% (95%CI -8.5% to 2.9%); Very low
CONCOVID trial; Gharbharan et al; ⁵⁸ preprint; 2020	Patients with moderate to critical COVID-19 infection. 43 assigned to convalescent plasma 300 ml once or twice and 43 assigned to standard of care	Median age 62 ± 18, male 72%, hypertension 26%, diabetes 24.4%, chronic lung disease 26.7%, coronary heart disease 23.2%, chronic kidney disease 8.1%, immunosuppression 12.8%, cancer 9.3%	NR	Low for mortality and invasive mechanical ventilation; High for symptom resolution, infection and adverse events Notes: Non-blinded study which might have introduced bias to symptoms and	certainty ⊕○○○ Symptom resolution or improvement: RR 1.03 (95% CI 0.89 to 1.2); RD 1.8% (95%CI -6.7% to 12.1%); Very low certainty ⊕○○○ Symptomatic infection

Avendaño-Solá et al; ⁵⁹ preprint; 2020	Patients with severe COVID-19. 38 assigned to convalescent plasma 250-300 ml once and 43 assigned to standard of care	Mean age 60.8 ± 15.5, male 54.3%, hypertension 39.5%, diabetes 20.9%, chronic lung disease 12.3%, asthma NR%, coronary heart disease 18.5%, chronic kidney disease 4.9%	Steroids 56.8%, remdesivir 4.94%, hydroxychloroquine 86.4%, lopinavirritonavir 41.9%, tocilizumab 28.4%, azithromycin 61.7%	adverse events outcomes results. Low for mortality and invasive mechanical ventilation; high for symptom resolution, infection and adverse events Notes: Non-blinded study which might have introduced bias to symptoms and adverse events outcomes results.	(prophylaxis studies): No information Adverse events: RR 1.26 (95% CI 0.83 to 1.9); RD 2.7% (95%CI -1.7% to 9.4%); Very low certainty ⊕○○○
PLACID trial; ⁶⁰ Agarwal et al; preprint; 2020	Patients with severe COVID-19. 235 assigned to convalescent plasma 200 ml twice in 24hs and 229 assigned to standard of care	Median age 52 ± 18, male 76.3%, hypertension 37.3%, diabetes 43.1%, chronic lung disease 3.2%, coronary heart disease 6.9%, chronic kidney disease 3.7%, cerebrovascular disease 0.9%, cancer 0.2%, obesity 7.1%	Steroids 64.4%, remdesivir 4.3%, hydroxychloroquine 67.7%, lopinavirritonavir 14.2%, tocilizumab 9%, azithromycin 63.8%	Low for mortality and invasive mechanical ventilation; high for symptom resolution, infection and adverse events Notes: Non-blinded study which might have introduced bias to symptoms and adverse events outcomes results.	
PLASM-AR trial; ⁶¹ Simonovich et al; peer-reviewed; 2020	Patients with severe to critical COVID-19. 228 assigned to convalescent plasma and 105 assigned to standard of care	Mean age 62 ± 20, male 67.6%, hypertension 47.7%, diabetes 18.3%, COPD 7.5%, asthma 4.2%, coronary heart disease 3.3%, chronic kidney disease 4.2%	Steroids 93.3%, hydroxychloroquine 0.3%, lopinavir- ritonavir 3%, tocilizumab 4.2%	Low for mortality and mechanical ventilation; low for symptom resolution, infection and adverse events	
ILBS-COVID-02 trial; ⁶² Bajpai et al;	Patients with severe to critical COVID-19.	Mean age 48.2 ± 9.8, male 75.9%,	Hydroxychloroquine 100%, azithromycin	Low for mortality and mechanical ventilation;	



preprint; 2020	14 assigned to convalescent plasma 500 ml twice and 15 assigned to standard of care		100%,	high for symptom resolution, infection and adverse events Notes: Non-blinded study which might have introduced bias to symptoms and adverse events outcomes results.
AlQahtani et al; ⁶³ preprint; 2020	Patients with severe to critical COVID-19. 20 assigned to convalescent plasma 200 ml twice and 20 assigned to standard of care	male 80%,	Steroids 12.5%, hydroxychloroquine 92.5%, lopinavir- ritonavir 85%, tocilizumab 30%, azithromycin 87.5%	High for mortality and mechanical ventilation; high for symptom resolution, infection and adverse events Notes: Non-blinded study. Concealment of allocation probably inappropriate.
Fundacion INFANT-Plasma trial; ⁶⁴ Libster et al; preprint; 2020	Patients with mild to moderate COVID-19. 80 assigned to convalescent plasma 250 ml and 80 assigned to standard of care	Mean age 77.1 ± 8.6, male 47.5%, hypertension 71.2%, diabetes 22.5%, COPD 4.4%, asthma 3.8%, coronary heart disease 13.1%, chronic kidney disease 2.5%, cancer 3.8%, obesity 7.5%	NR	Low for mortality and mechanical ventilation; low for symptom resolution, infection and adverse events
PICP19 trial; ⁶⁵ Ray et al; preprint; 2020	Patients with severe COVID-19. 40 assigned to convalescent plasma 200 ml and 40 assigned to standard of care	Mean age 61 ± 11.5, male 71.2%,	NR	High for mortality and mechanical ventilation; high for symptom resolution, infection and adverse events Notes: Non-blinded study. Concealment of allocation probably inappropriate.





	T			1	
RECOVERY-Plasma trial; Horby et al; Other; 2020	Patients with severe to critical COVID-19. 10406 assigned to CP or SOC	NR	NR	Low for mortality and mechanical ventilation; Some Concerns for symptom resolution, infection and adverse events Notes: Non-blinded study which might have introduced bias to symptoms and adverse events outcomes results.	
Balcells et al; ⁶⁶ preprint; 2020	at enrolment, 200 mg twice and 30 assigned to	male 50%,	Steroids 51.7%, hydroxychloroquine 12%, lopinavir- ritonavir 1.7%, tocilizumab 3.4%	Low for mortality and invasive mechanical ventilation; high for symptom resolution, infection and adverse events Notes: Non-blinded study which might have introduced bias to symptoms and adverse events outcomes results.	Mortality: Very Low certainty ⊕○○○ Invasive mechanical ventilation: Very Low certainty ⊕○○○ Symptom resolution or improvement: No information Symptomatic infection (prophylaxis studies): No information Adverse events: Very Low certainty ⊕○○○
Non-RCT					
Joyner et al; ⁶⁷ peer-reviewed; 2020	Patients with moderate to critical COVID-19 infection. 20000 received CP	Median age 62.3 ± 79.3, male 60.8%	NR	Low for specific transfusion related adverse events	Adverse events: Transfusion related circulatory overload 0.18%; Transfusion related lung injury 0.10%; Severe





				allergic transfusion reaction 0.10%
Uncerta			arch is needed.	
Patients and interventions analyzed	Comorbidities	Additional interventions	Risk of bias and study limitations	Interventions effects vs standard of care and GRADE certainty of the evidence
Patients with mild COVID-19 infection. 15 assigned to darunavir-Cobicistat 800mg/150 mg once a day for 5 days and 15 assigned to standard of care	Mean age 47.2 ± 2.8, male NR, diabetes 6.6%, coronary heart disease 26.6%	NR	High for mortality and invasive mechanical ventilation; high for symptom resolution, infection and adverse events Notes: Non-blinded study. Concealment of allocation probably inappropriate.	Mortality: No information Invasive mechanical ventilation: No information Symptom resolution or improvement: No information Symptomatic infection (prophylaxis studies): No information
	Patients and interventions analyzed Patients with mild COVID-19 infection. 15 assigned to darunavir-Cobicistat 800mg/150 mg once a day for 5 days and 15 assigned to	Patients and interventions analyzed Patients with mild COVID-19 infection. 15 assigned to darunavir-Cobicistat 800mg/150 mg once a day for 5 days and 15 assigned to	Patients and interventions analyzed Patients with mild COVID-19 infection. 15 assigned to darunavir-Cobicistat 800mg/150 mg once a day for 5 days and 15 assigned to	Patients and interventions analyzed Patients with mild COVID-19 infection. 15 assigned to darunavir-Cobicistat 800mg/150 mg once a day for 5 days and 15 assigned to standard of care We are a signed to standard of care Comorbidities Additional interventions Risk of bias and study limitations Risk of bias and study limitations Risk of bias and study limitations NR High for mortality and invasive mechanical ventilation; high for symptom resolution, infection and adverse events Notes: Non-blinded study. Concealment of allocation probably

	Uncerta	Dut inty in potential benefits	asteride and harms. Further rese	arch is needed.	
Study; publication status	Patients and interventions analyzed	Comorbidities	Additional interventions	Risk of bias and study limitations	Interventions effects vs standard of care and GRADE certainty of the evidence
RCT			•		
AB-DRUG-SARS- 004 trial; ⁶⁹ Cadegiani et al; preprint; 2020	Patients with mild COVID-19. 64 assigned to dutasteride (dosage not reported) and 66 assigned to standard of care	Mean age 42 ± 12, male 100 %, diabetes 11%, COPD 0%, asthma 1%, coronary heart disease 1%, cancer 0%, obesity 15.4%	NR	High for mortality and mechanical ventilation; High for symptom resolution, infection and adverse events Notes: Concealment of allocation probably inappropriate.	Mortality: No information Invasive mechanical ventilation: No information Symptom resolution or improvement: No information Symptomatic infection (prophylaxis studies): No information Adverse events: No information
	Uncerta	Electro inty in potential benefits	lyzed saline and harms. Further rese	arch is needed.	
Study; publication status	Patients and interventions analyzed	Comorbidities	Additional interventions	Risk of bias and study limitations	Interventions effects vs standard of care and GRADE certainty of the evidence
RCT					
TX-COVID19 trial; ⁷⁰ Delgado- Enciso et al; preprint; 2020	Patients with mild to moderate COVID-19. 45 assigned to electrolyzed saline nebulizations 4 times	Mean age 47 ± 14.6, male 53.5%, hypertension 18.9%, diabetes 11.9%	Steroids 3.65%, remdesivir %, hydroxychloroquine 7.5%, ivermectin 9.4%, ATB 30.6%	High for mortality and invasive mechanical ventilation; high for symptom resolution, infection and adverse	Mortality: Very low certainty (1)()() Invasive mechanical ventilation: No





	a day for 10 days and 39 assigned to standard of care			events Notes: Non-blinded study. Concealment of allocation probably inappropriate.	information Symptom resolution or improvement: No information Symptomatic infection (prophylaxis studies): Very low certainty ⊕○○○ Adverse events: No information
	Uncertai	Enis inty in potential benefits a	amium and harms. Further resea	rch is needed.	
Study; publication status	Patients and interventions analyzed	Comorbidities	Additional interventions	Risk of bias and study limitations	Interventions effects vs standard of care and GRADE certainty of the evidence
RCT					
Holubovska et al; ⁷¹ Preprint; 2020	Patients moderate to severe COVID-19. assigned to enisamium 500mg 4 times a day for 7 days or SOC. Number of patients in each arm not reported.	NR	NR	High for mortality and mechanical ventilation; High for symptom resolution, infection and adverse events Notes: Concealment of allocation probably inappropriate.	Mortality: No information Invasive mechanical ventilation: No information Symptom resolution or improvement: Very low certainty Symptomatic infection (prophylaxis studies): No information Adverse events: No information

	${f Famotidine}$ Uncertainty in potential benefits and harms. Further research is needed.						
Study; publication status	Patients and interventions analyzed	Comorbidities	Additional interventions	Risk of bias and study limitations	Interventions effects vs standard of care and GRADE certainty of the evidence		
Non-RCT	•						
Mather et al; ⁷² peer-reviewed; 2020	Patients with moderate to critical COVID-19 infection. 83 received famotidine and 689 received alternative treatment schemes	Mean age 67 ± 16, male 54.7%, hypertension 32.8%, diabetes 22.7%, chronic lung disease 6%, asthma 5%, coronary heart disease 6%, chronic kidney disease 28.2%	Steroids 48.8%, remdesivir 3.5%, hydroxychloroquine 51%, azithromycin 50.6%,	High for mortality Notes: Non- randomized study with retrospective design. Regression and propensity score matching were implemented to adjust for potential confounders (not specified)			
Shoaibi et al; ⁷³ preprint; 2020	Patients with moderate to severe COVID-19 infection. 1623 received famotidine 20 to 40mg and 24404 received alternative treatment schemes	age nr, male 59.6%, hypertension 43%, diabetes 41%, chronic lung disease 17%, asthma %, coronary heart disease 47%, chronic kidney disease 41%, obesity 24%	NR	High for mortality Notes: Non- randomized study with retrospective design. Regression was implemented to adjust for potential confounders (patient demographics and all observed conditions within 30 days prior to or on admission).	Mortality: Very low certainty ⊕○○		
Yeramaneni et al; ⁷⁴ peer- reviewed; 2020	Patients with moderate to severe COVID-19 infection. 410 received famotidine median	Mean age 62 ± 16.8, male 47%, hypertension 68.5%, diabetes 38.1%, chronic lung disease	Steroids 30%, remdesivir 0.75%, hydroxychloroquine 62.4%, tocilizumab 3.85%, azithromycin	High for mortality Notes: Non- randomized study with retrospective design.			





	cumulative dose of 160mg and 746 received alternative treatment schemes	22.4%, coronary heart disease 8.8%	77.4%	Matching and regression was implemented to adjust for potential confounders (age, sex, race, ethnicity, body mass index, comorbidities, and inhospital hydroxychloroquine).	
Favipravir may	improve time to sympton	n resolution. It is uncertai	ipiravir n if favipravir affects mo search is needed.	ortality or mechanical vent	ilation requirements.
Study; publication status	Patients and interventions analyzed	Comorbidities	Additional interventions	Risk of bias and study limitations	Interventions effects vs standard of care and GRADE certainty of the evidence
RCT	•				
Chen et al; preprint; ⁷⁵ 2020	Patients with moderate to critical COVID-19 infection. 116 assigned to favipiravir 1600 mg twice the first day followed by 600 mg twice daily for 7 days and 120 assigned to umifenovir 200 mg three times daily for 7 days	Mean age not reported male 46.6%, hypertension 27.9%, diabetes 11.4%	NR	High for mortality and invasive mechanical ventilation; high for symptom resolution, infection and adverse events Notes: Non-blinded study. Concealment of allocation probably inappropriate.	Mortality: Very low certainty $\oplus \bigcirc \bigcirc$ Invasive mechanical ventilation: No information Symptom resolution or improvement: RR 1.3 (95%CI 1.09 to 1.55); RD 18.2% (95%CI 5.5% to 33.3%); Low
Ivashchenko et al; ⁷⁶ peer- reviewed; 2020	Patients with moderate COVID-19 infection. 20 assigned to favipiravir 1600 mg once followed by 600 mg twice a day for 12 days, 20 assigned to	Mean age not reported	NR	High for mortality and invasive mechanical ventilation; high for symptom resolution, infection and adverse events Notes: Non-blinded	certainty ��� Symptomatic infection (prophylaxis studies): No information Adverse events: No



Lou et al. ⁴¹	favipiravir and 20 assigned to standard of care	Mean age 52.5 ± 12.5,	Antivirals 100%, IFN	study. Concealment of allocation probably inappropriate. High for mortality and	information
preprint; 2020	severe COVID-19 infection. 10 assigned to baloxavir 80 mg a day on days 1, 4 and 7, 9 assigned to favipiravir and 10 assigned to standard of care	male 72.4%, hypertension 20.7%, diabetes 6.9%, coronary heart disease	100%	invasive mechanical ventilation; high for symptom resolution, infection and adverse events Notes: Non-blinded study. Concealment of allocation probably inappropriate.	
Doi et al; ⁷⁷ peer-reviewed; 2020	Patients with mild COVID-19. 44 assigned to favipiravir (early) 1800 mg on day 1 followed by 800 mg twice daily for 10 days and 45 assigned to favipiravir (late) 1800mg on day 6 followed by 800 mg twice daily for 10 days	Median age 50 ± 26.5, male 61.4%, comorbidities 39%	Steroids 2.3%, ATB 12.5%	High for mortality and invasive mechanical ventilation; high for symptom resolution, infection and adverse events Notes: Non-blinded study. Concealment of allocation probably inappropriate.	
Dabbous et al; ⁷⁸ preprint; 2020	Patients with mild to moderate COVID-19. 50 assigned to Favipiravir 3200 mg once followed by 1200 mg a day for 10 days and 50 assigned to hydroxychloroquine + oseltamivir 800 mg once followed by 400 mg a day for 10 days	_	NR	High for mortality and invasive mechanical ventilation; High for symptom resolution, infection and adverse events Notes: Non-blinded study. Concealment of allocation probably inappropriate.	





		T	T	
	+ 75 mg a day for 10 days			
Zhao et al; ⁷⁹ peer-reviewed; 2020	Patients with moderate to critical COVID-19 infection. 13 assigned to favipiravir 3200 mg once followed by 600 mg twice a day for 7 days, 7 assigned to TCZ 400 mg once or twice and 5 assigned to favipiravir + TCZ	Mean age 72 ± 40, male 54%, hypertension 42.3%, diabetes 11.5%, coronary heart disease 23.1%	NR	High for mortality and invasive mechanical ventilation; high for symptom resolution, infection and adverse events Notes: Non-blinded study. Concealment of allocation probably inappropriate.
Khamis et al; ⁸⁰ peer-reviewed; 2020	Patients with moderate to severe COVID-19. 44 assigned to favipiravir +inhaled interferon beta-1B 1600 mg once followed by 600 mg twice a day for 10 days + 8million UI for 5 days and 45 assigned to standard of care	Mean age 55 ± 14, male 58%, hypertension 54%, diabetes 45%, COPD 5.6%, coronary heart disease 15%, chronic kidney disease 20%	Steroids 67%, tocilizumab 35%, convalescent plasma 58%	High for mortality and invasive mechanical ventilation; high for symptom resolution, infection and adverse events Notes: Non-blinded study. Concealment of allocation probably inappropriate.
Ruzhentsova et al;81 preprint; 2020	Patients with mild to moderate COVID-19. 112 assigned to favipiravir 1800 mg once followed by 800mg twice a day for 10 days and 56 assigned to standard of care	Mean age 42 ± 10.5, male 47%	NR	Low for mortality and mechanical ventilation; High for symptom resolution, infection and adverse events Notes: Non-blinded study which might have introduced bias to symptoms and adverse events outcomes results.





	1	1	T	T
Promomed; NCT04542694; Other; 2020	Patients with moderate COVID-19. 100 assigned to favipravir 3200 mg once followed by 600 mg twice a day for 14 days and 100 assigned to standard of care	Mean age 49.68 ± 13.09, male 48.5%,	NR	High for mortality and mechanical ventilation; High for symptom resolution, infection and adverse events Notes: Non-blinded study. Concealment of allocation probably inappropriate.
Udwadia et al, ⁸² peer-reviewed; 2020	Patients with mild to moderate COVID-19. 72 assigned to favipravir 3600 mg once followed by 800 mg twice a day for 14 days and 75 assigned to standard of care	Mean age 43.4 ± 11.7, male 73.5%, comorbidities 25.9%	NR	Low for mortality and mechanical ventilation; high for symptom resolution, infection and adverse events Notes: Non-blinded study which might have introduced bias to symptoms and adverse events outcomes results.
Balykova et al; ⁸³ peer-reviewed; 2020	Patients moderate to severe COVID-19. 100 assigned to favipravir 3200mf once followed by 1200mg a day for 14 days and 100 assigned to SOC	Mean age 49.7 ± 13, male 50%, hypertension 28.5%, diabetes 9%, COPD 5%, asthma %, CHD 6%,	NR	High for mortality and mechanical ventilation; high for symptom resolution, infection and adverse events Notes: Non-blinded study. Concealment of allocation probably inappropriate.





	Uncertai	Feb inty in potential benefits a	uxostat and harms. Further resea	arch is needed.	
Study; publication status	Patients and interventions analyzed	Comorbidities	Additional interventions	Risk of bias and study limitations	Interventions effects vs standard of care and GRADE certainty of the evidence
RCT					
Davoodi et al; ⁸⁴ peer-reviewed; 2020	Patients with moderate to severe COVID-19 infection. 30 assigned to febuxostat 80 mg per day and 30 assigned to HCQ	Mean age 57.7 ± 8.4, male 59%, hypertension NR%, diabetes 27.8%, chronic lung disease 1.9%	NR	High for mortality and invasive mechanical ventilation; high for symptom resolution, infection and adverse events Notes: Non-blinded study. Concealment of allocation probably inappropriate.	Mortality: No information Invasive mechanical ventilation: No information Symptom resolution or improvement: No information Symptomatic infection (prophylaxis studies): No information Adverse events: No information
	Uncertai	Flevi inty in potential benefits a	IXamine and harms. Further resea	arch is needed.	
Study; publication status	Patients and interventions analyzed	Comorbidities	Additional interventions	Risk of bias and study limitations	Interventions effects vs standard of care and GRADE certainty of the evidence
RCT					
Lenze et al; ⁸⁵ peer- reviewed; 2020	Patients with mild to moderate COVID-19. 80 assigned to fluvoxamine incremental dose to	Median age 45.5 ± 20.5, male 28.2%, hypertension 19.7%, diabetes 11%, asthma 17.1%, obesity 56.6%	NR	Low for mortality and mechanical ventilation; low for symptom resolution, infection and adverse events	Mortality: Very low certainty ⊕○○○ Invasive mechanical ventilation: Very





	100 mg three times a day for 15 days and 72 assigned to standard of care				low certainty OCC Symptom resolution or improvement: No information Symptomatic infection (prophylaxis studies): No information Adverse events: Very low certainty OCC
moderate certainty	oly does not reduce mort . When used prophylacti	cally in persons exposed t isk of bias and imprecision	ventilation nor significa o COVID-19 it may not s	tuine Intly improves time to symple significantly reduce the rise associated with a small incomplete of the symple study limitations	Interventions effects vs standard of care and GRADE
RCT					certainty of the evidence
CloroCOVID19 trial; ⁸⁶ Borba et al; peer-reviewed; 2020	Patients with severe COVID-19 infection. 41 assigned to chloroquine 600 mg twice a day for 10 days and 40 assigned to chloroquine 450 mg twice on day 1 followed by 450 mg once a day for 5 days	Mean age 51.1 ± 13.9, male 75.3%, hypertension 45.5%, diabetes 25.5%, chronic lung disease NR%, asthma 7.4%, coronary heart disease 17.9%, chronic kidney disease 7.4%, alcohol use disorder 27.5%, HIV 1.8%, tuberculosis 3.6%,	Azithromycin 100%, oseltamivir 89.7%	Low for mortality and invasive mechanical ventilation; low for symptom resolution, infection and adverse events	Mortality: RR 1.08 (95%CI 0.99 to 1.19); RD 1.3% (95%CI -0.2% to 3.2%); Moderate certainty ⊕⊕⊕○ Invasive mechanical ventilation: RR 1.05 (95%CI 0.9 to 1.22); RD 0.9% (95%CI - 1.7% to 3.8%); Moderate certainty
Huang et al; ⁸⁷	Patients with	Mean age 44 ± 21,	NR	High for mortality and	⊕⊕⊕⊜ Symptom



peer-reviewed; 2020	moderate to severe COVID-19 infection. 10 assigned to chloroquine 500 mg twice a day for 10 days and 12 assigned to lopinavir-Ritonavir 400/100 mg twice a day for 10 days	male 59.1%		invasive mechanical ventilation; high for symptom resolution, infection and adverse events Notes: Non-blinded study. Concealment of allocation probably inappropriate.	resolution or improvement: RR 1.05 (95%CI 0.94 to 1.18); RD 3% (95%CI -3.6% to 10.9%); Moderate certainty ⊕⊕⊕○ Symptomatic infection (prophylaxis studies): RR 0.9
RECOVERY - Hydroxychloroqui ne trial;88 Horby et al; preprint; 2020	critical COVID-19	Mean age 65.3 ± 15.3, male %, diabetes 26.9%, chronic lung disease 21.9%, asthma NR%, coronary heart disease 25.4%, chronic kidney disease 7.8%, HIV 0.4%	NR	Low for mortality and invasive mechanical ventilation; some concerns for symptom resolution, infection and adverse events Notes: Non-blinded study which might have introduced bias to symptoms and adverse events outcomes results.	(95%CI 0.73 to 1.1); RD -1.7% (95%CI - 4.7% to 1.7%); Low certainty ⊕⊕⊖⊖ Severe Adverse events: RR 1.1 (95%CI 0.77 to 1.57); RD 1% (95%CI -2.3% to 5.8%); Low certainty ⊕⊕⊖⊖
BCN PEP CoV-2 trial; ⁸⁹ Mitja et al; preprint; 2020	Patients exposed to COVID-19. 1116 assigned to hydroxychloroquine 800 mg once followed by 400 mg x once a day for 6 days and 1198 assigned to standard of care	-	NR	Some concerns for mortality and invasive mechanical ventilation; some concerns for symptom resolution, infection and adverse events Notes: Non-blinded study which might have introduced bias to symptoms and adverse events outcomes results. Significant number of patients excluded from analysis.	



	Τ	T		T
COVID-19 PEP trial; 90 Boulware et al; peer-reviewed; 2020	Patients exposed to COVID-19. 414 assigned to hydroxychloroquine 800 mg once followed by 600 mg daily for a total course of 5 days and 407 assigned to standard of care	Median age 40 ± 6.5, male 48.4%, hypertension 12.1%, diabetes 3.4%, asthma 7.6%, comorbidities 27.4%	NR	High for mortality and invasive mechanical ventilation; high for symptom resolution, infection and adverse events Notes: Significant loss of information that might have affected the study's results.
Cavalcanti et al trial, ⁹¹ Cavalcanti et al; peer- reviewed; 2020	Patients with moderate to severe COVID-19 infection. 159 assigned to hydroxychloroquine 400 mg twice a day for 7 days, 172 assigned to HCQ + AZT and 173 assigned to standard of care	Mean age 50.3 ± 14.6, male 58.3%, hypertension 38.8%, diabetes 19.1%, chronic lung disease 1.8%, asthma 16%, coronary heart disease 0.8%, chronic kidney disease 1.8%, cancer 2.9%, obesity 15.5%	Steroids 1.5%, ACE inhibitors 1.2%, ARBs 17.4%, NSAID 4.4%	Low for mortality and invasive mechanical ventilation; high for symptom resolution, infection and adverse events Notes: Non-blinded study which might have introduced bias to symptoms and adverse events outcomes results.
Kamran SM et al trial; ⁹² Kamran et al; preprint; 2020	Patients with mild COVID-19 infection. 349 assigned to hydroxychloroquine 400 mg twice a day once then 200 mg twice a day for 4 days and 151 assigned to standard of care	Mean age 36 ± 11.2, male 93.2%, diabetes 3%, comorbidities 7.6%	NR	High for symptom resolution, infection and adverse events Notes: Non-blinded study. Concealment of allocation probably inappropriate.
COVID-19 PET trial, ⁹³ Skipper et al; peer-reviewed; 2020	Patients with mild COVID-19 infection. 212 assigned to hydroxychloroquine 1400 mg once followed by 600 mg	Median age 40 ± 9, male 44%, hypertension 11%, diabetes 4%, chronic lung disease %, asthma 11%,	NR	Low for mortality and invasive mechanical ventilation; low for symptom resolution, infection and adverse events





	T	T	T	T
	once a day for 5 days and 211 assigned to standard of care			
BCN PEP CoV-2 trial; ⁹⁴ Mitja et al; preprint; 2020	Patients with mild COVID-19 infection. 136 assigned to hydroxychloroquine 800 mg once followed by 400 mg a day for 6 days and 157 assigned to standard of care	Mean age 41.6 ± 12.6, male 49%, comorbidities 53.2%	NR	High for symptom resolution, infection and adverse events Notes: Non-blinded study which might have introduced bias to symptoms and adverse events outcomes results.
Tang et al; peer-reviewed; 95 2020	Patients with mild to moderate COVID-19 infection. 75 assigned to hydroxychloroquine 1200 mg daily for three days followed by 800 mg daily to complete 7 days and 75 assigned to standard of care	Mean age 46.1 ± 14.7, male 54.7%, hypertension 6%, diabetes 14%, other comorbidities 31%	Steroids 7%, lopinavir-ritonavir 17%, umifenovir 47%, oseltamivir 11%, entecavir 1%, ATB 39%, ribavirin 47%	Low for mortality and invasive mechanical ventilation; high for symptom resolution, infection and adverse events Notes: Non-blinded study which might have introduced bias to symptoms and adverse events outcome results.
Chen et al; preprint; ⁹⁶ 2020	Patients with moderate COVID-19 infection. 31 assigned to hydroxychloroquine 200 mg twice a day for 5 days and 31 assigned to standard of care	Mean age 44 ± 15.3, male 46.8%,	ATB 100%, IVIG 100%, antivirals 100%	High for mortality and invasive mechanical ventilation; high for symptom resolution, infection and adverse events Notes: Non-blinded study. Concealment of allocation probably inappropriate.
Chen et al; ⁹⁷	Patients with	Mean age 47.4 ±	NR	High for mortality and





	T	T	T	T
preprint; 2020	moderate COVID-19 infection. 18 assigned to hydroxychloroquine 200 mg twice a day for 10 days, 18 assigned to chloroquine and 12 assigned to standard of care	14.46, male 45.8%, hypertension 16.7%, diabetes 18.7%		invasive mechanical ventilation; high for symptom resolution, infection and adverse events Notes: Non-blinded study. Concealment of allocation probably inappropriate.
Chen et al; ⁹⁸ preprint; 2020	Patients with mild to severe COVID-19 infection. 21 assigned to hydroxychloroquine 400 mg twice on day one followed by 200 mg twice a day for 6 days and 12 assigned to standard of care	Mean age 32.9 ± 10.7, male 57.6%	NR	High for mortality and invasive mechanical ventilation; high for symptom resolution, infection and adverse events Notes: Non-blinded study. Concealment of allocation probably inappropriate.
HC-nCoV trial; ⁹⁹ Jun et al; peer-reviewed; 2020	Patients with mild to severe COVID-19 infection. 15 assigned to hydroxychloroquine 400 mg once a day for 5 days and 15 assigned to standard of care	Mean age 48.6 ± 3.7, male 0.7%, hypertension 26.6%, diabetes 6.6%, chronic lung disease 3.3%	Lopinavir-ritonavir 6.6%, umifenovir 73.3%, IFN 100%	High for mortality and invasive mechanical ventilation; high for symptom resolution, infection and adverse events Notes: Non-blinded study. Concealment of allocation probably inappropriate.
Abd-Elsalam et al; ¹⁰⁰ peer- reviewed; 2020	Patients with mild to severe COVID-19 infection. 97 assigned to hydroxychloroquine 400 mg twice on day one followed by 200	Mean age 40.7 ± 19.3, male 58.8%, chronic kidney disease 3.1%, obesity 61.9%, comorbidities 14.3%, liver disease 1%	NR	High for mortality and invasive mechanical ventilation; high for symptom resolution, infection and adverse events





COVID-19 PREP trial, 101 Rajasingham et al; peer-reviewed; 2020	mg tablets twice daily for 15 days and 97 assigned to standard of care Patients exposed to COVID-19. 989 assigned to hydroxychloroquine 400 mg twice in one day followed by 400 mg once weekly for 12 weeks or 400 mg twice weekly for 12 weeks and 494 assigned to standard of care	Median age 41 ± 15, male 49%, hypertension 14%, asthma 10%	NR Steroids 10.2%	Notes: Non-blinded study. Concealment of allocation probably inappropriate. Low for infection and adverse events
TEACH trial; ¹⁰² Ulrich et al; peer-reviewed; 2020	Patients with mild to moderate COVID-19. 67 assigned to hydroxychloroquine 800 mg on day 1 followed by 200 mg twice a day for 2 to 5 days and 61 assigned to standard of care	male 59.4%, hypertension 57.8%,	Steroids 10.2%, remdesivir 0.8%, lopinavir-ritonavir 0.8%, azithromycin 23.4%, convalescent plasma 13.3%	High for mortality and invasive mechanical ventilation; high for symptom resolution, infection and adverse events Notes: Concealment of allocation probably inappropriate.
PrEP_COVID trial; ¹⁰³ Grau-Pujol et al; preprint; 2020	Patients exposed to COVID-19. 142 assigned to hydroxychloroquine 400 mg daily for four days followed by 400 mg weekly for 6 months and 127 assigned to standard of care	Median age 39 ± 20, male 26.8%, hypertension 1.8%, diabetes 0.4%, chronic lung disease 2.6%	NR	Low for mortality and invasive mechanical ventilation; low for symptom resolution, infection and adverse events
PATCH trial; ¹⁰⁴	Patients exposed to	Median age 33 ± 46,	NR	Low for mortality and





	T	T	T	I
Abella et al; peer- reviewed; 2020	COVID-19. 64 assigned to hydroxychloroquine 600 mg a day for 8 weeks and 61 assigned to standard of care	male 31%, hypertension 21%, diabetes 3%, asthma 17%		invasive mechanical ventilation; low for symptom resolution, infection and adverse events
WHO SOLIDARITY trial; 105 Pan et al; preprint; 2020	Patients with moderate to critical COVID-19. 947 assigned to hydroxychloroquine 800 mg once followed by 200 mg twice a day for 10 days and 906 assigned to standard of care	Age < 70 years 61%, male 62%, diabetes 25%, COPD 6%, asthma 5%, coronary heart disease 21%, chronic kidney disease %	Steroids 15.1%, convalescent plasma 0.5%, Anti IL6 2.1%	Low for mortality and invasive mechanical ventilation; some concerns for symptom resolution, infection and adverse events Notes: Non-blinded study which might have introduced bias to symptoms and adverse events outcomes results.
Davoodi et al; ⁸⁴ peer-reviewed; 2020	Patients with moderate to severe COVID-19 infection. 30 assigned to Febuxostat 80 mg per day and 30 assigned to hydroxychloroquine	Mean age 57.7 ± 8.4, male 59%, hypertension NR%, diabetes 27.8%, chronic lung disease 1.9%	NR	High for mortality and invasive mechanical ventilation; high for symptom resolution, infection and adverse events Notes: Non-blinded study. Concealment of allocation probably inappropriate.
COVID-19 PEP (University of Washington) trial; Barnabas et al; ¹⁰⁶ Abstract; 2020	Patients exposed to COVID-19. 381 assigned to hydroxychloroquine 400mg for three days followed by 200 mg for 11 days and 400 assigned to standard	Median age 39 ± 24, male 40%	NR	Low for symptom resolution, infection and adverse events





	T	<u> </u>	T	Τ
	of care			
PETAL trial; ¹⁰⁷ Self et al; peer- reviewed; 2020	Patients with moderate to severe COVID-19. 242 assigned to hydroxychloroquine 800 mg on day 1 followed for 200 mg twice a day for 5 days and 237 assigned to standard of care	Median age 58.5 ± 24.5, male 56%, hypertension 52.8%, diabetes 34.6%, COPD 8.1%, asthma %, coronary heart disease %, chronic kidney disease 8.8%,	Steroids 18.4%, remdesivir 21.7%, azithromycin 19%	Low for mortality and mechanical ventilation; low for symptom resolution, infection and adverse events
HAHPS trial; ¹⁰⁸ Brown et al; peer-reviewed; 2020	Patients with moderate to critical COVID-19. 42 assigned to hydroxychloroquine 800 mg once followed by 200 mg twice a day for 5 days and 43 assigned to azithromycin	Median age 55 ± 23, male 61%, diabetes 26%, coronary heart disease 11%, chronic kidney disease 9%, cerebrovascular disease 8%, cancer 2%	Steroids 15%, remdesivir 11%, lopinavir-ritonavir 1%, tocilizumab 24%, convalescent plasma 24%	High for mortality and mechanical ventilation; high for symptom resolution, infection and adverse events Notes: Non-blinded study. Co-interventions were not balanced between study arms
HYCOVID trial; ¹⁰⁹ Dubee et al; preprint; 2020	Patients with mild to moderate COVID-19. 124 assigned to hydroxychloroquine 800 mg once followed by 400 mg a day for 8 days and 123 assigned to standard of care	Median age 77 ± 28, male 48.4%, hypertension 53.4%, diabetes 17.3%, COPD 11.2%, cerebrovascular disease 17.3%, obesity 27.7%	Steroids 9.6%, lopinavir-ritonavir 1.2%, azithromycin 8.4%	Low for mortality and mechanical ventilation; low for symptom resolution, infection and adverse events
Q-PROTECT trial; ¹¹⁰ Omrani et al; peer-reviewed; 2020	Patients with mild COVID-19. 152 assigned to hydroxychloroquine 600 mg daily for 7 days and 152 assigned to hydroxychloroquine	Mean age 41 ± 16, male 98.4%,	NR	Low for mortality and mechanical ventilation; low for symptom resolution, infection and adverse events





	+ azithromycin							
$I catibant \ / \ i C1e/K$ Uncertainty in potential benefits and harms. Further research is needed.								
Study; publication status	Patients and interventions analyzed	Comorbidities	Additional interventions	Risk of bias and study limitations	Interventions effects vs standard of care and GRADE certainty of the evidence			
RCT								
Mansour et al; ¹¹¹ preprint; 2020	Patients with moderate to severe COVID-19 infection. 10 assigned to icatibant 30 mg every 8 hours for 4 days, and 10 assigned to iC1e/K	Mean age 51.6 ± 11.5, male 53.3%, hypertension 50%, diabetes 46.7%, asthma 3.3%, obesity 43.3%	NR	Low for mortality and invasive mechanical ventilation; high for symptom resolution, infection and adverse events Notes: Non-blinded study which might have introduced bias to symptoms and adverse events outcomes results.	Mortality: Very low certainty ⊕○○ Invasive mechanical ventilation: No information Symptom resolution or improvement: No information Symptomatic infection (prophylaxis studies): No information Adverse events: No information			
	Uncerta	I) inty in potential benefits a	FX-1 and harms. Further resea	arch is needed.				
Study; publication status	Patients and interventions analyzed	Comorbidities	Additional interventions	Risk of bias and study limitations	Interventions effects vs standard of care and GRADE certainty of the evidence			
RCT	RCT							
<u>Vlaar et al;</u> ¹¹² peer-reviewed;	Patients with severe COVID-19 infection.	Mean age 60 ± 9, male 73%, hypertension	NR	High for mortality and invasive mechanical	Mortality: Very low certainty ⊕○○			



2020	15 assigned to IFX-1 800 mg IV with a maximum of seven doses and 15 assigned to standard of care	30%, diabetes 27%, obesity 20%		ventilation; high for symptom resolution, infection and adverse events Notes: Non-blinded study. Concealment of allocation probably inappropriate.	Invasive mechanical ventilation: No information Symptom resolution or improvement: No information Symptomatic infection (prophylaxis studies): No information Adverse events: Very low certainty O		
	INM005 (polyclonal fragments of equine antibodies) Uncertainty in potential benefits and harms. Further research is needed.						
Study; publication status	Patients and interventions analyzed	Comorbidities	Additional interventions	Risk of bias and study limitations	Interventions effects vs standard of care and GRADE certainty of the evidence		
RCT	Į.	·	Į.	-			
Lopardo et al; Unpublished; 2020	Patients moderate to severe COVID-19. 118 assigned to INM005 4mg/kg in two doses on days 1 and 3 and 123 assigned to SOC	Mean age 53.8 ± 12.5, male 65.1%, comorbidities 80%	NR	Low for mortality and mechanical ventilation; low for symptom resolution, infection and adverse events	Mortality: Very low certainty ⊕○○○ Invasive mechanical ventilation: Very low certainty ⊕○○○ Symptom resolution or improvement: Very low certainty ⊕○○○ Symptomatic infection (prophylaxis studies): No		



					information Adverse events: RR 0.66 (95%CI 0.37 to 1.18); RD -3.5% (95%CI -6.4% to 1.8%); Low certainty ⊕⊕○○
		erferon alpha-2b inty in potential benefits a			
Study; publication status	Patients and interventions analyzed	Comorbidities	Additional interventions	Risk of bias and study limitations	Interventions effects vs standard of care and GRADE certainty of the evidence
RCT	•				
ESPERANZA trial; ¹¹³ Esquivel- Moynelo et al; preprint; 2020	Patients with mild to moderate COVID-19 infection. 30 assigned to interferon alpha-2b plus interferon gamma twice a week for two weeks (standard care) and 33 assigned to interferon alpha-2b three times a week (IM)	Median age 38 ± 63, male 54%, hypertension 22.2%, diabetes 4.7%, asthma 6.3%, coronary heart disease 6.3%, any comorbidities 50.8%	Hydroxychloroquine 100%, lopinavir-ritonavir 100%, antibiotics 100%	High for mortality and invasive mechanical ventilation; high for symptom resolution, infection and adverse events Notes: Non-blinded study. Concealment of allocation probably inappropriate.	Mortality: No information Invasive mechanical ventilation: No information Symptom resolution or improvement: No information Symptomatic infection (prophylaxis studies): No information Adverse events: No information





Interferon beta-1a IFN beta-1a probably does not reduce mortality nor invasive mechanical ventilation requirements. Inhaled interferon beta-1a may improve time to symptom resolution. Patients and Comorbidities Additional Risk of bias and Interventions Study: publication interventions interventions study limitations effects vs standard status of care and GRADE analyzed certainty of the evidence **RCT** Davoudi-Patients with severe Mean age 57.7 ± 15 , Steroids 53%, High for mortality and Monfared et al;¹¹⁴ COVID-19 infection. invasive mechanical male 54.3%, hydroxychloroquine Mortality: RR 1.04 preprint; 2020 42 assigned to hypertension 38.3%, 97.5%, azithromycin ventilation; high for (95%CI 0.88 to interferon beta-1a 44 diabetes 27.2%, 14.8%, ATB 81%, symptom resolution, 1.23); RD 0.6% chronic lung disease immunoglobulin infection and adverse μg subcutaneous, (95%CI -1.9% to 30.8% three times a week 1.2%, asthma 1.2%, events 3.7%); Moderate and 39 assigned to coronary heart disease certainty ⊕⊕⊕○ standard of care 28.4%, chronic kidney Notes: Non-blinded Invasive mechanical study. Concealment of disease 3.7%, cancer ventilation: RR 0.98 allocation probably 11.1% (95%CI 0.83 to inappropriate. 1.16); RD -0.3% (95%CI -2.9% to **WHO** Patients with age < 70 years 61%, Steroids 15.1%, Low for mortality and 2.8%); Moderate SOLIDARITY;105 moderate to critical convalescent plasma invasive mechanical male 62%, certainty ⊕⊕⊕○ Pan et al; preprint; COVID-19. 2050 hypertension %, 0.5%, Anti IL6 2.1% ventilation; some 2020 diabetes 25%, COPD assigned to concerns for symptom Symptom Interferon beta-1a 6%, asthma 5%, resolution, infection resolution or improvement: HR three doses over six coronary heart disease and adverse events 1.1 (95%CI 0.64 to days of 44µg and 21%, 1.87); RD 6% (95%CI 2050 assigned to Notes: Non-blinded -21.8% to 52.7%); standard of care study which might Very low certainty have introduced bias Θ to symptoms and adverse events **Symptomatic** infection outcomes results. (prophylaxis studies): No **COVIFERON** Patients with severe Mean age 69 ± 27 , Hydroxychloroquine Low for mortality and information trial;¹¹⁵ Darazam to critical COVID-19 100%, lopinavirmechanical ventilation: male 51.7%, et al; Preprint; infection. 20 hypertension 33.3%, ritonavir 100% high for symptom Adverse events: No 2020 assigned to diabetes 23.3%, CHD resolution, infection information





interferon beta-1a 44 | 16.3%, CKD 8.3%,

cancer 1.7%,

micrograms on days

and adverse events

	1, 3 and 6, 20 assigned to interferon beta-1b 0.25mg on days 1, 3 and 6 and 20 assigned to SOC			Notes: Non-blinded study which might have introduced bias to symptoms and adverse events outcomes results.	
Darazam et al; ¹¹⁶ Preprint; 2020	Patients severe to critical COVID-19. 85 assigned to interferon beta-1a 88 micrograms on days 1, 3 and 6 and 83 assigned to interferon beta-1a 44 micrograms on days 1, 3 and 6	male 61.9%, hypertension 37.3%, diabetes 26.8%, COPD 1.2%, asthma 1.8%, CHD 18.7%, CKD 8.3%, cerebrovascular	Steroids 1.1%, lopinavir-ritonavir 100%	Low for mortality and mechanical ventilation; High for symptom resolution, infection and adverse events Notes: Non-blinded study which might have introduced bias to symptoms and adverse events outcomes results.	
Monk P et al; ¹¹⁷ et al; peer-reviewed; 2020	Patients with mild to severe COVID-19. 48 assigned to Interferon beta-1a nebulized once a day for 15 days and 50 assigned to standard of care	Mean age 57.1 ± 13.2, male 59.2%, hypertension 54.7%, diabetes 22.6%, COPD 44.2%, asthma %, coronary heart disease 24.5%	NR	Low for mortality and mechanical ventilation; low for symptom resolution, infection and adverse events	Mortality: Very low certainty \oplus \bigcirc \bigcirc Invasive mechanical ventilation: Very low certainty \oplus \bigcirc \bigcirc Symptom resolution or improvement: HR 2.19 (95%CI 1.03 to 4.69); RD 26.4% (95%CI 1.1% to 38.1%); Low certainty \oplus \bigcirc \bigcirc Symptomatic infection (prophylaxis studies): No information Adverse events: Very low certainty



					⊕000		
Interferon beta-1b Uncertainty in potential benefits and harms. Further research is needed.							
Study; publication status	Patients and interventions analyzed	Comorbidities	Additional interventions	Risk of bias and study limitations	Interventions effects vs standard of care and GRADE certainty of the evidence		
RCT							
Rahmani et al; ¹¹⁸ peer-reviewed; 2020	Patients with severe COVID-19. 33 assigned to Interferon beta-1b 250 mcg subcutaneously every other day for two consecutive weeks and 33 assigned to standard of care	Median age 60 ± 10.5, male 59%, hypertension 40.9%, diabetes 31.8%, chronic lung disease 4.5%, asthma NR%, coronary heart disease 30.3%, chronic kidney disease NR%, cerebrovascular disease NR%, immunosuppression NR%, cancer 3%, obesity NR%	Steroids 21.2%, ATB 51.5%, antivirals 100%	High for mortality and invasive mechanical ventilation; high for symptom resolution, infection and adverse events Notes: Non-blinded study. Concealment of allocation probably inappropriate.	Mortality: Very low certainty ① ○ ○ ○ Invasive mechanical ventilation: Very low certainty ② ○ ○ ○ ○ ○ ○ ○ ○ ○ ○ ○ ○ ○ ○ ○ ○ ○ ○		
COVIFERON trial; ¹¹⁵ Darazam et al; Preprint; 2020	Patients with severe to critical COVID-19 infection. 20 assigned to interferon beta-1a 44 micrograms on days 1, 3 and 6, 20 assigned to interferon beta-1b 0.25mg on days 1, 3 and 6 and 20 assigned to SOC	Mean age 69 ± 27, male 51.7%, hypertension 33.3%, diabetes 23.3%, CHD 16.3%, CKD 8.3%, cancer 1.7%,	Hydroxychloroquine 100%, lopinavir- ritonavir 100%	Low for mortality and mechanical ventilation; high for symptom resolution, infection and adverse events Notes: Non-blinded study which might have introduced bias to symptoms and adverse events outcomes results.	Symptomatic infection (prophylaxis studies): No information Adverse events: No information		

	Interferon kappa plus TFF2 Uncertainty in potential benefits and harms. Further research is needed.						
Study; publication status	Patients and interventions analyzed	Comorbidities	Additional interventions	Risk of bias and study limitations	Interventions effects vs standard of care and GRADE certainty of the evidence		
RCT							
Fu et al; ¹¹⁹ peer-reviewed; 2020		Mean age 35.2 ± 11.2, male 63.7%, hypertension 5%, diabetes 3.7%	NR	High for mortality and invasive mechanical ventilation; high for symptom resolution, infection and adverse events Notes: Non-blinded study. Concealment of allocation probably inappropriate.	Mortality: Very low certainty ⊕○○ Invasive mechanical ventilation: No information Symptom resolution or improvement: No information Symptomatic infection (prophylaxis studies): No information Adverse events: Very low certainty ⊕○○○		
	Uncerta	Itoli inty in potential benefits a	izumab and harms. Further rese	arch is needed.			
Study; publication status	Patients and interventions analyzed	Comorbidities	Additional interventions	Risk of bias and study limitations	Interventions effects vs standard of care and GRADE certainty of the evidence		
RCT							
ITOLI-C19-02-I-00 trial; Kumar et al; ¹²⁰ preprint; 2020	COVID-19. 20	Mean age 49 ± 13, male 86.6%, hypertension 20%,	Nr	High for mortality and mechanical ventilation; high for symptom resolution, infection	Mortality: Very low certainty ⊕○○		





	once followed by 0.8 mg/kg weekly and 10 assigned to standard of care	Iver	rmectin	and adverse events Notes: Non-blinded study. Concealment of allocation probably inappropriate.	ventilation: Very low certainty ⊕○○○ Symptom resolution or improvement: No information Symptomatic infection (prophylaxis studies): No information Adverse events: Very low certainty ⊕○○○
	Uncerta	inty in potential benefits a		arch is needed.	
Study; publication status	Patients and interventions analyzed	Comorbidities	Additional interventions	Risk of bias and study limitations	Interventions effects vs standard of care and GRADE certainty of the evidence
RCT					
Zagazig University trial; ¹²¹ Shouman et al; Other; 2020	Patients exposed to COVID-19. 203 assigned to ivermectin 15 to 24 mg and 101 assigned to standard of care	Mean age 38.72 ± 15.94, male 51.3%, hypertension 10.2%, diabetes 8.1%, CKD 1%, asthma 2.7%	NR	High for mortality and invasive mechanical ventilation; high for symptom resolution, infection and adverse events Notes: Non-blinded study. Concealment of allocation probably	Mortality: RR 0.26 (95%CI 0.14 to 0.49); RD -11.8% (95%CI -8.1% to -13.8%); Very low certainty ⊕○○○ Invasive mechanical ventilation: RR 0.20 (95%CI 0.02 to 1.72); RD 13.8% (95%CI -17% to
Chowdhury et al; ¹²² preprint; 2020	Patients with mild to moderate COVID-19. 60 assigned to ivermectin plus	Mean age 33.9 ± 14.1, male 72.4%	NR	High for mortality and invasive mechanical ventilation; high for symptom resolution,	12.5%); Very low certainty $\oplus \bigcirc \bigcirc$ Symptom resolution or improvement: RR



	T	1	1		
	doxycycline 200 µgm/kg single dose + 100 mg BID for 10days and 56 assigned to hydroxychloroquine plus azithromycin			infection and adverse events Notes: Non-blinded study. Concealment of allocation probably inappropriate.	1.26 (95%CI 1.05 to 1.52); RD 15.7% (95%CI 3% to 31.5%); Very low certainty ⊕○○○ Symptomatic infection
Podder et al; ¹²³ peer-reviewed; 2020	Patients with mild to moderate COVID-19. 32 assigned to ivermectin 200 µgm/kg once and 30 assigned to standard of care	Mean age 39.16 ± 12.07, male 71%	NR	High for mortality and invasive mechanical ventilation; high for symptom resolution, infection and adverse events Notes: Non-blinded study. Concealment of allocation probably inappropriate.	(prophylaxis studies):RR 0.14 (95%CI 0.09 to 0.21); RD -15% (95%CI -13.7% to - 15.8%); Very low certainty ⊕○○ Adverse events: RR 3.02 (95%CI 0.34 to 26.5); RD 20.6% (95%CI -6.7% to 89.8%); Very low certainty ⊕○○
Hashim HA et a (Alkarkh Health Directorate- Baghdad) trial; ¹²⁴ Hashim et al; preprint; 2020	Patients with mild to critical COVID-19. 70 assigned to Ivermectin plus doxycycline 200 µgm/kg two or three doses + 100 mg twice a day for 5 to 10 days and 70 assigned to standard of care	Mean age 48.7 ± 8.6, male %	Steroids 100%, azithromycin 100%,	High for mortality and mechanical ventilation; high for symptom resolution, infection and adverse events Notes: Non-blinded study. Concealment of allocation probably inappropriate.	
Mahmud et al; NCT04523831; Other; 2020		Mean age 39.6 ± 13.2, male 58.8%,	NR	High for mortality and mechanical ventilation; high for symptom resolution, infection and adverse events Notes: Concealment of allocation probably inappropriate.	
Elgazzar et al	Patients mild to	Mean age 55.2 ± 19.8,	NR	High for mortality and	





(mild); ¹²⁵ preprint; 2020	moderate COVID-19. 100 assigned to ivermectin 400 µgm/kg once for 4 days and 100 assigned to hydroxychloroquine	male 69.5%, hypertension 11.5%, diabetes 14.5%, COPD %, asthma 5.5%, coronary heart disease 4%, chronic kidney disease %		mechanical ventilation; high for symptom resolution, infection and adverse events Notes: Non-blinded study. Concealment of allocation probably inappropriate.
Elgazzar et al (severe); ¹²⁵ preprint; 2020	Patients with severe COVID-19. 100 assigned to ivermectin 400 µgm/kg once for 4 days and 100 assigned to hydroxychloroquine	Mean age 58.9 ± 19.5, male 71%, hypertension 16%, diabetes 20%, COPD %, asthma 13%, coronary heart disease 7.5%	NR	High for mortality and mechanical ventilation; high for symptom resolution, infection and adverse events Notes: Non-blinded study. Concealment of allocation probably inappropriate.
Elgazzar et al (prophylaxis); ¹²⁵ preprint; 2020	Patients exposed to COVID-19. 100 assigned to ivermectin 400 µgm/kg twice (second dose after one week) and 100 assigned to standard of care	NR	NR	High for mortality and mechanical ventilation; high for symptom resolution, infection and adverse events Notes: Non-blinded study. Concealment of allocation probably inappropriate.
Krolewiecki et al; ¹²⁶ preprint; 2020	Patients with moderate to severe COVID-19. 20 assigned to ivermectin 0.6 mg/kg for 5 days and 12 assigned to standard of care	Mean age 40.2 ± 12, male 55.5%, hypertension 13.3%, diabetes 15.5%, COPD 11.1%	NR	Low for mortality and mechanical ventilation; high for symptom resolution, infection and adverse events Notes: Non-blinded study which might have introduced bias to symptoms and





				adverse events
Niaee et al; ¹²⁷	Patients with mild to	Median age 67 ± 22,	NR	outcomes results. Some concerns for
preprint; 2020	severe COVID-19. 120 assigned to Ivermectin 200-800 microg/kg and 60 assigned to standard of care	male 50%		mortality and mechanical ventilation; Some concerns for symptom resolution, infection and adverse events Notes: Concealment of
				allocation possibly inappropriate.
Ahmed et al; ¹²⁸ peer-reviewed; 2020	Patients with mild COVID-19. 55 assigned to ivermectin 12 mg a day for 5 days +/- doxycicline and 23 assigned to standard of care	Mean age 42 , male 46%,	NR	High for mortality and mechanical ventilation; high for symptom resolution, infection and adverse events Notes: Concealment of allocation probably inappropriate.
SAINT trial; ¹²⁹ Chaccour et al; Peer reviewed; 2020	Patients Mild (early within 3 days of onset) COVID-19. 12 assigned to ivermectin 400 microg/kg and 12 assigned to SOC	Median age 26 ± 36, male 50%,	NR	Low for mortality and mechanical ventilation; low for symptom resolution, infection and adverse events
Cachar et al; ¹³⁰ peer-reviewed; 2020	19. 25 assigned to ivermectin 36mg	Mean age 40.6 ± 17, male 62%, hypertension 26%, diabetes 40%, obesity 12%	NR	High for mortality and mechanical ventilation; High for symptom resolution, infection and adverse events Notes: Non-blinded study. Concealment of





				inappropriate.
Babalola et al; ¹³¹ Preprint; 2020	Patients mild to severe COVID-19. 42 assigned to ivermectin 12 to 24mg a week for 2 weeks and 20 assigned to lopinavir- ritonavir	Mean age 44.1 ± 14.7, male 69.4%, hypertension 14.5%, diabetes 3.2%,	Steroids 3.2%	High for mortality and mechanical ventilation; High for symptom resolution, infection and adverse events Notes: Concealment of allocation and blinding probably inappropriate.
Kirti et al; ¹³² Preprint; 2020	Patients mild to moderate COVID-19. 55 assigned to ivermectin 24mg divided in two doses and 57 assigned to SOC	Mean age 52.5 ± 14.7, male 72.3%, hypertension 34.8%, diabetes 35.7%, COPD 0.9%, asthma 0.9%, CHD 8.9%, CKD 2.7%, cerebrovascular disease 0%, cancer 5.4%, obesity %	Steroids 100%, remdesivir 20.5%, hydroxychloroquine 100%, tocilizumab 6.3%, convalescent plasma 13.4%	Low for mortality and mechanical ventilation; low for symptom resolution, infection and adverse events
IVERCAR-TUC trial; NCT04701710 Peral de Bruno et al; Other; 2020	Patients exposed to COVID-19. 117 assigned to ivermectin + iotacarrageenan 12mg a week + 6 sprays a day for 4 weeks and 117 assigned to SOC	Mean age 39 ± 8.4, male 46.2%	NR	High for mortality and mechanical ventilation; high for symptom resolution, infection and adverse events Notes: Non-blinded study. Concealment of allocation probably inappropriate.
Mohan et al; ¹³³ Unpublished; 2020	Patients mild to moderate COVID-19 assigned to Ivermectin 0.2-0.4 mg/kg once or SOC	NR	NR	High for mortality and mechanical ventilation; High for symptom resolution, infection and adverse events Notes: Non-blinded study. Concealment of allocation probably





	T			T
				inappropriate.
Rezai et al; ¹³³ Unpublished; 2020	Patients moderate to severe COVID-19 assigned to Ivermectin 0.2 mg/kg once or SOC	NR	NR	Low for mortality and mechanical ventilation; low for symptom resolution, infection and adverse events
Spoorthi et al; ¹³³ Unpublished; 2020	Patients mild to moderate COVID-19 assigned to Ivermectin 0.2 mg/kg once or SOC	NR	NR	High for mortality and mechanical ventilation; high for symptom resolution, infection and adverse events Notes: Non-blinded study. Concealment of allocation probably inappropriate.
Raad et al; ¹³³ Unpublished; 2020	Patients mild COVID- 19. 100 assigned to Ivermectin 0.2 mg/kg once and assigned to SOC	NR	NR	High for mortality and mechanical ventilation; high for symptom resolution, infection and adverse events Notes: Concealment of allocation probably inappropriate.
Asghar et al; ¹³³ Unpublished; 2020	Patients mild to moderate COVID-19. 100 assigned to Ivermectin 0.2 mg/kg once and assigned to SOC	NR	NR	High for mortality and mechanical ventilation; high for symptom resolution, infection and adverse events Notes: Non-blinded study. Concealment of allocation probably inappropriate.

Okumus et al; NCT04646109; 2020	Patients severe COVID-19. 30 assigned to Ivermectin 0.2 mg/kg for 5 days and 30 assigned to SOC	NR	NR	High for mortality and mechanical ventilation; high for symptom resolution, infection and adverse events Notes: Non-blinded study. Concealment of allocation probably inappropriate.	
		Intravenous imminty in potential benefits a			
Study; publication status	Patients and interventions analyzed	Comorbidities	Additional interventions	Risk of bias and study limitations	Interventions effects vs standard of care and GRADE certainty of the evidence
RCT	•				
Sakoulas et al; ¹³⁴ preprint; 2020	Patients with severe COVID-19 infection. 16 assigned to IVIG 0.5 g/kg/day for 3 days and 17 assigned to standard of care	Mean age 54 ± NR, male 60.6%, hypertension 33.3%, diabetes 36.3%, chronic lung disease 12%, coronary heart disease 3%, chronic kidney disease 3%, immunosuppression 3%	Steroids 78.7%, remdesivir 51.5%, convalescent plasma 15.2%	High for mortality and invasive mechanical ventilation; high for symptom resolution, infection and adverse events Notes: Non-blinded study. Concealment of allocation probably inappropriate.	Mortality: Very low certainty (1) (2) (1) (1) (2) (2) (2) (2) (2) (2) (2) (2) (2) (2
Gharebaghi et al; 135 preprint; 2020	Patients with severe to critical COVID-19. 30 assigned to IVIG 5 gr a day for 3 days and 29 assigned to standard of care	Mean age 56 ± 16, male 69.5%, hypertension 22%, diabetes 27.1%, chronic lung disease 3.3%,	NR	Some concerns for mortality and invasive mechanical ventilation; some concerns for symptom resolution, infection and adverse events Notes: Concealment of	Symptomatic infection (prophylaxis studies): No information Adverse events: Very Low certainty



Tabarsi et al; ¹³⁶ peer-reviewed; 2020	Patients with severe COVID-19. 52 assigned to IVIG 400 mg/Kg daily for three doses and 32 assigned to standard of care	Mean age 53 ± 13, male 77.4%, hypertension 20.2%, diabetes 21.4%, COPD 1.2%, asthma %, coronary heart disease %, chronic kidney disease 4.7%, cancer 1.2%,	NR	allocation probably inappropriate. High for mortality and mechanical ventilation; high for symptom resolution, infection and adverse events Notes: Non-blinded study. Concealment of allocation probably inappropriate.	
	Uncerta	Leflu inty in potential benefits a	inomide and harms. Further resea	arch is needed.	
Study; publication status	Patients and interventions analyzed	Comorbidities	Additional interventions	Risk of bias and study limitations	Interventions effects vs standard of care and GRADE certainty of the evidence
RCT					
Hu et al; ¹³⁷ peer-reviewed; 2020	Patients with mild to critical COVID-19 infection. 5 assigned to Leflunomide 50mg every 12hs (three doses) followed by 20 mg a day for 10 days and 5 assigned to standard of care	Mean age 52.5 ± 11.5, male 30%, hypertension 60%, chronic lung disease 10%	Umifenovir 100%	High for mortality and invasive mechanical ventilation; high for symptom resolution, infection and adverse events Notes: Non-blinded study. Concealment of allocation probably inappropriate.	Mortality: No information Invasive mechanical ventilation: No information Symptom resolution or improvement: No information
Wang et al; ¹³⁸ peer-reviewed; 2020	Patients with moderate to severe COVID-19. 24 assigned to Leflunomide 100 mg on the first day followed by 20 mg a	21.5, male 50%,	Steroids 34.1%, hydroxychloroquine 56.8%, lopinavir- ritonavir 11.4%, umifenovir 75%, IVIG 20.4%, ATB 63.6%, IFN 100%	High for mortality and invasive mechanical ventilation; high for symptom resolution, infection and adverse events	Symptomatic infection (prophylaxis studies): No information Adverse events: No information





	day for 8 days and 24 assigned to standard of care			Notes: Non-blinded study. Concealment of allocation probably inappropriate.	
	Uncerta	Levinty in potential benefits a	amisole and harms. Further rese	arch is needed.	
Study; publication status	Patients and interventions analyzed	Comorbidities	Additional interventions	Risk of bias and study limitations	Interventions effects vs standard of care and GRADE certainty of the evidence
RCT	•				
Roostaei et al; ¹³⁹ Preprint; 2020	Patients mild to moderate COVID-19. 25 assigned to levamisole 150mg a day for 3 days and 25 assigned to SOC	Mean age 36.6 ± 13.7, male 60%,	Hydroxychloroquine 100%,	High for mortality and mechanical ventilation; High for symptom resolution, infection and adverse events Notes: Concealment of allocation probably inappropriate.	Mortality: No information Invasive mechanical ventilation: No information Symptom resolution or improvement: Mortality: Very low certainty ⊕○○○ Symptomatic infection (prophylaxis studies): No information
					Adverse events: No information



	Uncertai	Ling	comycin and harms. Further resea	arch is needed.	
Study; publication status	Patients and interventions analyzed	Comorbidities	Additional interventions	Risk of bias and study limitations	Interventions effects vs standard of care and GRADE certainty of the evidence
RCT					
Guvenmez et al; ³⁶ peer-reviewed; 2020	Patients with moderate COVID-19 infection. 12 assigned to lincomycin 600 mg twice a day for 5 days and 12 assigned to azithromycin 500 mg on first day followed by 250 mg a day for 5 days	Mean age 58.7 ± 16, male 70.8%,	NR	High for mortality and invasive mechanical ventilation; high for symptom resolution, infection and adverse events Notes: Non-blinded study. Concealment of allocation probably inappropriate.	Mortality: No information Invasive mechanical ventilation: No information Symptom resolution or improvement: No information Symptomatic infection (prophylaxis studies): No information Adverse events: No information
Lopinavir-ritonavi	r probably does not redu increase in severe adver	ice mortality with modera	ir-Ritonavir ate certainty. Lopinavir- ertainty is low because o	ritonavir may not be assoc f risk of bias and imprecisi	iated with a significant on.
Study; publication status	Patients and interventions analyzed	Comorbidities	Additional interventions	Risk of bias and study limitations	Interventions effects vs standard of care and GRADE certainty of the evidence
RCT					
LOTUS China trial; ¹⁴⁰ Cao et al; peer-reviewed; 2020	Patients with severe to critical COVID-19 infection. 99 assigned to	Median age 58 ± 9.5, male 60.3%, Diabetes 11.6%, disease 6.5%, cancer 3%	Steroids 33.7%, remdesivir NR%, IFN 11.1%, ATB 95%	Low for mortality and invasive mechanical ventilation; High for symptom resolution,	Mortality: RR 1.02 (95%CI 0.92 to 1.22); RD 0.3% (95%CI -1.3% to





	Lopinavir-Ritonavir			infection and adverse	1.9%); Moderate
	400/100 mg daily for 14 days and 100			events	certainty ⊕⊕⊕○
	assigned to standard of care			Notes: Non-blinded study which might have introduced bias to symptoms and adverse events outcomes results.	Invasive mechanical ventilation: RR 1.07 (95%CI 0.98 to 1.17); RD 1.2% (95%CI -0.3% to 2.9%); High certainty ⊕⊕⊕⊕
ELACOI trial; ¹⁴¹ Li et al; peer- reviewed; 2020	Patients with moderate to severe COVID-19 infection. 34 assigned to Lopinavir-Ritonavir 200/50 mg twice daily for 7-14 days, 35 assigned to Umifenovir and 17 assigned to standard of care	Mean age 49.4 ± 14.7, male 41.7%	Steroids 12.5%, intravenous immunoglobulin 6.3%	Low for mortality and invasive mechanical ventilation; High for symptom resolution, infection and adverse events Notes: Non-blinded study which might have introduced bias to symptoms and adverse events outcomes results.	Symptom resolution or improvement: RR 1.03 (95%CI 0.92 to 1.15); RD 1.8% (95%CI -4.8% to 9%); Moderate certainty ⊕⊕⊕○ Symptomatic infection (prophylaxis studies): No information Severe Adverse
RECOVERY - Lopinavir-ritonavir trial, ¹⁴² Horby et al; other; 2020	Patients with mild to critical COVID-19 infection. 1616 assigned to lopinavirritonavir 400/100 mg twice a day for 10 days and 3424 assigned to standard of care	Mean age 66.2 ± 15.9, male 60.5%, diabetes 27.5%, chronic lung disease 23.5%, coronary heart disease 26%	NR	Low for mortality and invasive mechanical ventilation; some concerns for symptom resolution, infection and adverse events Notes: Non-blinded study which might have introduced bias to symptoms and adverse events outcomes results.	events: RR 0.6 (95%CI 0.37 to 0.98); RD -4.1% (95%CI -6.5% to - 0.2%); Low certainty $\oplus \oplus \bigcirc$
Huang et al; peer- reviewed; ⁸⁷ 2020	Patients with moderate to severe COVID-19 infection. 10 assigned to CQ	Mean age 44 ± 21, male 59.1%	NR	High for mortality and invasive mechanical ventilation; high for symptom resolution,	





	500 mg twice a day			infection and adverse
	for 10 days and 12			events
	assigned to lopinavir- ritonavir 400/100 mg twice a day for 10 days			Notes: Non-blinded study. Concealment of allocation probably inappropriate.
Zheng et al;	Patients with	Median age 44.5 ± NR,	NR	High for mortality and
	moderate to severe COVID-19 infection. 30 assigned to novaferon 40 microg twice a day (inh), 30 assigned to novaferon plus lopinavir-Ritonavir 40 microg twice a day (inh) + 400/100 mg a day and 29 assigned to lopinavir-Ritonavir	male 47.1%		invasive mechanical ventilation; High for symptom resolution, infection and adverse events Notes: Non-blinded study. Concealment of allocation probably inappropriate.
preprint; ¹⁴⁴ 2020	Patients with mild to moderate COVID-19 infection. 33 assigned to ribavirin 2gr IV loading dose followed by orally 400-600 mg every 8 hs for 14 days, 36 assigned to lopinavirritonavir and 32 assigned to Ribavirin plus Lopinavir-Ritonavir	Mean age 42.5 ± 11.5, male 45.5%	NR	High for mortality and invasive mechanical ventilation; high for symptom resolution, infection and adverse events Notes: Non-blinded study. Concealment of allocation probably inappropriate.
trial; ¹⁰⁵ Pan et al; preprint; 2020	Patients with moderate to critical COVID-19. 1399 assigned to lopinavirritonavir 200/50 mg twice a day for 14	Age 61% < 70 years, male 62%, diabetes 25%, COPD 6%, asthma 5%, coronary heart disease 21%	Steroids 15.1%, convalescent plasma 0.5%, Anti IL6 2.1%	Low for mortality and invasive mechanical ventilation; some concerns for symptom resolution, infection and adverse events





		ı	T	1	
	days and 1372 assigned to standard of care			Notes: Non-blinded study which might have introduced bias to symptoms and adverse events outcomes results.	
		lesenchymal ster			
Study; publication status	Patients and interventions analyzed	Comorbidities	Additional interventions	Risk of bias and study limitations	Interventions effects vs standard of care and GRADE certainty of the evidence
RCT					
Shu et al; ¹⁴⁵ peer-reviewed; 2020	Patients with severe COVID-19 infection. 12 assigned to mesenchymal stem cell 2 × 10^6 cells/kg one infusion and 29 assigned to standard of care	Median age 61 ± 10, male 58.5%, hypertension 22%, diabetes 19.5%	Steroids 100%, antibiotics 87.8%, antivirals 100%	High for mortality and invasive mechanical ventilation; high for symptom resolution, infection and adverse events Notes: Non-blinded study. Concealment of allocation probably inappropriate.	Mortality: Very low certainty ⊕○○○ Invasive mechanical ventilation: No information Symptom resolution or
Shi et al; ¹⁴⁶ preprint; 2020	Patients with severe COVID-19. 65 assigned to mesenchymal stem cell three infusions with 4.0×107 cells each and 35 assigned to standard of care	Mean age 60.3 ± 8.4, male 56%, hypertension 27%, diabetes 17%, COPD 2%	Steroids 22%	Low for mortality and mechanical ventilation	improvement: Very low certainty One of the control
Lanzoni et al; ¹⁴⁷ preprint; 2020	Patients with severe to critical COVID-19. 12 assigned to mesenchymal stem	Mean age 58.7 ± 17.5, male 54.1%, hypertension 66.7%, diabetes 45.8%,	Steroids 90.4%, remdesivir 66.7%, hydroxychloroquine 12.5%, tocilizumab	High for mortality and mechanical ventilation; high for symptom resolution, infection	Adverse events: No information





	cell 100±20 x106 UC- MSC twice and 12 assigned to standard of care	coronary heart disease 12.5%, , cancer 4.2%, obesity 66.6%	20.8%, convalescent plasma 29.1%	and adverse events Notes: Concealment of allocation probably inappropriate.	
	Uncerta	Moln inty in potential benefits a	upiravir	arch is needed.	
Study; publication status	Patients and interventions analyzed	Comorbidities	Additional interventions	Risk of bias and study limitations	Interventions effects vs standard of care and GRADE certainty of the evidence
RCT				•	
Painter et al; ¹⁴⁸ Preprint; 2020	Patients mild to moderate COVID-19. 64 assigned to Molnupiravir 80 to 1600mg twice a day for 5.5 days	Mean age 39.6 ± 39, male 82.8%,	NR	Low for adverse events	Mortality: No information Invasive mechanical ventilation: No information Symptom resolution or improvement: No information Symptomatic infection (prophylaxis studies): No information Adverse events: Very low certainty ⊕○○○

	Uncerta	Mouthwash (hy inty in potential benefits a	ydrogen peroxic and harms. Further resea		
Study; publication status	Patients and interventions analyzed	Comorbidities	Additional interventions	Risk of bias and study limitations	Interventions effects vs standard of care and GRADE certainty of the evidence
RCT					
Mukhtar et al; ¹⁴⁹ preprint ; 2020	Patients with mild to critical COVID-19. 46 assigned to mouthwash with hydrogen peroxide 2% and chlorhexidine gluconate mixed solution three times a day and 46 assigned to standard of care	Mean age 49, male 78.2%, hypertension 37%, diabetes 41.3%, coronary heart disease 6.5%, chronic kidney disease 12%, c obesity 31.5%	Steroids 53.2%, remdesivir 26%, hydroxychloroquine 21.7%, lopinavirritonavir 54.3%, azithromycin 57.6%, convalescent plasma 13%	High for mortality and mechanical ventilation; high for symptom resolution, infection and adverse events Notes: Non-blinded study. Concealment of allocation probably inappropriate.	Mortality: Very low certainty ⊕○○ Invasive mechanical ventilation: Very low certainty ⊕○○○ Symptom resolution or improvement: Very low certainty ⊕○○○ Symptomatic infection (prophylaxis studies): No information Adverse events: No information
		thwash (povidon inty in potential benefits a			
Study; publication status	Patients and interventions analyzed	Comorbidities	Additional interventions	Risk of bias and study limitations	Interventions effects vs standard of care and GRADE certainty of the evidence
RCT					
GARGLES trial; ¹⁵⁰ Mohamed et al; preprint; 2020	Patients with COVID- 19. 10 assigned to mouthwash with	Median age 28.9 ± nr, male 80%	NR	High for mortality and mechanical ventilation; high for symptom	Mortality: No information





	povidone iodine or essential oils 3 times a day and 10 assigned to mouthwash with water or no mouthwash			resolution, infection and adverse events Notes: Non-blinded study. Concealment of allocation probably inappropriate.	Invasive mechanical ventilation: No information Symptom resolution or improvement: No information Symptomatic infection (prophylaxis studies): No information Adverse events: No information
	Uncerta	N-acet inty in potential benefits a	ylcysteine and harms. Further resea	arch is needed.	
Study; publication status	Patients and interventions analyzed	Comorbidities	Additional interventions	Risk of bias and study limitations	Interventions effects vs standard of care and GRADE certainty of the evidence
RCT					
de Alencar et al; ¹⁵¹ peer-reviewed; 2020	Patients with severe COVID-19. 68 assigned to NAC 21 gr once and 67 assigned to standard of care	Mean age 58.5 ± 22.5, male 59.2%, hypertension 46.6%, diabetes 37.7%, cancer 12.6%,	NR	Low for mortality and invasive mechanical ventilation; low for symptom resolution, infection and adverse events	Mortality: Very low certainty O Invasive mechanical ventilation: Very low certainty O Symptom resolution or improvement: No information Symptomatic infection (prophylaxis studies): No information



					Adverse events: Very Low certainty
	Uncertai	Nasal hypeinty in potential benefits a	ertonic saline	search is needed.	
Study; publication status	Patients and interventions analyzed	Comorbidities	Additional interventions	Risk of bias and study limitations	Interventions effects vs standard of care and GRADE certainty of the evidence
RCT					
Kimura et al; ¹⁵² peer-reviewed; 2020	moderate COVID-19. 14 assigned to nasal	Mean age 37.9 ± 15.7, male 53.3%, hypertension 24.4%, diabetes 6.6%, chronic lung disease 15.5%, coronary heart disease 4.4%,	NR	High for mortality and invasive mechanical ventilation; high for symptom resolution, infection and adverse events Notes: Non-blinded study. Concealment of allocation probably inappropriate.	Mortality: No information Invasive mechanical ventilation: No information Symptom resolution or improvement: Very low certainty ①○○○
					Symptomatic infection (prophylaxis studies): No information Adverse events: No information

	Uncerta	Nitaz inty in potential benefits a	zoxanide and harms. Further r	esearch is needed.	
Study; publication status	Patients and interventions analyzed	Comorbidities	Additional interventions	Risk of bias and study limitations	Interventions effects vs standard of care and GRADE certainty of the evidence
RCT					
SARITA-2 trial; ¹⁵³ Rocco et al; preprint; 2020	Patients mild COVID- 19. 194 assigned to nitazoxanide 500 mg three times a day for 5 days and 198 assigned to standard of care	Age range 18 - 77 , male 47%, comorbidities 13.2%	NR	Low for mortality and mechanical ventilation; high for symptom resolution, infection and adverse events Notes: Non-blinded study which might have introduced bias to symptoms and adverse events outcomes results. Significant lost to follow up.	Mortality: No information Invasive mechanical ventilation: No information Symptom resolution or improvement: Very low certainty Symptomatic infection (prophylaxis studies): No information Adverse events: No information
	Uncerta	${f Nov}$ inty in potential benefits a	v aferon and harms. Further r	esearch is needed.	
Study; publication status	Patients and interventions analyzed	Comorbidities	Additional interventions	Risk of bias and study limitations	Interventions effects vs standard of care and GRADE certainty of the evidence
RCT					
Zheng et al; ¹⁴³ preprint; 2020	Patients with moderate to severe COVID-19 infection. 30 assigned to	Median age 44.5 ± NR, male 47.1%	NR	High for mortality and invasive mechanical ventilation; high for symptom resolution,	Mortality: No information





	novaferon 40 microg twice a day (inh), 30 assigned to novaferon plus lopinavir-Ritonavir 40 microg twice a day (inh) + 400/100 mg a day and 29 assigned to lopinavir-Ritonavir			infection and adverse events Notes: Non-blinded study. Concealment of allocation probably inappropriate.	ventilation: No information Symptom resolution or improvement: No information Symptomatic infection (prophylaxis studies): No information Adverse events: No information
Current best evide	ence suggests no associatio	teroidal anti-inflant n between NSAID consun very low because of risk of	nption and COVID-19 re	elated mortality. However o	certainty of the evidence
Study; publication status	Patients and interventions analyzed	Comorbidities	Additional interventions	Risk of bias and study limitations	Interventions effects vs standard of care and GRADE certainty of the evidence
Non-RCT	•				
Eilidh et al; ¹⁵⁴ peer-reviewed; 2020	Patients with moderate to severe COVID-19 infection. 54 received NSAID and 1168 received alternative treatment schemes	Age < 65 31.7%, male 56.5%, hypertension 50.3%, diabetes 27%, coronary heart disease 22.3%, chronic kidney disease 38.7%,	NR	High for mortality Notes: Non- randomized study with retrospective design. Regression was implemented to adjust for potential confounders (age, sex, smoking status, CRP levels, diabetes, hypertension, coronary artery disease, reduced renal function)	Mortality: OR 0.82 (95%CI 0.66 to 1.02); Very low certainty ⊕○○○
Jeong et al; ¹⁵⁵ preprint; 2020	Patients with moderate to severe	Age >65 36%, male 41%, hypertension	NR	High for mortality and invasive mechanical	





COVID-19 infection. 354 received NSAID chronic lung disease and 1470 received 16%, asthma 6%, alternative treatment chronic kidney disease	
and 1470 received 16%, asthma 6%, Notes: Non-	1
alternative treatment chronic kidney disease randomized study	
	with
schemes 2%, cancer 6% retrospective desi	gn.
Propensity score a	and
IPTW were	
implemented to a	djust
for potential	
confounders (age	sex,
health insurance t	
hypertension,	
hyperlipidemia,	
diabetes mellitus,	
malignancy, asthr	
chronic obstructiv	
pulmonary diseas	
atherosclerosis,	-
chronic renal failu	re,
chronic liver disea	
rheumatoid arthri	tis,
osteoarthritis,	
gastrointestinal,	
conditions, and us	se of
co-medications)	
Lund et al; 156 peer- Patients with mild to Median age 54 ± 23, Steroids 7.1% High for mortality	
reviewed; 2020 severe COVID-19 male 41.5%, chronic invasive mechanic	cal
infection. 224 lung disease 3.9%, ventilation	
received NSAID and asthma 5.4%, coronary	
896 received heart disease 10.2%, Notes: Non-	
alternative treatment cerebrovascular randomized study	
schemes disease 3.4%, cancer retrospective desi	-
7.1%, obesity 12.5% Propensity score a	and
matching were	
implemented to a	djust
for potential	
confounders (age	
relevant comorbio	dities,
use of selected	
	s, and

	T		T	Т.
				phase of the outbreak
Rinott et al; ¹⁵⁷ peer-reviewed; 2020	Patients with moderate to critical COVID-19 infection. 87 received NSAID and 316 received alternative treatment schemes	Median age 45 ± 37, male 54.6%, diabetes 9.4%, coronary heart disease 12.9%,	NR	High for mortality and invasive mechanical ventilation Notes: Non-randomized study with retrospective design. No adjustment for potential confounders.
Wong et al; ¹⁵⁸ preprint; 2020	Patients exposed to COVID-19 infection. 535519 received NSAID and 1924095 received alternative treatment schemes	Median age 51 ± 23, male 42.7%, hypertension 19.6%, diabetes 9.6%, chronic lung disease 2.4%, asthma %, coronary heart disease 0.5%, chronic kidney disease 2.8%, cancer 5.2%,	Steroids 2.2%, hydroxychloroquine 0.6%	High for mortality Notes: Non- randomized study with retrospective design. Regression was implemented to adjust for potential confounders (age, sex, relevant comorbidities, use of selected prescription drugs, vaccination and deprivation)
lmam et al; ¹⁵⁹ peer-reviewed; 2020	Patients with moderate to critical COVID-19 infection. 466 received NSAID and 839 received alternative treatment schemes	Mean age 61 ± 16.3, male 53.8%, hypertension 56.2%, diabetes 30.1%, chronic lung disease 8.2%, asthma 8.8%, coronary heart disease 15.9%, chronic kidney disease 17.5%, immunosuppression 1%, cancer 6.4%,	NR	High for mortality Notes: Non- randomized study with retrospective design. Regression was implemented to adjust for potential confounders (not specified)
Esba et al; ¹⁶⁰ preprint; 2020	Patients with mild to severe COVID-19 infection. 146	Median age 41.7 ± 30, male 57.2%, hypertension 20.4%,	NR	High for mortality Notes: Non-





	received NSAID and 357 received alternative treatment schemes	diabetes 22.5%, chronic lung disease 5.2%, chronic kidney disease 3.2%, cancer 1.4%		randomized study with retrospective design. Regression was implemented to adjust for potential confounders (age; sex; comorbidities: hypertension, diabetes mellitus (DM), dyslipidemia, asthma or chronic obstructive pulmonary disease (COPD), cardiovascular disease (CVD), renal or liver impairment, and malignancy).				
	Omega-3 fatty acids Uncertainty in potential benefits and harms. Further research is needed.							
Study; publication status	Patients and interventions analyzed	Comorbidities	Additional interventions	Risk of bias and study limitations	Interventions effects vs standard of care and GRADE certainty of the evidence			
RCT								
Sedighiyan et al; ¹⁶¹ Preprint; 2020	Patients mild to moderate COVID-19. 15 assigned to omega-3 670mg three times a day for 2 weeks and 15 assigned to SOC	Mean age 66.7 ± 2.5, male 60%	Hydroxychloroquine 100%,	High for mortality and mechanical ventilation; High for symptom resolution, infection and adverse events Notes: Non-blinded study. Concealment of allocation probably inappropriate.	Mortality: No information Invasive mechanical ventilation: No information Symptom resolution or improvement: No information Symptomatic infection (prophylaxis studies): No information			





					Adverse events: No information
	Uncertai	O inty in potential benefits a	ZONE and harms. Further resea	arch is needed.	
Study; publication status	Patients and interventions analyzed	Comorbidities	Additional interventions	Risk of bias and study limitations	Interventions effects vs standard of care and GRADE certainty of the evidence
RCT					
PROBIOZOVID trial; ¹⁶² Araimo et al; peer-reviewed; 2020	Patients with moderate to severe COVID-19. 14 assigned to Ozone 250 ml ozonized blood and 14 assigned to standard of care	Mean age 61.7 ± 13.2, male 50%,	NR	High for mortality and mechanical ventilation; high for symptom resolution, infection and adverse events Notes: Non-blinded study. Concealment of allocation probably inappropriate.	Mortality: Very low certainty ① ○ ○ ○ Invasive mechanical ventilation: No information Symptom resolution or improvement: Very low certainty
SEOT trial; ¹⁶³ Shah et al; Peer reviewed; 2020	Patients mild to moderate COVID-19. 30 assigned to Ozone 150ml rectal insufflation plus 5ml with venous blood once a day for 10 days and 30 assigned to SOC	Mean age 43.8 ± 9, male 80%, diabetes 10%	NR	High for mortality and mechanical ventilation; high for symptom resolution, infection and adverse events Notes: Non-blinded study. Concealment of allocation probably inappropriate.	Symptomatic infection (prophylaxis studies): No information Adverse events: Very low certainty

	Peg-interferon (IFN) lamda Uncertainty in potential benefits and harms. Further research is needed.							
Study; publication status	Patients and interventions analyzed	Comorbidities	Additional interventions	Risk of bias and study limitations	Interventions effects vs standard of care and GRADE certainty of the evidence			
RCT								
ILIAD trial; ¹⁶⁴ Feld et al; preprint; 2020	Patients with mild to severe COVID-19. 30 assigned to Peg-IFN lambda 180 µg subcutaneous injection once and 30 assigned to standard of care	Median age 46 ± 22, male 58%, comorbidities 15%	NR	Low for mortality and mechanical ventilation; low for symptom resolution, infection and adverse events Notes:	Mortality: No information Invasive mechanical ventilation: No information Symptom resolution or			
COVID-Lambda trial; ¹⁶⁵ Jagannathan et al; preprint; 2020	Patients with mild COVID-19. 60 assigned to Peg-IFN lambda 180 mcg subcutaneous injection once and 60 assigned to standard of care	Median age 36 ± 53, male 68.3%,	NR	Low for mortality and mechanical ventilation; high for symptom resolution, infection and adverse events Notes: Non-blinded study which might have introduced bias to symptoms and adverse events outcomes results.	improvement: Very low certainty Symptomatic infection (prophylaxis studies): No information Adverse events: Very low certainty			
	The control	Pento	oxifylline	h is wooded				
	Uncertai	inty in potential benefits a	ind narms. Further resea	irch is needed.				
Study; publication status	Patients and interventions analyzed	Comorbidities	Additional interventions	Risk of bias and study limitations	Interventions effects vs standard of care and GRADE certainty of the evidence			
RCT								
Maldonado et	Patients with severe	Mean age 57.5 ± 11.7,	NR	High for mortality and	Mortality: Very low			





al; ¹⁶⁶ peer-reviewed; 2020	to critical COVID-19. 26 assigned to pentoxifylline 400 mg three times a day while hospitalized and 12 assigned to standard of care	male 55.2%, hypertension 39.4%, diabetes 50%, obesity 55.2%		mechanical ventilation; high for symptom resolution, infection and adverse events Notes: Non-blinded study. Concealment of allocation probably inappropriate.	Invasive mechanical ventilation: Very low certainty Symptom resolution or improvement: No information Symptomatic infection (prophylaxis studies): No information Adverse events: No information			
	Progesterone Uncertainty in potential benefits and harms. Further research is needed.							
Study; publication status	Patients and interventions analyzed	Comorbidities	Additional interventions	Risk of bias and study limitations	Interventions effects vs standard of care and GRADE certainty of the evidence			
RCT								
Ghandehari et al; ¹⁶⁷ preprint; 2020	Patients with severe COVID-19. 18 assigned to progesterone 100 mg twice a day for 5 days and 22 assigned to standard of care	Mean age 55.3 ± 16.4, male 100%, hypertension 48%, diabetes 25%, obesity 45%	Steroids 60%, remdesivir 60%, hydroxychloroquine 2.5%, tocilizumab 12.5%, azithromycin 50%, convalescent plasma 5%	High for mortality and mechanical ventilation; high for symptom resolution, infection and adverse events Notes: Non-blinded study. Concealment of allocation probably inappropriate.	Mortality: Very low certainty (1) (2) (2) (2) (2) (2) (2) (2) (2) (2) (2			



					studies): No information Adverse events: Very low certainty
	Uncerta	Prol einty in potential benefits a	ectin-M and harms. Further resea	arch is needed.	
Study; publication status	Patients and interventions analyzed	Comorbidities	Additional interventions	Risk of bias and study limitations	Interventions effects vs standard of care and GRADE certainty of the evidence
RCT					
Prolectin-M trial; ¹⁶⁸ Sigamani et al; preprint; 2020	Patients with mild COVID-19. 5 assigned to prolectin-M 40 gr a day and 5 assigned to standard of care	Mean age 28.5 ± 3.85, male 20%	NR	High for mortality and mechanical ventilation; high for symptom resolution, infection and adverse events Notes: Non-blinded study. Concealment of allocation probably inappropriate.	Mortality: No information Invasive mechanical ventilation: No information Symptom resolution or improvement: No information Symptomatic infection (prophylaxis studies): No information
					Adverse events: No information

	Uncerta	\Pr inty in potential benefits a	opolis and harms. Further resea	arch is needed.	
Study; publication status	Patients and interventions analyzed	Comorbidities	Additional interventions	Risk of bias and study limitations	Interventions effects vs standard of care and GRADE certainty of the evidence
RCT					
Bee-Covid trial; ¹⁶⁹ Duarte Silveira et al; Preprint; 2020	Patients moderate to critical COVID-19. 82 assigned to propolis 400-800mg a day for 7 days and 42 assigned to SOC	Mean age 50 ± 12.8, male 69.4%, hypertension 45.2%, diabetes 21%, COPD 7.3%, asthma %, obesity 51.6%	Steroids 80.6%, hydroxychloroquine 3.2%, azithromycin 95.2%,	Low for mortality and mechanical ventilation; high for symptom resolution, infection and adverse events Notes: Non-blinded study which might have introduced bias to symptoms and adverse events outcomes results.	Mortality: Very low certainty Invasive mechanical ventilation: Very low certainty Symptom resolution or improvement: Very low certainty Symptomatic infection (prophylaxis studies): No information
	Uncerta	Proxinty in potential benefits a	xalutide and harms. Further resea	arch is needed.	
Study; publication status	Patients and interventions analyzed	Comorbidities	Additional interventions	Risk of bias and study limitations	Interventions effects vs standard of care and GRADE certainty of the evidence
RCT					
Cadegiani et al; ¹⁷⁰ Preprint; 2020	Patients mild COVID- 19. 114 assigned to proxalutin de 200mg	NR	NR	High for mortality and mechanical ventilation; High for symptom	Mortality: Very low certainty ⊕○○





	a day for 15 days and 100 assigned to SOC			resolution, infection and adverse events Notes: Randomization and concealment methods probably not appropriate	Invasive mechanical ventilation: Very low certainty Composition or improvement: No information Symptomatic infection (prophylaxis studies): No information Adverse events: No information
	Uncerta	Que inty in potential benefits a	e rcetin and harms. Further resea	arch is needed.	
Study; publication status	Patients and interventions analyzed	Comorbidities	Additional interventions	Risk of bias and study limitations	Interventions effects vs standard of care and GRADE certainty of the evidence
RCT					
Onal et al; ¹⁷¹ Preprint; 2020	Patients moderate to severe COVID-19. 52 assigned to Quercetin 1000mg and 395 assigned to SOC	Age > 50 65.7%, male 56.6%, hypertension 38.7%, diabetes 28.2%, COPD 6%, asthma 13.9%, CHD 22.6%, CKD 0.2%, cancer 3.6%, obesity 0.9%	Hydroxychloroquine 97.5%, favipiravir 13.2%	High for mortality and mechanical ventilation; High for symptom resolution, infection and adverse events Notes: Randomization and concealment process probably inappropriate. Non-blinded study	Mortality: Very low certainty ����� Invasive mechanical ventilation: No information Symptom resolution or improvement: Very low certainty ����� Symptomatic infection (prophylaxis studies): No information



		<u> </u>	<u> </u>		
					Adverse events: No information
	Uncerta	Rainty in potential benefits a	mipril and harms. Further resea	arch is needed.	
Study; publication status	Patients and interventions analyzed	Comorbidities	Additional interventions	Risk of bias and study limitations	Interventions effects vs standard of care and GRADE certainty of the evidence
RCT					
RASTAVI trial; ¹⁷² Amat-Santos et al; preprint; 2020	Patients exposed to COVID-19. 50 assigned to Ramipril 2.5 mg a day progressively increased to 10 mg a day and 52 assigned to standard of care	Mean age 82.3 ± 6.1, male 56.9%, hypertension 54.15%, diabetes 20.65%, chronic lung disease 7.35%, coronary heart disease 22.45%, chronic kidney disease 34.15%, cerebrovascular disease 11.15%	NR	Low for mortality and invasive mechanical ventilation; high for symptom resolution, infection and adverse events Notes: Non-blinded study which might have introduced bias to symptoms and adverse events outcomes results.	Mortality: Very low certainty ������������������������������������
		combinant Super			
	Uncerta	mty in potential benefits a	ma narms. Further resea	ren is necueu.	
Study; publication status	Patients and interventions analyzed	Comorbidities	Additional interventions	Risk of bias and study limitations	Interventions effects vs standard of care and GRADE certainty of the evidence
RCT					
Li et al; ¹⁷³	Patients with	Median age 54 ± 23.5,	Steroids 9.6%, ATB	High for mortality and	Mortality: Very low
	i .	i	i	i .	

preprint; 2020	moderate to severe COVID-19 infection. 46 assigned to Recombinant Super- Compound interferon 12 million IU twice daily (nebulization) and 48 assigned to Interferon alfa	male 46.8%, hypertension 19.1%, diabetes 9.6%, chronic lung disease 1.1%, coronary heart disease 7.4%, cerebrovascular disease 5.3%, liver disease 6.4%	22.3%, intravenous immunoglobulin 3.2%	invasive mechanical ventilation; high for symptom resolution, infection and adverse events Notes: Non-blinded study. Concealment of allocation probably inappropriate.	certainty 🕀 🔾 🔾 Invasive mechanical ventilation: No information Symptom resolution or improvement: Very low certainty 🗘 🔾 🔾 Symptomatic infection (prophylaxis studies): No information			
					Adverse events: No information			
	REGN-COV2 (Regeneron) Uncertainty in potential benefits and harms. Further research is needed.							
Study; publication status	Patients and interventions analyzed	Comorbidities	Additional interventions	Risk of bias and study limitations	Interventions effects vs standard of care and GRADE certainty of the evidence			
RCT								
Weinreich et al; ¹⁷⁴ Peer reviewed; 2020	Patients mild COVID- 19. 143 assigned to REGN-COV2 (Regeneron) 2.4 to 8gr single infusion and 78 assigned to SOC	Median age 44 ± 17, male 49%, obesity 42%, comorbidities 64%	NR	Low for mortality and mechanical ventilation; low for symptom resolution, infection and adverse events Notes:	Mortality: No information Invasive mechanical ventilation: No information Symptom resolution or improvement: No information Symptomatic infection (prophylaxis studies): No			



Remdesivir may s Study; publication status	lightly reduce mortality events. Ho Patients and interventions analyzed		adesivir otom resolution without so because of risk of bias a Additional interventions	significantly increasing the and imprecision. Risk of bias and study limitations	information Adverse events: Very low certainty ⊕○○○ risk of severe adverse Interventions effects vs standard of care and GRADE certainty of the evidence
RCT					
ACTT-1 trial; Beigel et al; ¹⁷⁵ peer-reviewed; 2020	Patients with mild to critical COVID-19 infection. 541 assigned to remdesivir intravenously 200 mg loading dose on day 1 followed by a 100 mg maintenance dose administered daily on days 2 through 10 or until hospital discharge or death and 522 assigned to standard of care	Mean age 58.9 ± 15, male 64.3%, hypertension 49.6%, diabetes 29.7%, chronic lung disease 7.6%, coronary heart disease 11.6%,	NR	Low for mortality and invasive mechanical ventilation; low for symptom resolution, infection and adverse events	Mortality: RR 0.94 (95%CI 0.82 to 1.08); RD -1% (95%CI -2.9% to 1.3%); Low certainty ⊕⊕⊖⊖ Invasive mechanical ventilation: RR 0.65 (95%CI 0.39 to 1.11); RD -6% (95%CI -10.6% to 1.9%); Low certainty ⊕⊕⊖⊖ Symptom resolution or improvement: RR
SIMPLE trial; Goldman et al; ¹⁷⁶ peer-reviewed; 2020	Patients with severe COVID-19 infection. 200 assigned to remdesivir (5 days) 200 mg once followed 100mg for 5 days and 197 assigned to remdesivir (10 days)	Median age 61.5 ± 20, male 63.7%, hypertension 49.8%, diabetes 22.6%, asthma 12.3%	NR	Low for mortality and invasive mechanical ventilation; high for symptom resolution, infection and adverse events Notes: Non-blinded study which might	1.17 (95%CI 1.03 to 1.33); RD 10.3% (95%CI 1.8% to 20%); Low certainty ⊕⊕⊖⊖ Symptomatic infection (prophylaxis studies): No information



CAP-China remdesivir 2 trial; ¹⁷⁷ Wang et al; peer-reviewed; 2020	Patients with severe to critical COVID-19 infection. 158 assigned to remdesivir 200 mg on day 1 followed by 100 mg on days 2–10 in single daily infusions and 79 assigned to standard of care	Median age 65 ± 7.5, male 60.5%, hypertension 43%, diabetes 23.7%, coronary heart disease 7.2%	Steroids 65.6%, lopinavir-ritonavir 28.4%, IFN 32.2%, ATB 91.1%	have introduced bias to symptoms and adverse events outcomes results. Low for mortality and invasive mechanical ventilation; low for symptom resolution, infection and adverse events	Severe Adverse events: RR 0.8 (95%CI 0.48 to 1.33); RD -2% (95%CI -5.3% to 3.4%); Low certainty ⊕⊕○○
SIMPLE 2 trial; Spinner et al; ¹⁷⁸ peer-reviewed; 2020	Patients with moderate COVID-19 infection. 384 assigned to remdesivir 200 mg on day 1 followed by 100 mg a day for 5 to 10 days and 200 assigned to standard of care	Median age 57 ± 9, male 61.3%, hypertension 42%, diabetes 40%, asthma 14%, coronary heart disease 56%	Steroids 17%, hydroxychloroquine 21.33%, lopinavir- ritonavir 11%, tocilizumab 4%	Some Concerns for mortality and invasive mechanical ventilation; high for symptom resolution, infection and adverse events Notes: Non-blinded study. Additional treatments unbalanced between arms which suggests that patients might have been treated differently.	
WHO SOLIDARITY;105 Pan et al; preprint; 2020	Patients with moderate to critical COVID-19. 2743 assigned to remdesivir 200 mg once followed by 100 mg a day for 10 days and 2708 assigned to standard of care	age < 70 years 61%, male 62%, hypertension %, diabetes 25%, COPD 6%, asthma 5%, coronary heart disease 21%	Steroids 15.1%, convalescent plasma 0.5%, Anti IL6 2.1%	Low for mortality and invasive mechanical ventilation; Some Concerns for symptom resolution, infection and adverse events Notes: Non-blinded study which might have introduced bias	



			to symptoms and adverse events outcomes results.	
Patients and interventions analyzed	Comorbidities	Additional interventions	Risk of bias and study limitations	Interventions effects vs standard of care and GRADE certainty of the evidence
Patients with moderate to severe COVID-19 and lymphopenia. 100 assigned to rhG-CSF six doses and 100 assigned to standard of care	Mean age 45 ± 15, male 56%	Lopinavir-ritonavir 15.5%, IFN 9%, umifenovir 18%	High for mortality and invasive mechanical ventilation; high for symptom resolution, infection and adverse events Notes: Non-blinded study. Concealment of allocation probably inappropriate.	Mortality: Very low certainty ⊕○○○ Invasive mechanical ventilation: No information Symptom resolution or improvement: Very low certainty ⊕○○○ Symptomatic infection (prophylaxis studies): No information Severe Adverse events: Very low
	Patients and interventions analyzed Patients with moderate to severe COVID-19 and lymphopenia. 100 assigned to rhG-CSF six doses and 100 assigned to standard	Patients and interventions analyzed Patients with moderate to severe COVID-19 and lymphopenia. 100 assigned to rhG-CSF six doses and 100 assigned to standard Uncertainty in potential benefit Comorbidities Mean age 45 ± 15, male 56%	Patients and interventions analyzed Patients with moderate to severe COVID-19 and lymphopenia. 100 assigned to rhG-CSF six doses and 100 assigned to standard Comorbidities Additional interventions Additional interventions Lopinavir-ritonavir 15.5%, IFN 9%, umifenovir 18%	Patients with moderate to severe COVID-19 and lymphopenia. 100 assigned to rhG-CSF six doses and 100 assigned to standard of care Patients with moderate to severe covice and standard of care Patients with moderate to severe covice assigned to standard of care Patients with moderate to severe covice assigned to standard of care Patients with mean age 45 ± 15, male 56% Description patients with lymphopenia. Further research is needed. Risk of bias and study limitations Risk of bias and study limitations High for mortality and invasive mechanical ventilation; high for symptom resolution, infection and adverse events Notes: Non-blinded study. Concealment of allocation probably

	Uncerta:	Rik inty in potential benefits a	Davirin and harms. Further re	esearch is needed.	
Study; publication status	Patients and interventions analyzed	Comorbidities	Additional interventions	Risk of bias and study limitations	Interventions effects vs standard of care and GRADE certainty of the evidence
RCT					
Chen et al; ¹⁴⁴ preprint; 2020	Patients with mild to moderate COVID-19 infection. 33 assigned to ribavirin 2 gr IV loading dose followed by orally 400-600mg every 8 hs for 14 days, 36 assigned to lopinavirritonavir and 32 assigned to ribavirin plus lopinavir-Ritonavir	Mean age 42.5 ± 11.5, male 45.5%	NR	High for mortality and invasive mechanical ventilation; high for symptom resolution, infection and adverse events Notes: Non-blinded study. Concealment of allocation probably inappropriate.	Mortality: No information Invasive mechanical ventilation: No information Symptom resolution or improvement: No information Symptomatic infection (prophylaxis studies): No information Adverse events: No information
	Uncerta	Ribavirin plus inty in potential benefits a			
Study; publication status	Patients and interventions analyzed	Comorbidities	Additional interventions	Risk of bias and study limitations	Interventions effects vs standard of care and GRADI certainty of the evidence





180		1			1
Hung et al; ¹⁸⁰ peer-reviewed; 2020	Patients with mild to moderate COVID-19 infection. 86 assigned to ribavirin plus interferon beta-1b 400 mg every 12 hours (ribavirin), and subcutaneous injection of one to three doses of interferon beta-1b 1 mL (8 million international units [IU]) on alternate days, for 14 days and 41 assigned to standard of care	Median age 52 ± 15, male 54%, hypertension 18.3%, diabetes 13.3%, coronary heart disease 7.9% cerebrovascular disease 1.5%, cancer 1.5%	Steroids 6.2%, ATB 53.3%	Low for mortality and invasive mechanical ventilation; high for symptom resolution, infection and adverse events Notes: Non-blinded study which might have introduced bias to symptoms and adverse events outcomes results.	Mortality: No information Invasive mechanical ventilation: No information Symptom resolution or improvement: No information Symptomatic infection (prophylaxis studies): No information Adverse events: No information
					information
		Rux	olitinib		
	Uncerta	inty in potential benefits a	and harms. Further resea	nrch is needed.	
Study; publication status	Patients and interventions	Comorbidities	Additional	Risk of bias and	Interventions
Status	analyzed		interventions	study limitations	effects vs standard of care and GRADE certainty of the evidence
RCT			interventions	study limitations	of care and GRADE certainty of the



					studies): No information Adverse events: No information
Sarilumab may redu	uce mortality and mecha		ilumab nents. However certainty	of the evidence is low. Fur	information ther research is neede
Study; publication status	Patients and interventions analyzed	Comorbidities	Additional interventions	Risk of bias and study limitations	Interventions effects vs standard of care and GRADI certainty of the evidence
RCT					
REMAP-CAP - tocilizumab trial; 182 Gordon et al; Preprint; 2020	Patients with severe to critical COVID-19 infection. 353 assigned to TCZ 8mg/kg once or twice, 48 assigned to sarilumab 400mg once and 402 assigned to SOC	Mean age 61.4 ± 12.7, male 72.7%, diabetes 35.4%, COPD 24%, CHD 10.2%, immunosuppressive therapy 1.4%, cancer %, obesity %	Steroids 75.6%, remdesivir 32.8%	Low for mortality and mechanical ventilation; high for symptom resolution, infection and adverse events Notes: Non-blinded study which might have introduced bias to symptoms and adverse events outcomes results.	Mortality: RR 0.62 (95%CI 0.35 to 1.09); RD -6.1% (95%CI -10.4% to 1.4%); Low certaint ⊕⊕⊖⊖ Invasive mechanica ventilation: RR 0.65 (95%CI 0.42 to 1.05); RD -5.6% (95%CI -10% to 0.8%); Low certaint ⊕⊕⊖⊖ Symptom resolution or improvement: No information Symptomatic infection (prophylaxis studies): No information
					Severe adverse events: No information



	Uncerta	Sofosbuvi	r/daclatasvir and harms. Further rese	arch is needed.	
Study; publication status	Patients and interventions analyzed	Comorbidities	Additional interventions	Risk of bias and study limitations	Interventions effects vs standard of care and GRADE certainty of the evidence
RCT					
Kasgari et al; ¹⁸³ peer-reviewed; 2020	Patients with moderate COVID-19 infection. 24 assigned to sofosbuvir/daclatasvi r 400/60 mg twice daily and 24 assigned to hydroxychloroquine plus lopinavir-ritonavir	Median age 52.5 ± NR, male 37.5%, hypertension 35.4%, diabetes 37.5%, chronic lung disease 2%	NR	High for mortality and invasive mechanical ventilation; high for symptom resolution, infection and adverse events Notes: Non-blinded study. Concealment of allocation probably inappropriate.	Mortality: Very low certainty ⊕○○○ Invasive mechanical ventilation: Very low certainty
Sadeghi et al; ¹⁸⁴ peer-reviewed; 2020	Patients with moderate to severe COVID-19 infection. 33 assigned to sofosbuvir/daclatasvi r 400/60 mg once a day for 14 days and 33 assigned to standard of care	Median age 58 ± 13, male 20.21%, hypertension 34.8%, diabetes 42.4%, chronic lung disease 22.7%, asthma 3%, coronary heart disease 15.1%, cancer 4.5%, obesity 25.7%	Steroids 30.2%, lopinavir-ritonavir 48.4%, antibiotics 89.4%	High for mortality and invasive mechanical ventilation; high for symptom resolution, infection and adverse events Notes: Only outcome assessors and data analysts were blinded. Concealment of allocation probably inappropriate.	Symptom resolution or improvement: Very low certainty Symptomatic infection (prophylaxis studies): No information Adverse events: No information
Yakoot et al; ¹⁸⁵ preprint; 2020	Patients with mild to severe COVID-19. 44 assigned to sofosbuvir/daclatasvi r 400/60 mg once a day for 10 days and	Median age 49 ± 27, male 42.7%, hypertension 26%, diabetes 19%, COPD %, asthma 1%, coronary heart disease	Hydroxychloroquine 100% azithromycin 100%	High for mortality and mechanical ventilation; high for symptom resolution, infection and adverse events Notes: Non-blinded	information

	45 assigned to standard of care	8%		study. Concealment of allocation probably inappropriate.	
Roozbeh et al; ¹⁸⁶ Peer reviewed; 2020	Patients moderate COVID-19. 27 assigned to sofosbuvir/daclatasvi r 400/60mg once a day for 7 days and 28 assigned to SOC	Median age 53 ± 16, male 47%, comorbidities 38%	Azithromycin 100%, Hydroxychloroquine 100%	High for symptom resolution, infection and adverse events Notes: Blinding method possibly inappropriate which might have introduced bias to symptoms and adverse events outcomes results.	
Steroids reduce me				s in patients with severe CC of severe adverse events	OVID-19 infection with
Study; publication status	Patients and interventions analyzed	Comorbidities	Additional interventions	Risk of bias and study limitations	Interventions effects vs standard of care and GRADE certainty of the evidence
RCT					
GLUCOCOVID trial; ¹⁸⁷ Corral- Gudino et al; preprint; 2020	Patients with moderate to severe COVID-19 infection. 56 assigned to methylprednisolone 40mg twice daily for 3 days followed by 20 mg twice daily for 3 days and 29 assigned to standard of care	Mean age 69.5 ± 11.5, male 61.9%, hypertension 47.6%, diabetes 17.5%, chronic lung disease 7.9%, cerebrovascular disease 12.7%	Hydroxychloroquine 96.8%, lopinavir- ritonavir 84.1%, azithromycin 92%	High for mortality and invasive mechanical ventilation; high for symptom resolution, infection and adverse events Notes: Non-blinded study. Concealment of allocation probably inappropriate.	Mortality: RR 0.89 (95%CI 0.78 to 1.02); RD -1.8% (95%CI -3.5% to 0.3%); Moderate certainty ⊕⊕⊕○ Invasive mechanical ventilation: RR 0.84 (95%CI 0.67 to 1.04); RD -2.8% (95%CI -5.7% to 0.7%); Moderate
Metcovid trial; ¹⁸⁸ Prado Jeronimo et al; peer-reviewed; 2020	Patients with severe COVID-19 infection. 194 assigned to methylprednisolone	Mean age 55 ± 15, male 64.6%, hypertension 48.9%, diabetes 29.1%,	Remdesivir 0%, tocilizumab 0%, convalescent plasma 0%	Low for mortality and invasive mechanical ventilation; low for symptom resolution,	certainty $\oplus \oplus \oplus \bigcirc$ Symptom resolution or improvement: RR



RECOVERY - Dexamethasone trial; 189 Horby et al; peer-reviewed; 2020	0.5mg/kg twice a day for 5 days and 199 assigned to standard of care Patients with mild to critical COVID-19 infection. 2104 assigned to Dexa 6mg once daily for 10 days and 4321 assigned to standard of care	0.5%, asthma 2.5%, coronary heart disease 6.9%, alcohol use disorder 27%, liver disease 5.5% Mean age 66.1 ± 15.7, male 64%, diabetes 24%, chronic lung disease 21%, asthma	Steroids NA%, remdesivir 0.08%, hydroxychloroquine 1%, lopinavir-ritonavir 0.5%, tocilizumab 3%, azithromycin 25%	infection and adverse events Low for mortality and invasive mechanical ventilation; some concerns for symptom resolution, infection and adverse events Notes: Non-blinded study which might have introduced bias to symptoms and adverse events outcomes results.	1.32 (95%CI 1 to 1.75); RD 19.4% (95%CI 0% to 45.4%); Low certainty ⊕⊕⊖⊖ Symptomatic infection (prophylaxis studies): No information Severe adverse events: RR 0.89 (95%CI 0.68 to 1.17); RD -1.1% (95%CI -3.3% to 1.7%); Low certainty ⊕⊕⊖⊖
DEXA-COVID19 trial; ¹⁹⁰ Villar et al; unpublished; 2020	Patients with severe to critical COVID-19. Seven assigned to dexamethasone 20 mg a day for 5 days followed by 10 mg a day for 5 days and 12 assigned to standard of care	NR	NR	Low for mortality and invasive mechanical ventilation Notes: RoB judgment from published SR	
CoDEX trial; ¹⁹¹ Tomazini et al; peer-reviewed; 2020	Patients with critical COVID-19. 151 assigned to dexamethasone 20 mg a day for 5 days followed by 10 mg a day for 5 days and 148 assigned to standard of care	Mean age 61.4 ± 14.4, male 62.5%, hypertension 66.2%, diabetes 42.1%, coronary heart disease 7.7%, chronic kidney disease 5.3%, obesity 27%	hydroxychloroquine 21.4%, azithromycin 71.2%, ATB 87%	Low for mortality and invasive mechanical ventilation; high for symptom resolution, infection and adverse events Notes: Non-blinded study which might have introduced bias to symptoms and	



				adverse events outcomes results.
REMAP-CAP trial; ¹⁹² Arabi et al; peer-reviewed; 2020	Patients with severe to critical COVID-19. 278 assigned to hydrocortisone 50 mg every 6 hours for 7 days and 99 assigned to standard of care	Mean age 59.9 ± 13, male 71%, diabetes 32%, chronic lung disease 20.3%, coronary heart disease 7.5%, chronic kidney disease 9.2%, immunosuppression 4.9%	NR	Low for mortality and invasive mechanical ventilation; high for symptom resolution, infection and adverse events Notes: Non-blinded study which might have introduced bias to symptoms and adverse events outcomes results.
COVID STEROID trial; ¹⁹⁰ Petersen et al; Unpublished; 2020	Patients with severe to critical COVID-19. 15 assigned to hydrocortisone 200 mg a day for 7 days and 14 assigned to standard of care	NR	NR	Low for mortality and invasive mechanical ventilation Notes: Risk of bias judgment from published SR
CAPE COVID trial; 193 Dequin et al; peer-reviewed; 2020	Patients with severe to critical COVID-19. 76 assigned to Hydrocortisone 200mg a day progressively reduced to 50mg a day for 7 to 14 days and 73 assigned to standard of care	Median age 64.7 ± 19.3, male 69.8%, hypertension %, diabetes 18.1%, chronic lung disease 7.4%, immunosuppression 6%	Remdesivir 3.4%, hydroxychloroquine 46.9%, lopinavir- ritonavir 14.1%, tocilizumab 2%, azithromycin 34.2%	Low for mortality and invasive mechanical ventilation; Low for symptom resolution, infection and adverse events
Steroids-SARI trial; ¹⁹⁰ Unpublished; 2020	Patients with severe to critical COVID-19. 24 assigned to Methylprednisolone 40 mg twice a day for 5 days and 23	NR	NR	Low for mortality and invasive mechanical ventilation Notes: Risk of bias judgment from





	assigned to standard of care			published SR
Farahani et al; ¹⁹⁴ preprint; 2020	Patients with severe to critical COVID-19. 14 assigned to methylprednisolone 1000 mg/day for three days followed by prednisolone 1 mg/kg for 10 days, and 15 assigned to standard of care	Mean age 64 ± 13.5	Hydroxychloroquine 100%, lopinavir- ritonavir 100%, azithromycin 100%	High for mortality and invasive mechanical ventilation; high for symptom resolution, infection and adverse events Notes: Non-blinded study. Concealment of allocation probably inappropriate.
Edalatifard et al; ¹⁹⁵ peer-reviewed; 2020	Patients with severe COVID-19. 34 assigned to methylprednisolone 250 mg/day for 3 days and 28 assigned to standard of care	Mean age 58.5 ± 16.6, male 62.9%, hypertension 32.3%, diabetes 35.5%, chronic lung disease 9.7%, coronary heart disease 17.7%, chronic kidney disease 11.3%, cancer 4.8%	Hydroxychloroquine 100%, lopinavir- ritonavir 100%	High for mortality and invasive mechanical ventilation; high for symptom resolution, infection and adverse events Notes: Non-blinded study. Concealment of allocation probably inappropriate.
Tang et al; ¹⁹⁶ Peer reviewed; 2020	Patients moderate to severe COVID-19. 43 assigned to Methylprednisolone 1 mg/kg for 7 days and 43 assigned to SOC	Median age 56 ± 27, male 47.7%, hypertension 36%, diabetes 9.3%, COPD 3.5%, asthma 2.4%, CHD 7%, CKD 1.2%	NR	Low for mortality and mechanical ventilation; Low for symptom resolution, infection and adverse events





	Uncerta	Sulc	odexide and harms. Further resea	arch is needed.	
Study; publication status	Patients and interventions analyzed	Comorbidities	Additional interventions	Risk of bias and study limitations	Interventions effects vs standard of care and GRADE certainty of the evidence
RCT					
ERSul trial; ¹⁹⁷ Gonzalez Ochoa et al; preprint; 2020	Patients with mild (early within 3 days of onset) COVID-19. 124 assigned to sulodexide 500 RLU twice a day for 3 weeks and 119 assigned to standard of care	Median age 52 ± 10.6, male 47.4%, hypertension 34.2%, diabetes 22.2%, COPD 23%, coronary heart disease 21%,	Steroids 62.5%, hydroxychloroquine 33.7%, ivermectin 43%	Some Concerns for mortality and mechanical ventilation; some concerns for symptom resolution, infection and adverse events Notes: Significant loss to follow up.	Mortality: Very low certainty ⊕○○○ Invasive mechanical ventilation: Very low certainty ⊕○○○ Symptom resolution or improvement: No information Symptomatic infection (prophylaxis studies): No information Adverse events: Very low certainty ⊕○○○
	Uncerta	${f Teln}$ inty in potential benefits a	nisartan and harms. Further resea	arch is needed.	
Study; publication status	Patients and interventions analyzed	Comorbidities	Additional interventions	Risk of bias and study limitations	Interventions effects vs standard of care and GRADE certainty of the evidence
RCT					
Duarte et al; ¹⁹⁸ preprint; 2020	Patients with mild to severe COVID-19 infection. 38	Mean age 61.9 ± 18.2, male 61.5%, hypertension 30.7%,	NR	High for mortality and invasive mechanical ventilation; high for	Mortality: Very low certainty ⊕○○





	assigned to Telmisartan 80 mg twice daily and 40 assigned to standard of care	diabetes 11.5%, chronic lung disease 11.5%, asthma 1.3%, chronic kidney disease 2.6%, cerebrovascular disease 7.7%, obesity 12.8%		symptom resolution, infection and adverse events Notes: Non-blinded study. Concealment of allocation probably inappropriate.	Invasive mechanical ventilation: Very low certainty OCC Symptom resolution or improvement: No information Symptomatic infection (prophylaxis studies): No information Adverse events: No information
Tocilizumab ma	y not reduce mortality bu		lizumab nnical ventilation require	ments without increasing s	severe adverse events.
Study; publication status	Patients and interventions analyzed	Comorbidities	Additional interventions	Risk of bias and study limitations	Interventions effects vs standard of care and GRADE certainty of the evidence
RCT					
COVACTA trial; Rosas et al; ¹⁹⁹ preprint; 2020	Patients with severe COVID-19. 294 assigned to tocilizumab 8 mg/kg once and 144 assigned to standard of care	Mean age 60.8 ± 14, male 70%, hypertension 62.1%, diabetes 38.1%, chronic lung disease 16.2%, coronary heart disease 28%, obesity 20.5%	Steroids 42.2%, convalescent plasma 3.6%, Antivirals 31.5%	Low for mortality and invasive mechanical ventilation; low for symptom resolution, infection and adverse events	Mortality: RR 1.01 (95%CI 0.77 to 1.32); RD 0.1% (95%CI -3.7% to 5.1%); Low certainty ⊕⊕⊖⊖ Invasive mechanical ventilation: RR 0.77
Wang et al; ²⁰⁰ preprint; 2020	Patients with moderate to severe COVID-19. 34 assigned to tocilizumab 400 mg once or twice and 31 assigned to standard	Median age 63 ± 16, male 50.8%, hypertension 30.8%, diabetes 15.4%	NR	High for mortality and invasive mechanical ventilation; high for symptom resolution, infection and adverse events	(95%CI 0.67 to 0.89); RD -4% (95%CI -5.7% to -1.9%); Moderate certainty ⊕⊕⊕○ Symptom resolution or improvement: RR



Zhao et al; ⁷⁹ peer-reviewed; 2020	Patients with moderate to critical COVID-19 infection. 13 assigned to favipiravir 3200 mg once followed by 600mg twice a day for 7 days, 7 assigned to tocilizumab 400 mg once or twice and 5 assigned to favipiravir plus tocilizumab	Mean age 72 ± 40, male 54%, hypertension 42.3%, diabetes 11.5%, coronary heart disease 23.1%	NR	Notes: Non-blinded study. Concealment of allocation probably inappropriate. High for mortality and invasive mechanical ventilation; High for symptom resolution, infection and adverse events Notes: Non-blinded study. Concealment of allocation probably inappropriate.	1.04 (95%CI 0.96 to 1.12); RD 2.4% (95%CI -2.4% to 7.3%); Low certainty ⊕⊕⊖⊖ Symptomatic infection (prophylaxis studies): No information Adverse events: RR 0.89 (95%CI 0.75 to 1.07); RD -1.1% (95%CI -2.6% to 0.7%); Moderate certainty ⊕⊕⊕⊖
RCT-TCZ-COVID-19 trial; ²⁰¹ Salvarani et al; peer- reviewed; 2020	Patients with severe COVID-19. 60 assigned to tocilizumab 8 mg/kg twice on day 1 and 66 assigned to standard of care	Median age 60 ± 19, male 61.1%, hypertension 44.4%, diabetes 15.1%, COPD 3.2%, obesity 32.2%	Hydroxychloroquine 91.3%, azithromycin 20.6%, antivirals 41.3%	Low for mortality and mechanical ventilation; high for symptom resolution, infection and adverse events Notes: Non-blinded study which might have introduced bias to symptoms and adverse events outcomes results.	
BACC Bay Tocilizumab Trial trial; ²⁰² Stone et al; peer-reviewed; 2020	Patients with severe COVID-19. 161 assigned to tocilizumab 8 mg/kg once and 81 assigned to standard of care	Median age 59.8 ± 15.1, male 58%, hypertension 49%, diabetes 31%, COPD 9%, asthma 9%, coronary heart disease 10%, chronic kidney disease 17%, cancer 12%,	Steroids 9.5%, remdesivir 33.9%, hydroxychloroquine 3.7%,	Low for mortality and mechanical ventilation; low for symptom resolution, infection and adverse events	



CORIMUNO-TOCI 1 trial; ²⁰³ Hermine et al; peer- reviewed; 2020	Patients with moderate to severe COVID-19. 63 assigned to tocilizumab 8 mg/kg once followed by an optional 400 mg dose on day 3 and 67 assigned to standard of care	16.2, male 67.7%, diabetes 33.6%, COPD 4.7%, asthma 6.3%, coronary heart disease 31.2%, chronic kidney	Steroids 43%, remdesivir 0.7%, hydroxychloroquine 6.2%, lopinavir-ritonavir 3%, azithromycin 15.4%,	Low for mortality and mechanical ventilation; High for symptom resolution, infection and adverse events Notes: Non-blinded study which might have introduced bias to symptoms and adverse events outcomes results.
EMPACTA trial; ²⁰⁴ Salama et al; preprint; 2020	Patients with moderate to severe COVID-19. 249 assigned to tocilizumab 8 mg/kg once and 128 assigned to standard of care	Mean age 55.9 ± 14.4, male 59.2%, hypertension 48.3%, diabetes 40.6%, COPD 4.5%, asthma 11.4%, coronary heart disease 1.9%, cerebrovascular disease 3.4%, obesity 24.4%	Steroids 59.4%, remdesivir 54.6%,	Low for mortality and mechanical ventilation; low for symptom resolution, infection and adverse events
REMAP-CAP - tocilizumab trial; ¹⁸² Gordon et al; Preprint; 2020	Patients with severe to critical COVID-19 infection. 353 assigned to TCZ 8mg/kg once or twice, 48 assigned to sarilumab 400mg once and 402 assigned to SOC	Mean age 61.4 ± 12.7, male 72.7%, diabetes 35.4%, COPD 24%, CHD 10.2%, immunosuppressive therapy 1.4%, cancer %, obesity %	Steroids 75.6%, remdesivir 32.8%, hydroxychloroquine %, lopinavir-ritonavir %, tocilizumab %, azithromycin %, convalescent plasma %	Low for mortality and mechanical ventilation; high for symptom resolution, infection and adverse events Notes: Non-blinded study which might have introduced bias to symptoms and adverse events outcomes results.
Veiga et al; ²⁰⁵ Peer reviewed; 2020	Patients severe to critical COVID-19. 65 assigned to TCZ 8mg/kg once and 64 assigned to SOC	Mean age 57.4 ± 14.6, male 68%, hypertension 49.6%, diabetes 32.6%, COPD 3%, CHD 5.5%, cancer 7%,	Steroids 71.3%	Low for mortality and mechanical ventilation; Some Concerns for symptom resolution, infection and adverse events





	1	T	1		1
				Notes: Non-blinded study which might have introduced bias to symptoms and adverse events outcomes results.	
	Uncerta	Tria inty in potential benefits	AZAVIFIN and harms. Further resea	arch is needed.	
Study; publication status	Patients and interventions analyzed	Comorbidities	Additional interventions	Risk of bias and study limitations	Interventions effects vs standard of care and GRADE certainty of the evidence
RCT	•		•		
Wu et al; ²⁰⁶ peer-reviewed; 2020	Patients with mild to critical COVID-19. 26 assigned to triazavirin 250 mg orally three or four times a day for 7 days and 26 assigned to standard of care	Median age 58 ± 17, male 50%, hypertension 28.8%, diabetes 15.4%, chronic lung disease 5.8%, coronary heart disease 15.4%, cerebrovascular disease 7.7%	Steroids 44.2%, hydroxychloroquine 26.9%, lopinavir- ritonavir 9.6%, antibiotics 69.2%, interferon 48.1%, umifenovir 61.5%, ribavirin 28.9%,	Low for mortality and invasive mechanical ventilation; low for symptom resolution, infection and adverse events	Mortality: Very low certainty ⊕○○○ Invasive mechanical ventilation: No information Symptom resolution or improvement: Very low certainty ⊕○○○ Symptomatic infection (prophylaxis studies): No information Adverse events: Very low certainty ⊕○○○

	$egin{align*} & & & & & & & & & & & & & & & & & & &$						
Study; publication status	Patients and interventions analyzed	Comorbidities	Additional interventions	Risk of bias and study limitations	Interventions effects vs standard of care and GRADE certainty of the evidence		
RCT							
Chen et al; ⁷⁵ preprint; 2020	Patients with moderate to critical COVID-19 infection. 116 assigned to favipiravir 1600 mg twice the first day followed by 600 mg twice daily for 7 days and 120 assigned to Umifenovir 200 mg three times daily for 7 days	Mean age NR ± NR, male 46.6%, hypertension 27.9%, diabetes 11.4%	NR	High for mortality and invasive mechanical ventilation; high for symptom resolution, infection and adverse events Notes: Non-blinded study. Concealment of allocation probably inappropriate.	Mortality: No information Invasive mechanical ventilation: No information		
ELACOI trial; Li et al; ¹⁴¹ peer-reviewed; 2020	Patients with moderate to severe COVID-19 infection. 34 assigned to Lopinavir-Ritonavir 200/50 mg twice daily for 7-14 days, 35 assigned to Umifenovir and 17 assigned to standard of care	Mean age 49.4 ± 14.7, male 41.7%	Steroids 12.5%, IVIG 6.3%	Low for mortality and invasive mechanical ventilation; high for symptom resolution, infection and adverse events Notes: Non-blinded study which might have introduced bias to symptoms and adverse events outcomes results.	Symptom resolution or improvement: No information Symptomatic infection (prophylaxis studies): No information Adverse events: No information		
Nojomi et al; ²⁰⁷ preprint; 2020	Patients with severe COVID-19. 50 assigned to umifenovir 100 mg two twice a day for 7	Mean age 56.4 ± 16.3, male 60%, hypertension 39%, diabetes 28%, asthma 2%, coronary heart	Hydroxychloroquine 100%	Low for mortality and invasive mechanical ventilation; high for symptom resolution, infection and adverse			





	1		1	1
	to 14 days and 50 assigned to Lopinavir-ritonavir 400 mg a day for 7 to 14 days	disease 9%, chronic kidney disease 2%		events Notes: Non-blinded study which might have introduced bias to symptoms and adverse events outcomes results.
Yethindra et al; ²⁰⁸ peer-reviewed; 2020	Patients with mild COVID-19. 15 assigned to umifenovir 200 mg three times a day for 1 to 5 days and 15 assigned to standard of care	Mean age 35.5 ± 12.1, male 60%	NR	High for mortality and invasive mechanical ventilation; high for symptom resolution, infection and adverse events Notes: Non-blinded study. Concealment of allocation probably inappropriate.
Ghaderkhani S et al (Tehran University of Medical Sciences) trial; ²⁰⁹ Ghaderkhani et al; preprint; 2020	Patients with mild to moderate COVID-19. 28 assigned to Umifenovir 200 mg three times a day for 10 days and 25 assigned to standard of care	Mean age 44.2 ± 19, male 39.6%,	Hydroxychloroquine 100%	High for mortality and mechanical ventilation; High for symptom resolution, infection and adverse events Notes: Non-blinded study. Concealment of allocation probably inappropriate.





	$egin{aligned} extbf{Vitamin C} \ ext{Uncertainty in potential benefits and harms. Further research is needed.} \end{aligned}$						
Study; publication status	Patients and interventions analyzed	Comorbidities	Additional interventions	Risk of bias and study limitations	Interventions effects vs standard of care and GRADE certainty of the evidence		
RCT							
Zhang et al; ²¹⁰ preprint; 2020	Patients with severe COVID-19 infection. 26 assigned to vitamin C 12 gr twice a day for 7 days and 28 assigned to standard of care	Mean age 67.4 ± 12.4, male 66.7%, hypertension 44.4%, diabetes 29.6%, chronic lung disease 5.6%, coronary heart disease 22.2%, chronic kidney disease 1.85%, cancer 5.6%, nervous system disease 20.4%	NR	High for mortality and invasive mechanical ventilation; high for symptom resolution, infection and adverse events Notes: Non-blinded study. Concealment of allocation probably inappropriate.	Mortality: Very low certainty ⊕○○ Invasive mechanical ventilation: Very low certainty		
Kumari et al; ²¹¹ Peer reviewed; 2020	Patients with severe COVID-19. 75 assigned to Vit C 50mg/kg a day and 75 assigned to SOC	Mean age 52.5 ± 11.5	NR	High for mortality and mechanical ventilation; High for symptom resolution, infection and adverse events Notes: Non-blinded study. Concealment of allocation probably inappropriate.	Symptom resolution or improvement: Very low certainty Symptomatic infection (prophylaxis studies): No		
Jamali Moghadam Siahkali et al; ²¹² Preprint; 2020	Patients severe to critical COVID-19. 30 assigned to Vit C 5gr a day for 5 days and 30 assigned to SOC	Mean age 59.2 ± 17, male 50%, hypertension 41.6%, diabetes 38.3%, COPD 10%,	Hydroxychloroquine 100%, lopinavir- ritonavir 100%	High for mortality and mechanical ventilation; High for symptom resolution, infection and adverse events Notes: Non-blinded study. Concealment of allocation probably	information Adverse events: No information		



				inappropriate.			
$egin{aligned} extbf{Vitamin D} \ ext{Uncertainty in potential benefits and harms. Further research is needed.} \end{aligned}$							
Study; publication status	Patients and interventions analyzed	Comorbidities	Additional interventions	Risk of bias and study limitations	Interventions effects vs standard of care and GRADE certainty of the evidence		
RCT							
COVIDIOL trial; Entrenas Castillo et al; ²¹³ peer- reviewed; 2020	Patients with moderate to severe COVID-19. 50 assigned to vitamin D 0.532 once followed by 0.266 twice and 26 assigned to standard of care	Mean age 52.95 ± 10, male 59.2%, hypertension 34.2%, diabetes 10.5%, chronic lung disease 7.9%, coronary heart disease 3.9%, immunosuppression 9.2%, cancer %, obesity %	Hydroxychloroquine 100%, azithromycin 100%	High for mortality and invasive mechanical ventilation; high for symptom resolution, infection and adverse events Notes: Non-blinded study. Concealment of allocation probably inappropriate.	Mortality: Very low certainty ⊕○○○ Invasive mechanical ventilation: Very low certainty ⊕○○○		
SHADE trial; ²¹⁴ Rastogi et al; peer- reviewed; 2020	Patients with mild to moderate COVID-19. 16 assigned to vitamin D 60000 IU a day for 7 days and 24 assigned to standard of care	Mean age 48.7 ± 12.4, male 50%,	NR	High for mortality and mechanical ventilation; High for symptom resolution, infection and adverse events Notes: Non-blinded study. Concealment of allocation probably inappropriate.	Symptom resolution or improvement: No information Symptomatic infection (prophylaxis studies): No information Adverse events:		
Murai et al; ²¹⁵ preprint; 2020	Patients with severe COVID-19. 117 assigned to vitamin D 200,000 IU once and 120 assigned to standard of care	Mean age 56.3 ± 14.6, male 56.3%, hypertension 52.5%, diabetes 35%, COPD %, asthma 6.3%, coronary heart disease 13.3%, chronic kidney	NR	Low for mortality and mechanical ventilation; Low for symptom resolution, infection and adverse events	Very low certainty		

		disease 1%,						
	Zinc Uncertainty in potential benefits and harms. Further research is needed.							
Study; publication status	Patients and interventions analyzed	Comorbidities	Additional interventions	Risk of bias and study limitations	Interventions effects vs standard of care and GRADE certainty of the evidence			
RCT	•							
Hassan et al; ²¹⁶ preprint; 2020	Patients with mild to critical COVID-19. 49 assigned to zinc 220 mg twice a day and 56 assigned to standard of care	Mean age 45.9 ± 17.5, male 58.2%, hypertension 10.4%, diabetes 11.2%, coronary heart disease 3%,	NR	High for mortality and mechanical ventilation; high for symptom resolution, infection and adverse events Notes: Concealment of allocation probably inappropriate.	Mortality: Very low certainty ⊕○○ Invasive mechanical ventilation: Very			
Abd-Elsalam et al; ²¹⁷ peer- reviewed; 2020	critical COVID-19. 96 assigned to zinc 220	Mean age 43 ± 14, male 57.7%, hypertension 18.4%, diabetes 12.9%	Hydroxychloroquine 100%,	High for mortality and mechanical ventilation; high for symptom resolution, infection and adverse events Notes: Non-blinded study. Concealment of allocation probably inappropriate.	Invasive mechanical ventilation: Very low certainty Symptom resolution or improvement: Very low certainty Symptomatic infection (prophylaxis studies): No information Adverse events: No information			
Abdelmaksoud et al; ²¹⁸ Peer reviewed; 2020	Patients mild to critical COVID-19. 49 assigned to Zinc 220mg twice a day and 56 assigned to SOC	NR	NR	High for mortality and mechanical ventilation; High for symptom resolution, infection and adverse events Notes: Non-blinded study. Concealment of allocation probably				

				inappropriate.			
α-Lipoic acid Uncertainty in potential benefits and harms. Further research is needed.							
Study; publication status	Patients and interventions analyzed	Comorbidities	Additional interventions	Risk of bias and study limitations	Interventions effects vs standard of care and GRADE certainty of the evidence		
RCT							
Zhong et al; ²¹⁹ preprint; 2020	Patients with critical COVID-19 infection. 8 assigned to α-Lipoic acid 1200 mg infusion once daily for 7 days and 9 assigned to standard of care	Median age 63 ± 7, male 76.5%, hypertension 47%, diabetes 23.5%, coronary heart disease 5.9%	NR	Low for mortality and invasive mechanical ventilation; high for symptom resolution, infection and adverse events Notes: Non-blinded study which might have introduced bias to symptoms and adverse events outcomes results.	Mortality: Very low certainty (Control of the Control of the Contr		
					Adverse events: No information		

Appendix 1. Summary of findings tables

Summary of findings table 1.

Population: Patients with severe COVID-19 disease

Intervention: Steroids Comparator: Standard of care

Outcome Timeframe	Study results and measurements	Absolute effect estima Standard of Stero care	Evidence	Plain text summary
Mortality 28 days	Relative risk: 0.89 (CI 95% 0.78 - 1.02) Based on data from 7885 patients in 10 studies	160 142 per 1000 per 10 Difference: 18 fewer 1000 (CI 95% 35 fewer - 3 mo	Due to serious imprecision ¹	Steroids probably decreases mortality
Mechanical ventilation 28 days	Relative risk: 0.84 (CI 95% 0.67 - 1.04) Based on data from 5806 patients in 4 studies Follow up 28	172 per 1000 per 10 Difference: 28 fewer 1000 (CI 95% 57 fewer - 7 me	Due to serious imprecision ²	Steroids probably decreases mechanical ventilation
Symptom resolution or improvement 28 days	Relative risk: 1.32 (CI 95% 1.0 - 1.75) Based on data from 510 patients in 3 studies	606 800 per 1000 per 10 Difference: 194 more 1000 (CI 95% 0 fewer - 455 m	Due to serious risk of bias ³	Steroids probably increases symptom resolution or improvement
Severe adverse events 28 days	Relative risk: 0.89 (CI 95% 0.68 - 1.17) Based on data from 833 patients in 6 studies	102 91 per 1000 per 10 Difference: 11 fewer 1000 (CI 95% 33 fewer - 17 m	Due to serious risk of bias, Due to serious imprecision ⁴	Steroids may have little or no difference on severe adverse events

- 1. **Imprecision: Serious.** 95% CI includes no mortality reduction;
- 2. Imprecision: Serious. 95% CI include no IVM reduction;
- Risk of bias: Serious. Inadequate/lack of blinding of participants and personnel, resulting in potential for performance bias, Inadequate/lack of blinding of outcome assessors, resulting in potential for detection bias;
- 4. **Risk of bias: Serious.** Inadequate/lack of blinding of participants and personnel, resulting in potential for performance bias, Inadequate/lack of blinding of outcome assessors, resulting in potential for detection bias; **Imprecision: Serious.** Low number of patients

Summary of findings table 2.

Population: Patients with COVID-19 infection

Intervention: Remdesivir Comparator: Standard of care

Outcome Timeframe	Study results and measurements	Absolute ef	fect estimates Remdesivir	Certainty of the Evidence (Quality of evidence)	Plain text summary
Mortality 28 days	Relative risk: 0.94 (CI 95% 0.82 - 1.08) Based on data from 7331 patients in 4 studies Follow up Median 28 days	1	150 per 1000 10 fewer per 000 ewer - 13 more)	Low Due to serious imprecision, Due to serious risk of bias ¹	Remdesivir may decrease mortality slightly
Mechanical ventilation 28 days	Relative risk: 0.65 (CI 95% 0.39 - 1.11) Based on data from 6551 patients in 4 studies Follow up Median 28 days	1	112 per 1000 61 fewer per 000 fewer - 19 more)	Low Due to serious risk of bias, Due to serious imprecision ²	Remdesivir may decrease mechanical ventilation requirements
Symptom resolution or improvement 28 days	Relative risk: 1.17 (CI 95% 1.03 - 1.33) Based on data from 1873 patients in 3 studies Follow up 28 days	1	709 per 1000 103 more per 000 nore - 200 more)	Low Due to serious risk of bias, Due to serious imprecision ³	Remdesivir may improve symptom resolution or improvement
Severe adverse events	Relative risk: 0.8 (CI 95% 0.48 - 1.33) Based on data from 1869 patients in 3 studies	1	82 per 1000 20 fewer per 000 ewer - 34 more)	Low Due to serious risk of bias, Due to serious imprecision ⁴	Remdesivir may have little or no difference on severe adverse events

Risk of bias: Serious. Inadequate/lack of blinding of participants and personnel, resulting in potential for performance bias, Inadequate/lack of blinding of outcome assessors, resulting in potential for detection bias; Imprecision: Serious. 95%CI includes significant mortality reduction and increase





Risk of bias: Serious. Inadequate/lack of blinding of participants and personnel, resulting in potential for performance bias, Inadequate/lack of blinding of outcome assessors, resulting in potential for detection bias; Imprecision: Serious. 95% included significant mechanical ventilation requirement reduction and absence of reduction

- 3. **Risk of bias: Serious.** Inadequate/lack of blinding of participants and personnel, resulting in potential for performance bias, Inadequate/lack of blinding of outcome assessors, resulting in potential for detection bias; **Imprecision: Serious.** 95%CI includes significant benefits and absence of benefits
- 4. **Risk of bias: Serious.** Inadequate/lack of blinding of participants and personnel, resulting in potential for performance bias, Inadequate/lack of blinding of outcome assessors, resulting in potential for detection bias; **Imprecision: Serious.** 95%ci included significant severe adverse events increase

Summary of findings table 3.

Population: Patients with COVID-19 infection or exposed to COVID-19

Intervention: Hydroxychloroquine Comparator: Standard of care

Outcome Timeframe	Study results and measurements	Absolute effe	ect estimates	Certainty of the Evidence (Quality of evidence)	Plain text summary
		SOC	HCQ		
Mortality 15 days	Relative risk: 1.08 (CI 95% 0.99 - 1.19) Based on data from 7824 patients in 6 studies	160 per 1000	173 per 1000	Moderate Due to serious risk of bias ¹	HCQ probably increases mortality
	Follow up Median 15 days	Difference: 1 10 (CI 95% 2 fev	00		
Mechanical ventilation 15 days	Relative risk: 1.05 (CI 95% 0.99 - 1.22) Based on data from 6607 patients in 5 studies	173 per 1000	182 per 1000	Moderate Due to serious risk of bias ²	Hcq probably has little or no difference on mechanical ventilation
	Follow up Median 15 days	Difference: 9 more per 1000 (CI 95% 2 fewer - 38 more)			
Symptom resolution or improvement 28 days	Relative risk: 1.05 (CI 95% 0.9 - 1.22) Based on data from 5308 patients in 3 studies Follow up 28 days	606 per 1000 Difference: 3	_	Moderate Due to serious inconsistency ³	Hcq probably has little or no difference on symptom resolution or improvement
	1010w up 20 days	10 (CI 95% 61 fev			
COVID-19 infection (in exposed	Relative risk: 0.9 (CI 95% 0.73 - 1.1) Based on data from 5799	174 per 1000	157 per 1000	Low Due to serious risk of bias, Due to serious imprecision ⁴	Hcq may have little or no difference on covid- 19 infection (in
individuals)	patients in 6 studies	Difference: 1 10 (CI 95% 47 fee	00		exposed individuals)
Severe adverse events	Relative risk: 1.1 (CI 95% 0.77 - 1.57)	102 per 1000	112 per 1000	Low	

	Based on data from 3234 patients in 5 studies	Difference: 10 more per 1000 (CI 95% 23 fewer - 58 more)	Due to serious risk of bias, Due to serious imprecision ⁵	Hcq may have little or no difference on severe adverse events	
--	---	--	---	---	--

- Risk of bias: Serious. Inadequate/lack of blinding of participants and personnel, resulting in potential for performance bias, Inadequate/lack of blinding of outcome assessors, resulting in potential for detection bias
- Risk of bias: Serious. Inadequate/lack of blinding of participants and personnel, resulting in potential for performance bias, Inadequate/lack of blinding of outcome assessors, resulting in potential for detection bias
- Risk of bias: No serious. Inadequate/lack of blinding of participants and personnel, resulting in potential for performance bias, Inadequate/lack of blinding of outcome assessors, resulting in potential for detection bias; Inconsistency: Serious. 12 82%; Imprecision: No serious. Secondary to inconsistency
- 4. **Risk of bias: Serious.** Inadequate/lack of blinding of participants and personnel, resulting in potential for performance bias, Inadequate/lack of blinding of outcome assessors, resulting in potential for detection bias; **Imprecision: Serious.** 95%CI includes no infection reduction
- Risk of bias: Serious. Inadequate/lack of blinding of participants and personnel, resulting in potential for performance bias, Inadequate/lack of blinding of outcome assessors, resulting in potential for detection bias; Imprecision: Serious. Low number of patients



Summary of findings table 4.

Population: Patients with COVID-19 infection

Intervention: Lopinavir-Ritonavir Comparator: Standard of care

Outcome Timeframe	Study results and measurements	Absolute effe	ect estimates	Certainty of the Evidence (Quality of evidence)	Plain text summary
Mortality 28 days	Relative risk: 1.02 (CI 95% 0.92 - 1.12) Based on data from 8010 patients in 3 studies Follow up Median 28 days	160 per 1000 Difference: 100 (CI 95% 13 fev	00	Moderate Due to serious imprecision ¹	Lpv probably has little or no difference on mortality
Mechanical ventilation 28 days	Relative risk: 1.07 (CI 95% 0.98 - 1.17) Based on data from 7580 patients in 3 studies Follow up Median 28 days	173 per 1000 Difference: 1 100 (CI 95% 3 few	00	High	Lpv does not reduce mechanical ventilation
Symptom resolution or improvement 28 days	Relative risk: 1.03 (CI 95% 0.92 - 1.15) Based on data from 5239 patients in 2 studies Follow up 28 days	606 per 1000 Difference: 1 100 (CI 95% 48 fee	00	Moderate Due to serious risk of bias ²	Lpv probably has little or no difference on symptom resolution or improvement
Severe adverse events	Relative risk: 0.6 (CI 95% 0.37 - 0.98) Based on data from 199 patients in 1 study	102 per 1000 Difference: 4 100 (CI 95% 64 fe	00	Low Due to serious risk of bias, Due to serious imprecision ³	Lpv may have little or no difference on severe adverse events

- 1. Imprecision: Serious. 95% CI includes significant mortality reduction and increase
- Risk of bias: Serious. Inadequate/lack of blinding of participants and personnel, resulting in potential for performance bias, Inadequate/lack of blinding of outcome assessors, resulting in potential for detection bias; Imprecision: No serious. Secondary to inconsistency
- 3. **Risk of bias: Serious.** Inadequate/lack of blinding of participants and personnel, resulting in potential for performance bias, Inadequate/lack of blinding of outcome assessors, resulting in potential for detection bias; **Imprecision: Serious.** Low number of patients

Summary of findings table 5.

Population: Patients with COVID-19 infection

Intervention: Convalescent plasma Comparator: Standard of care

Outcome Timeframe	Study results and measurements	Absolute effe	ct estimates	Certainty of the Evidence (Quality of evidence)	Plain text summary
		SOC	CP		
Mortality 28 days	Relative risk: 0.84 (CI 95% 0.64 - 1.11) Based on data from 1376 patients in 9 studies Follow up Median 28 days	160 per 1000 Difference: 2 100 (CI 95% 58 few	00	Very Low Due to serious imprecision, Due to serious risk of bias, Due to serious inconsistency ¹	It is uncertain if CP reduces mortality
Mechanical ventilation 28 days	Relative risk: 0.78 (CI 95% 0.51 - 1.17) Based on data from 545 patients in 2 studies Follow up Median 28 days	173 per 1000 Difference: 3: 100 (CI 95% 85 few	00	Very Low Due to serious risk of bias, Due to very serious imprecision ²	We are uncertain whether CP increases or decreases mechanical ventilation
Symptom resolution or improvement 28 days	Relative risk: 1.03 (CI 95% 0.89 - 1.2) Based on data from 653 patients in 3 studies Follow up 28 days	606 per 1000 Difference: 1 100 (CI 95% 67 few	00	Very Low Due to serious risk of bias, Due to serious imprecision, Due to very serious risk of bias ³	We are uncertain whether CP increases or decreases symptom resolution or improvement
Severe adverse events	Relative risk: 1.26 (CI 95% 0.83 - 1.9) Based on data from 81 patients in 1 study	102 per 1000 Difference: 2 100 (CI 95% 17 few	00	Very Low Due to serious risk of bias, Due to serious imprecision, Due to very serious imprecision ⁴	We are uncertain whether cp increases or decreases severe adverse events
Specific severe adverse events	Based on data from 20000 patients in 1 study	Observed ris adverse events 0.1%, TACO allergic reac	were: TRALI 0.1%, severe	Very Low Due to very serious risk of bias ⁵	We are uncertain whether lpv increases or decreases severe adverse events

- Risk of bias: Serious. Inadequate/lack of blinding of participants and personnel, resulting in potential for performance bias, Inadequate/lack of blinding of outcome assessors, resulting in potential for detection bias; Inconsistency: Serious. Point estimates vary widely; Imprecision: Serious. 95%CI includes significant mortality reduction and increase
- Risk of bias: Serious. Inadequate/lack of blinding of participants and personnel, resulting in potential for performance bias, Inadequate/lack of blinding of outcome assessors, resulting in potential for detection bias; Imprecision: Very Serious. Wide confidence intervals
- 3. **Risk of bias: Very Serious.** Inadequate/lack of blinding of participants and personnel, resulting in potential for performance bias, Inadequate/lack of blinding of outcome assessors, resulting in potential for detection bias, Inadequate concealment of allocation during randomization process, resulting in potential for selection bias; **Imprecision: Serious.** Low number of patients
- 4. **Risk of bias: Serious.** Inadequate/lack of blinding of participants and personnel, resulting in potential for performance bias, Inadequate/lack of blinding of outcome assessors, resulting in potential for detection bias; **Imprecision: Very Serious.** Low number of patients, Wide confidence intervals
- Risk of bias: Very Serious. Although adverse events were rare, we assume that some might have been missed and assumed as related
 to disease progression. RCTs are needed to determine interventions' safety.



Summary of findings table 6.

Population: Patients with COVID-19 infection

Intervention: Tocilizumab Comparator: Standard of care

Outcome Timeframe	Study results and measurements	Absolute effe	ect estimates TCZ	Certainty of the Evidence (Quality of evidence)	Plain text summary
Mortality 28 days	Relative risk: 1.01 (CI 95% 0.77 - 1.32) Based on data from 2234 patients in 7 studies Follow up Median 28 days	160 per 1000 Difference: 10 (CI 95% 37 fee	=	Low Due to serious imprecision, Due to serious risk of bias ¹	Tcz may decrease mortality
Mechanical ventilation 28 days	Relative risk: 0.77 (CI 95% 0.66 - 0.9) Based on data from 1700 patients in 6 studies Follow up Median 28 days	173 per 1000 Difference: 4 10 (CI 95% 59 fev	-	Moderate Due to serious risk of bias ²	Tcz probably decreases mechanical ventilation requirement
Symptom resolution or improvement 28 days	Relative risk: 1.04 (CI 95% 0.96 - 1.12) Based on data from 433 patients in 3 studies Follow up 28 days	606 per 1000 Difference: 2 10 (CI 95% 24 fee	_	Low Due to serious imprecision, Due to serious risk of bias ³	Tcz may have little or no difference on symptom resolution or improvement
Severe adverse events	Relative risk: 0.89 (CI 95% 0.75 - 1.07) Based on data from 2312 patients in 8 studies	102 per 1000 Difference: 1 10 (CI 95% 25 fe	00	Moderate Due to serious risk of bias ⁴	Tcz probably has little or no difference on severe adverse events

Risk of bias: Serious. Inconsistency between blinded and unblinded studies; Imprecision: Serious. 95%CI includes significant
mortality reduction and increase;



^{2.} **Risk of bias: Serious.** Inadequate/lack of blinding of participants and personnel, resulting in potential for performance bias; **Imprecision: No serious.** 95% included significant and trivial reduction mechanical ventilation requirement reduction;

^{3.} Risk of bias: Serious. Imprecision: Serious. 95%CI includes significant benefits and absence of benefits;

^{4.} **Risk of bias: Serious. Imprecision: No serious.** 95%ci included significant severe adverse events increase;

Summary of findings table 7.

Population: Patients with COVID-19 infection

Intervention: Anticoagulants Comparator: Standard of care

Outcome Timeframe	Study results and measurements	Absolute effo	ACO	Certainty of the Evidence (Quality of evidence)	Plain text summary
Mortality: Therapeutic dose (i.e enoxaparin 1mg/kg every 12 hs) vs. prophylactic dose (i.e enoxaparin 40mg a day) ¹ 28 days	Relative risk: 2.02 (CI 95% 0.7 - 5.8) Based on data from 2409 patients in 5 studies	160 per 1000 Difference: 1 10 (CI 95% 48 few	00	Very Low Due to very serious risk of bias, Due to very serious imprecision ²	We are uncertain whether ACO in therapeutic dose increases or decreases mortality in comparison to ACO in prophylactic dose
Mortality: Intermediate dose (i.e enoxaparin 40mg every 12 hs) vs. prophylactic dose (i.e enoxaparin 40mg a day) ³ 28 days	Relative risk: 0.29 (CI 95% 0.13 - 0.64) Based on data from 843 patients in 2 studies	160 per 1000 Difference: 1 10 (CI 95% 139 fe	00	Very Low Due to very serious risk of bias ⁴	We are uncertain whether ACO intermediate dose increases or decreases mortality in comparison to ACO prophylactic dose

- 1. Therapeutic dose (i.e enoxaparin 1mg/kg every 12 hs) vs. prophylactic dose (i.e enoxaparin 40mg a day)
- 2. Risk of bias: Very Serious. Imprecision: Very Serious. 95%CI includes significant mortality reduction and increase
- 3. Therapeutic dose (i.e enoxaparin 40mg every 12 hs) vs. prophylactic dose (i.e enoxaparin 40mg a day)
- 4. Risk of bias: Very Serious.



Summary of findings table 8.

Population: Patients with COVID-19 infection Intervention: Non-steroids anti-inflammatory drugs

Outcome Timeframe	Study results and measurements	Absolute eff	ect estimates NSAID	Certainty of the Evidence (Quality of evidence)	Plain text summary
Mortality 28 days	Odds Ratio: 0.83 (CI 95% 0.66 - 1.05) Based on data from 2465490 patients in 6 studies	10	137 per 1000 23 fewer per 100 ewer - 7 more)	Very Low Due to very serious risk of bias ¹	We are uncertain whether NSAID increases or decreases mortality

^{1.} Risk of bias: Very Serious.



Summary of findings table 9.

Population: Patients with COVID-19 infection

Intervention: Interferon Beta-1a Comparator: Standard of care

Outcome Timeframe	Study results and measurements	Absolute effe	ect estimates IFN	Certainty of the Evidence (Quality of evidence)	Plain text summary
Mortality 28 days	Relative risk: 1.04 (CI 95% 0.88 - 1.23) Based on data from 4242 patients in 3 studies Follow up Median 28 days	160 per 1000 Difference: 100 (CI 95% 19 few	00	Moderate Due to serious imprecision ¹	IFN probably has little or no difference on mortality
Mechanical ventilation 28 days	Relative risk: 0.98 (CI 95% 0.83 - 1.16) Based on data from 3981 patients in 3 studies Follow up 28 days	173 per 1000 Difference: 1 100 (CI 95% 29 fee	00	Moderate Due to serious imprecision ²	IFN probably has little or no difference on mechanical ventilation
Symptom resolution or improvement 28 days	Hazard Ratio: 1.1 (CI 95% 0.64 - 1.87) Based on data from 121 patients in 2 studies Follow up 28 days	606 per 1000 Difference: 3 100 (CI 95% 157 few	00	Very Low Due to serious risk of bias, Due to very serious imprecision ³	We are uncertain whether IFN increases or decreases symptom resolution or improvement
Symptom resolution or improvement (inhaled) ⁴ 30 days	Hazard Ratio: 2.19 (CI 95% 1.03 - 4.69) Based on data from 81 patients in 1 study Follow up 28 days	606 per 1000 Difference: 2 100 (CI 95% 11 mo	00	Low Due to very serious imprecision ⁵	IFN (inhaled) may increase symptom resolution or improvement

- 1. **Imprecision: Serious.** 95%CI includes significant mortality reduction and increase;
- Risk of bias: No serious. Inadequate/lack of blinding of participants and personnel, resulting in potential for performance bias, Inadequate/lack of blinding of outcome assessors, resulting in potential for detection bias; Imprecision: Serious. 95% included significant mechanical ventilation requirement reduction and increase;
- 3. Risk of bias: Serious. Inadequate/lack of blinding of participants and personnel, resulting in potential for performance bias, Inadequate/lack of blinding of outcome assessors, resulting in potential for detection bias, Inadequate concealment of allocation during randomization process, resulting in potential for selection bias; Imprecision: Very Serious. 95%CI includes significant benefits and absence of benefits;
- 4. Nebulizations
- 5. Imprecision: Very Serious. 95%CI includes significant benefits and absence of benefits





Summary of findings table 10.

Population: Patients with COVID-19 infection

Intervention: Favipiravir Comparator: Standard of care

Outcome Timeframe	Study results and measurements	Absolute effe	ect estimates Favipravir	Certainty of the Evidence (Quality of evidence)	Plain text summary
Mortality 28 days	Relative risk: 0.34 (CI 95% 0.01 - 8.38) Based on data from patients in 1 study Follow up Median 28 days	10	54 per 1000 06 fewer per 00 ver - 1181 more)	Very Low Due to serious risk of bias, Due to very serious imprecision ¹	We are uncertain whether favipravir increases or decreases mortality
Symptom resolution or improvement 28 days	Relative risk: 1.3 (CI 95% 1.09 - 1.55) Based on data from 759 patients in 6 studies Follow up 28 days		788 per 1000 82 more per 00 ore - 333 more)	Low Due to very serious imprecision, Due to serious imprecision ²	Favipravir may increase symptom resolution or improvement
Severe adverse events ³ 30 days	Relative risk: 1.02 (CI 95% 0.32 - 3.23) Based on data from 163 patients in 1 study Follow up 28 days	10	618 per 1000 12 more per 00 ver - 1351 more)	Very Low Due to very serious imprecision ⁴	IFN (inhaled) may increase symptom resolution or improvement

- 1. Risk of bias: Serious. Imprecision: Very Serious. 95% CI includes significant mortality reduction and increase;
- Risk of bias: Serious. Inadequate/lack of blinding of participants and personnel, resulting in potential for performance bias, Inadequate/lack of blinding of outcome assessors, resulting in potential for detection bias, Inadequate concealment of allocation during randomization process, resulting in potential for selection bias; Imprecision: Serious. 95%CI includes significant benefits and absence of benefits;
- 3. Nebulizations
- 4. **Imprecision: Very Serious.** 95%CI includes significant benefits and absence of benefits;



Summary of findings table 11.

Population: Patients with COVID-19 infection

Intervention: Ivermectin Comparator: Standard of care

Outcome Timeframe	Study results and measurements	Absolute eff	ect estimates Ivermectin	Certainty of the Evidence (Quality of evidence)	Plain text summary
Mortality	Relative risk: 0.26 (CI 95% 0.14 - 0.49) Based on data from 1255 patients in 7 studies	10	42 per 1000 18 fewer per 100 ewer - 82 fewer)	Very Low Due to very serious risk of bias, Due to serious imprecision, Due to serious indirectness, Due to serious publication bias ¹	We are uncertain whether ivermectin increases or decreases mortality
Mechanical ventilation	Relative risk: 0.2 (CI 95% 0.02 - 1.72) Based on data from 122 patients in 1 study	10	35 per 1000 38 fewer per 100 wer - 125 more)	Very Low Due to very serious risk of bias, Due to serious imprecision, Due to serious indirectness, Due to serious publication bias ²	We are uncertain whether ivermectin increases or decreases mortality
Symptom resolution or improvement	Relative risk: 1.26 (CI 95% 1.05 - 1.52) Based on data from 1101 patients in 7 studies	10	764 per 1000 58 more per 1000 ore - 315 more)	Very Low Due to very serious risk of bias, Due to serious indirectness, Due to serious inconsistency, Due to serious publication bias ³	We are uncertain whether ivermectin increases or decreases symptom resolution or improvement
Symptomatic infection ⁴	Relative risk: 0.14 (CI 95% 0.09 - 0.21) Based on data from 738 patients in 3 studies	10	24 per 1000 50 fewer per 00 wer - 137 fewer)	Very Low Due to very serious risk of bias, Due to serious imprecision ⁵	We are uncertain whether ivermectin increases or decreases symptomatic infection
Severe adverse events	Relative risk: 3.02 (CI 95% 0.34 - 26.5)	102 per 1000	308 per 1000	Very Low	We are uncertain whether ivermectin

Based on data from 395 patients in 2 studies Follow up 28 days	Difference: 206 more per 1000 (CI 95% 67 fewer - 2601 more)	Due to very serious imprecision, Due to very serious risk of bias, Due to serious publication bias ⁶	increases or decreases severe adverse events
--	--	---	---

- 1. Risk of bias: Very Serious. Inadequate concealment of allocation during randomization process, resulting in potential for selection bias, Inadequate/lack of blinding of participants and personnel, resulting in potential for performance bias, Inadequate/lack of blinding of outcome assessors, resulting in potential for detection bias; Indirectness: Serious. Most events from studies that compared ivermectin against hydroxychloroquine; Imprecision: Serious. Few events, optimal information size not met (n=52); Publication bias; Serious.
- 2. Risk of bias: Very Serious. Inadequate concealment of allocation during randomization process, resulting in potential for selection bias, Inadequate/lack of blinding of participants and personnel, resulting in potential for performance bias, Inadequate/lack of blinding of outcome assessors, resulting in potential for detection bias; Indirectness: Serious. Most events from studies that compared ivermectin against hydroxychloroquine; Imprecision: Serious. Few events, optimal information size not met (n=52); Publication bias: Serious.
- 3. **Risk of bias: Very Serious.** Inadequate concealment of allocation during randomization process, resulting in potential for selection bias, Inadequate/lack of blinding of participants and personnel, resulting in potential for performance bias, Inadequate/lack of blinding of outcome assessors, resulting in potential for detection bias; **Inconsistency: Serious.** The direction of the effect is not consistent between the included studies; **Indirectness: Serious.** Most events from studies that compared ivermectin against hydroxychloroquine; **Publication bias: Serious.**
- 4. Symptomatic infection in persons at risk or exposed to SARS-COV2
- 5. **Risk of bias: Very Serious.** Inadequate concealment of allocation during randomization process, resulting in potential for selection bias, Inadequate/lack of blinding of participants and personnel, resulting in potential for performance bias, Inadequate/lack of blinding of outcome assessors, resulting in potential for detection bias; **Imprecision: Serious.** Few events, optimal information size not met (n=86):
- 6. **Risk of bias: Very Serious.** Inadequate concealment of allocation during randomization process, resulting in potential for selection bias, Inadequate/lack of blinding of participants and personnel, resulting in potential for performance bias, Inadequate/lack of blinding of outcome assessors, resulting in potential for detection bias; **Imprecision: Very Serious.** 95%CI includes significant benefits and absence of benefits; **Publication bias: Serious.**



Summary of findings table 12.

Population: Patients with COVID-19 infection

Intervention: Azythromicin Comparator: Standard of care

Outcome Timeframe	Study results and measurements	Absolute ef	fect estimates Azythromicin	Certainty of the Evidence (Quality of evidence)	Plain text summary
Mortality	Relative risk: 1.01 (CI 95% 0.92 - 1.1) Based on data from 8272 patients in 3 studies		162 per 1000 more per 1000 ewer - 16 more)	Moderate Due to serious imprecision ¹	Azythromicin probably has little or no difference on mortality
Invasive mechanical ventilation	Relative risk: 0.94 (CI 95% 0.79 - 1.14) Based on data from 7423 patients in 2 studies		163 per 1000 fewer per 1000 ewer - 24 more)	Moderate Due to serious imprecision ²	Azythromicin probably has little or no difference on invasive mechanical ventilation
Symptom resolution or improvement ³	Relative risk: 1.01 (CI 95% 0.98 - 1.05) Based on data from 8161 patients in 2 studies		612 per 1000 more per 1000 ewer - 30 more)	High	Azythromicin has little or no difference on symptom resolution or improvement
Severe adverse events	Relative risk: 1.23 (CI 95% 0.51 - 2.96) Based on data from 439 patients in 1 study Follow up 28 days		125 per 1000 6 more per 1000 ewer - 200 more)	Very Low Due to very serious imprecision, Due to very serious risk of bias ⁴	We are uncertain whether azythromicin increases or decreases severe adverse events

- 1. **Imprecision: Serious.** 95%CI includes significant benefits and harms;
- 2. Imprecision: Serious. 95%CI includes significant benefits and harms;
- 3. Symptomatic infection in persons at risk or exposed to SARS-COV2
- 4. Risk of bias: Serious. Inadequate concealment of allocation during randomization process, resulting in potential for selection bias, Inadequate/lack of blinding of participants and personnel, resulting in potential for performance bias, Inadequate/lack of blinding of outcome assessors, resulting in potential for detection bias; Imprecision: Very Serious. 95%CI includes significant benefits and absence of benefits



Summary of findings table 13.

Population: Patients with COVID-19 infection

Intervention: Colchicine Comparator: Standard of care

Outcome Timeframe	Study results and measurements	Absolute eff	fect estimates Colchicine	Certainty of the Evidence (Quality of evidence)	Plain text summary
Mortality	Relative risk: 0.48 (CI 95% 0.18 - 1.28) Based on data from 4593 patients in 2 studies	10	77 per 1000 83 fewer per 000 ewer - 45 more)	Low Due to serious imprecision, Due to very serious imprecision ¹	Colchicine may decrease mortality
Invasive mechanical ventilation	Relative risk: 0.48 (CI 95% 0.24 - 0.96) Based on data from 4593 patients in 2 studies Follow up 30 days	10	83 per 1000 90 fewer per 000 fewer - 7 fewer)	Moderate Due to serious imprecision ²	Colchicine probably decreases invasive mechanical ventilation
Severe adverse events	Relative risk: 0.78 (CI 95% 0.61 - 1.0) Based on data from 4488 patients in 1 study Follow up 30 days	10	80 per 1000 22 fewer per 000 ewer - 0 fewer)	High 3	Colchicine has little or no difference on severe adverse events
Pulmonary embolism	Relative risk: 5.55 (CI 95% 1.23 - 25.0) Based on data from 4399 patients in 1 study Follow up 30 days	10	5.0 per 1000 4.1 more per 000 nore - 21.6 more)	Low Due to very serious imprecision ⁴	Colchicine may have little or no difference on pulmonary embolism

- 1. **Imprecision: Very Serious.** 95%CI includes significant benefits and harms;
- 2. **Imprecision: Serious.** Low number of patients;
- 3. Risk of bias: No serious. Inadequate concealment of allocation during randomization process, resulting in potential for selection bias, Inadequate/lack of blinding of participants and personnel, resulting in potential for performance bias, Inadequate/lack of blinding of outcome assessors, resulting in potential for detection bias; Imprecision: No serious. 95%CI includes significant benefits and absence of benefits;
- 4. Risk of bias: No serious. Inadequate concealment of allocation during randomization process, resulting in potential for selection bias, Inadequate/lack of blinding of participants and personnel, resulting in potential for performance bias, Inadequate/lack of blinding of outcome assessors, resulting in potential for detection bias; Imprecision: Very Serious. 95%CI includes significant benefits and absence of benefits, Low number of patients, Wide confidence intervals;



References

- 1. World Health Organization. Commentaries: Off-label use of medicines for COVID-19 (Scientific brief, 31 March 2020) [Internet]. Geneva: World Health Organization; 2020 [cited 7 December 2020]. Available from: https://www.who.int/news-room/commentaries/detail/off-label-use-of-medicines-for-covid-19
- 2. The L·OVE Platform. Methods for the special L·OVE of coronavirus infection [Internet] Santiago: Epistemonikos Foundation; 2020 [cited 7 December 2020]. Available from: https://app.iloveevidence.com/covid-19
- 3. World Health Organization. WHO R&D Blueprint novel Coronavirus: outline of trial designs for experimental therapeutics. WHO reference number WHO/HEO/R&D Blueprint (nCoV)/2020.4. Geneva: World Health Organization; 2020. Available at: https://apps.who.int/iris/bitstream/handle/10665/330694/WHO-HEO-RDBlueprintnCoV-2020.4-eng.pdf?ua=1
- 4. Schünemann HJ, Cuello C, Akl EA, Mustafa RA, Meerpohl JJ, Thayer K, et al. GRADE Guidelines: 18. How ROBINS-I and other tools to assess risk of bias in nonrandomized studies should be used to rate the certainty of a body of evidence. J Clin Epidemiol 2019;111(July):105–14. Available from: https://doi.org/10.1016/j.jclinepi.2018.01.012.
- Docherty AB, Mulholland RH, Lone NI, Cheyne CP, De Angelis D, Diaz-Ordaz K, et al. Changes in UK hospital mortality in the first wave of COVID-19: the ISARIC WHO Clinical Characterisation Protocol prospective multicentre observational cohort study. MedRxiv 2020. Available from: http://medrxiv.org/lookup/doi/10.1101/2020.12.19.20248559
- 6. International Severe Acute Respiratory and emerging Infections Consortium, Hall M, Pritchard M, Dankwa EA, Baillie JK, Carson G, et al. ISARIC Clinical Data Report 20 November 2020 [Internet]. MedRxiv 2020. Available from: http://medrxiv.org/lookup/doi/10.1101/2020.07.17.20155218
- 7. Chu DK, Akl EA, Duda S, Solo K, Yaacoub S, Schünemann HJ, et al. Physical distancing, face masks, and eye protection to prevent person-to-person transmission of SARS-CoV-2 and COVID-19: a systematic review and meta-analysis. Lancet 2020;395:1973-1987. Available from: https://doi.org/10.1016/S0140-6736(20)31142-9.
- 8. Sterne JAC, Savović J, Page MJ, Elbers RG, Blencowe NS, Boutron I, et al. RoB 2: A revised tool for assessing risk of bias in randomised trials. BMJ 2019;366:14898. Available from: https://doi.org/10.1136/bmj.14898.
- 9. Guyatt GH, Oxman AD, Vist GE, et al. GRADE: an emerging consensus on rating quality of evidence and strength of recommendations. BMJ 2008; 336: 924–26.





- 10. Axfors C, Schmitt AM, Janiaud P, van 't Hooft J, Abd-Elsalam S, Abdo EF, et al. Mortality outcomes with hydroxychloroquine and chloroquine in COVID-19: an international collaborative meta-analysis of randomized trials [Preprint]. MedRxiv 2020. Available from: https://doi.org/10.1101/2020.09.16.20194571.
- 11. Fontana P, Casini A, Robert-Ebadi H, Glauser F, Righini M, Blondon M. Venous thromboembolism in COVID-19: systematic review of reported risks and current guidelines. Swiss Med Wkly 2020;150:w20301. Available from: https://doi.org/10.4414/smw.2020.20301.
- 12. Pan-American Health Organization. Guidelines for critical care of seriously ill adult patients with coronavirus (COVID-19) in the Americas: short version v-1. Washington DC: PAHO;2020. Available from: https://iris.paho.org/handle/10665.2/52184
- 13. Yuan X, Yi W, Liu B, Tian S, Cao F, Wang R, et al. Pulmonary radiological change of COVID-19 patients with 99mTc-MDP treatment [Preprint]. MedRxiv 2020. Available from: https://doi.org/10.1101/2020.04.07.20054767.
- 14. Cohen JB, Hanff TC, William P, Sweitzer N, Rosado-Santander NR, Medina C, et al. Continuation versus discontinuation of renin-angiotensin system inhibitors in patients admitted to hospital with COVID-19: a prospective, randomised, open-label trial. Lancet Respir Med. 2021 Jan 7.
- 15. Lopes RD, Macedo AVS, de Barros E Silva PGM, Moll-Bernardes RJ, dos Santos TM, Mazza L, et al. Effect of Discontinuing vs Continuing Angiotensin-Converting Enzyme Inhibitors and Angiotensin II Receptor Blockers on Days Alive and Out of the Hospital in Patients Admitted With COVID-19: A Randomized Clinical Trial. JAMA. 2021 Jan 19;325(3):254.
- 16. Bureau S, Dougados M, Tibi A, Azoulay E, Cadranel J, Emmerich J, et al. Effect of anakinra versus usual care in adults in hospital with COVID-19 and mild-to-moderate pneumonia (CORIMUNO-ANA-1): a randomised controlled trial. The Lancet Respiratory Medicine. 2021 Jan;S2213260020305567.
- 17. Bertoldi Lemos AC, do Espírito Santo DA, Salvetti MC, Gilio RN, Agra LB, Pazin-Filho A, Miranda CH. Therapeutic versus prophylactic anticoagulation for severe COVID-19: a randomized phase II clinical trial (HESACOVID). Thromb Res 2020;196:359-366. Available from: https://doi.org/10.1016/j.thromres.2020.09.026.
- 18. Ning T, Bai H, Chen X, Gong J, Li D, Sun Z. Anticoagulant treatment is associated with decreased mortality in severe coronavirus disease 2019 patients with coagulopathy. J Thromb Haemostasis 2020;18(5):1094–99. Available from: https://doi.org/10.1111/jth.14817.





- 19. Motta JK, Ogunnaike RO, Shah R, Stroever S, Cedeno HV, Thapa SK, et al. Clinical outcomes with the use of prophylactic versus therapeutic anticoagulation in COVID-19 [Preprint]. MedRxiv 2020. Available from: https://doi.org/10.1101/2020.07.20.20147769.
- 20. Ayerbe L, Risco C, Ayis S. The association between treatment with heparin and survival in patients with COVID-19. J Thromb Thrombol 2020;50(2):298–301. Available from: https://doi.org/10.1007/s11239-020-02162-z.
- 21. Stabile M, Aschieri D, Maestri C, Rosato L, Novara P, Lanati G, et al. COVID-19 and low molecular weight heparin therapy: retrospective study of 257 patients [Preprint]. ResearchSquare 2020. Available from: https://doi.org/10.21203/rs.3.rs-57730/v1.
- 22. Jonmarker S, Hollenberg J, Dahlberg M, Stackelberg O, Litorell J, Everhov Å, et al. Dosing of thromboprophylaxis and mortality in critically ill COVID-19 patients [Preprint]. MedRxiv 2020. Available from: https://doi.org/10.1101/2020.09.17.20195867.
- 23. Patel NG, Bhasin A, Feinglass JM, Belknap SM, Angarone MP, Cohen ER, Barsuk JH. Clinical outcomes of hospitalized patients with COVID-19 on therapeutic anticoagulants [Preprint]. MedRxiv 2020. Available from: https://doi.org/10.1101/2020.08.22.20179911.
- 24. Schiavone M, Gasperetti A, Mancone M, Curnis A, Mascioli G, Mitacchione G, et al. Oral anticoagulation and clinical outcomes in COVID-19: an Italian multicenter experience [In Press]. Int J Cardiol 2020. Available from: https://doi.org/10.1016/j.ijcard.2020.09.001.
- 25. Musoke N, Lo KB, Albano J, Peterson E, Bhargav R, Gul F, et al. Anticoagulation and bleeding risk in patients with COVID-19. Thromb Res 2020;196:227–30. Available from: https://doi.org/10.1016/j.thromres.2020.08.035.
- 26. Hsu A, Liu Y, Zayac AS, Olszewski AJ, Reagan JL. Intensity of anticoagulation and survival in patients hospitalized with COVID-19 pneumonia. Thromb Res 2020;196: 375–78. Available from: https://doi.org/10.1016/j.thromres.2020.09.030.
- 27. Paolisso P, Bergamaschi L, D'Angelo EC, Donati F, Giannella M, Tedeschi S, et al. Preliminary experience with low molecular weight heparin strategy in COVID-19 patients. Front Pharmacol 2020;11:1124. Available from: https://doi.org/10.3389/fphar.2020.01124.
- 28. Ferguson JS, Volk TV, Flanigan J, Chernaik A. Empiric therapeutic anticoagulation and mortality in critically ill patients with respiratory failure from SARS-CoV-2: a retrospective cohort study. J Clin Pharmacol 2020;60(11):1411–15. Available from: https://doi.org/10.1002/jcph.1749.
- 29. Muoi T, Chang DR, Govindarajulu US, Kane E, Fuster V, Kohli-Seth R, et al. Therapeutic anticoagulation is associated with decreased mortality in mechanically ventilated COVID-19 patients [Preprint]. MedRxiv 2020. Available from: https://doi.org/10.1101/2020.05.30.20117929.



- 30. Secco E, Pasqualetto MC, Bombardini T, Picano E, Rigo F. A possible benefit from therapeutic anticoagulation in COVID-19: the Dolo Hospital experience in Veneto, Italy. Kardiol Pol 2020;78:919-21. Available from: https://doi.org/10.33963/KP.15489.
- 31. Gonzalez-Porras JR, Belhassen-Garcia M, Lopez-Bernus A, Vaquero-Roncero LM, Rodriguez B, Carbonell C, et al. Low molecular weight heparin in adults inpatient COVID-19 (4/22/2020) [Preprint]. Available from SSRN: https://doi.org/10.2139/ssrn.3586665.
- 32. Nadkarni GN, Lala A, Bagiella E, Chang HL, Moreno PR, Pujadas E, et al. Anticoagulation, bleeding, mortality, and pathology in hospitalized patients with COVID-19. J Am Coll Cardiol 2020;76(16):1815–26. Available from: https://doi.org/10.1016/j.jacc.2020.08.041.
- 33. Mehboob R, Ahmad F, Qayyum A, Rana MA, Tariq MA, Akram J. Aprepitant as a combinant with dexamethasone reduces the inflammation via neurokinin 1 receptor antagonism in severe to critical COVID-19 patients and potentiates respiratory recovery: a novel therapeutic approach [Preprint]. MedRxiv 2020. Available from: https://doi.org/10.1101/2020.08.01.20166678.
- 34. Miller J, Bruen C, Schnaus M, Zhang J, Ali S, Lind A, et al. Auxora versus standard of care for the treatment of severe or critical COVID-19 pneumonia: results from a randomized controlled trial. Crit Care 2020;24(1):502. Available from: https://doi.org/10.1186/s13054-020-03220-x.
- 35. Sekhavati E, Jafari F, SeyedAlinaghi S, Jamali Moghadam Siahkali S, Sadr S, Tabarestani M, et al. Safety and effectiveness of azithromycin in patients with COVID-19: an open-label randomized trial. Int Journal Antimicrob Ag 2020;56(4):106143. Available from: https://doi.org/10.1016/j.ijantimicag.2020.106143.
- 36. Guvenmez O, Keskin H, Ay B, Birinci S, Kanca MF. The comparison of the effectiveness of lincocin® and azitro® in the treatment of COVID-19-associated pneumonia: a prospective study. J Popul Ther Clin Pharmacol 2020;27(S Pt1):e5–10. Available from: https://doi.org/10.15586/jptcp.v27iSP1.684.
- 37. Furtado RHM, Berwanger O, Fonseca HA, Corrêa TD, Ferraz LR, Lapa MG, et al. Azithromycin in addition to standard of care versus standard of care alone in the treatment of patients admitted to the hospital with severe COVID-19 in Brazil (COALITION II): a randomised clinical trial. Lancet 2020;396:959-67. Available from: https://doi.org/10.1016/S0140-6736(20)31862-6.
- 38. Horby PW, Roddick A, Spata E, Staplin N, Emberson JR, Pessoa-Amorim G, Peto L, et al. 2020. Azithromycin in Hospitalised Patients with COVID-19 (RECOVERY): A Randomised, Controlled, Open-Label, Platform Trial. Preprint. Infectious Diseases (except HIV/AIDS). https://doi.org/10.1101/2020.12.10.20245944.





- 39. Ren Z, Luo H, Yu Z, Song J, Liang L, Wang L, et al. A randomized, open-label, controlled clinical trial of azvudine tablets in the treatment of mild and common COVID-19, a pilot study. Adv Sci 2020;7:2001435. Available from: https://doi.org/10.1002/advs.202001435.
- 40. Kalil AC., Patterson TF, Mehta AK, Tomashek KM, Wolfe CR, Ghazaryan V, Marconi VC, et al. 2020. Baricitinib plus Remdesivir for Hospitalized Adults with Covid-19. New England Journal of Medicine, December, NEJMoa2031994. https://doi.org/10.1056/NEJMoa2031994.
- 41. Lou Y, Liu L, Qiu Y. Clinical outcomes and plasma concentrations of baloxavir marboxil and favipiravir in COVID-19 patients: an exploratory randomized, controlled trial [Preprint]. MedRxiv 2020. Availble from: https://doi.org/10.1101/2020.04.29.20085761.
- 42. Chen P, Nirula A, Heller B, Gottlieb RL, Boscia J, Morris J, et al. SARS-CoV-2 neutralizing antibody LY-CoV555 in outpatients with COVID-19. N Engl J Med 2020; NEJMoa2029849. Available from: https://doi.org/10.1056/NEJMoa2029849.
- 43. ACTIV-3/TICO LY-CoV555 Study Group. A Neutralizing Monoclonal Antibody for Hospitalized Patients with Covid-19. N Engl J Med. 2020 Dec 22;NEJMoa2033130.
- 44. Gottlieb RL, Nirula A, Chen P, Boscia J, Heller B, Morris J, et al. Effect of Bamlanivimab as Monotherapy or in Combination With Etesevimab on Viral Load in Patients With Mild to Moderate COVID-19: A Randomized Clinical Trial. JAMA [Internet]. 2021
- 45. Padmanabhan U, Mukherjee S, Borse R, Joshi S, Deshmukh R. Phase II clinical trial for evaluation of BCG as potential therapy for COVID-19 [Preprint]. MedRxiv 2020. Available from: https://doi.org/10.1101/2020.10.28.20221630.
- 46. Li T, Sun L, Zhang W, Zheng C, Jiang C, Chen M, et al. Bromhexine hydrochloride tablets for the treatment of moderate COVID-19: an open-label randomized controlled pilot study. Clin Transl Sci 2020;13(6):1096-1102. Available from: https://doi.org/10.1111/cts.12881.
- 47. Ansarin K, Tolouian R, Ardalan M, Taghizadieh A, Varshochi M, Teimouri S, et al. 2020. Effect of bromhexine on clinical outcomes and mortality in COVID-19 patients: a randomized clinical trial. Bioimpacts 2020;10(4):209–15. Available from: https://doi.org/10.34172/bi.2020.27.
- 48. Thakar A, Panda S, Sakthivel P, Brijwal M, Dhakad S, Choudekar A, et al. Chloroquine nasal drops in asymptomatic & mild COVID-19: An exploratory randomized clinical trial. Indian J Med Res. 2021;0(0):0.
- 49. Cruz LR, Baladron I, Rittoles A, Diaz PA, Valenzuela C, Santana R, et al. Treatment with an anti-CK2 synthetic peptide improves clinical response in COVID-19 patients



- with pneumonia: a randomized and controlled clinical trial [Preprint]. MedRxiv 2020. Available from: https://doi.org/10.1101/2020.09.03.20187112.
- 50. Altay O, Yang H, Aydin M, Alkurt G, Altunal N, Kim W, et al. Combined metabolic cofactor supplementation accelerates recovery in mild-to-moderate COVID-19 [Preprint]. MedRxiv 2020. Available from: https://doi.org/10.1101/2020.10.02.20202614.
- 51. Deftereos SG, Giannopoulos G, Vrachatis DA, Siasos GD, Giotaki SG, Gargalianos P, et al. Effect of colchicine vs standard care on cardiac and inflammatory biomarkers and clinical outcomes in patients hospitalized with coronavirus disease 2019: The GRECCO-19 randomized clinical trial. JAMA Netw Open 2020;3(6):e2013136. Available from: https://doi.org/10.1001/jamanetworkopen.2020.13136.
- 52. Lopes MIF, Bonjorno LP, Giannini MC, Amaral NB, Benatti MN, Rezek UC, et al. 2020. Beneficial effects of colchicine for moderate to severe COVID-19: an interim analysis of a randomized, double-blinded, placebo controlled clinical trial [Preprint]. MedRxiv 2020. Available from: https://doi.org/10.1101/2020.08.06.20169573.
- 53. Farhad S, Pourfarzi F, Ataei S. The impact of colchicine on the COVID-19 patients: a clinical trial study [Preprint]. ResearchSquare 2020. Available from: https://doi.org/10.21203/rs.3.rs-69374/v1.
- 54. Tardif J-C, Bouabdallaoui N, L'Allier PL, Gaudet D, Shah B, Pillinger MH, et al. Efficacy of Colchicine in Non-Hospitalized Patients with COVID-19 [Internet]. Infectious Diseases (except HIV/AIDS); 2021 Jan [cited 2021 Jan 28]. Available from: http://medrxiv.org/lookup/doi/10.1101/2021.01.26.21250494
- 55. Scarsi, Mirko, Silvia Piantoni S, Enrico Colombo E, Paolo Airó P, Donata Richini D, Marco Miclini M, Valeria Bertasi, et al. 2020. Association between treatment with colchicine and improved survival in a single-centre cohort of adult hospitalised patients with COVID-19 pneumonia and acute respiratory distress syndrome. Ann Rheum Dis 2020;79:1286-89. Available from: https://doi.org/10.1136/annrheumdis-2020-217712.
- 56. Brunetti L, Diawara O, Tsai A, Firestein BL, Nahass RG, Poiani G, Schlesinger N. Colchicine to weather the cytokine storm in hospitalized patients with COVID-19. J Clin Med 2020;9(9):2961. Available from: https://doi.org/10.3390/jcm9092961.
- 57. Li L, Zhang W, Hu Y, Tong X, Zheng S, Yang J, et al. Effect of convalescent plasma therapy on time to clinical improvement in patients with severe and life-threatening COVID-19: a randomized clinical trial. JAMA 2020;324(5):460-70. Available from: https://doi.org/10.1001/jama.2020.10044.
- 58. Gharbharan A, Jordans CCE, GeurtsvanKessel C, den Hollander JG, Karim F, Mollema PN, et al. Convalescent plasma for COVID-19: a randomized clinical trial [Preprint]. MedRxiv 2020. Available from: https://doi.org/10.1101/2020.07.01.20139857.





- 59. Avendano-Sola C, Ramos-Martinez A, Munez-Rubio E, Ruiz-Antoran B, de Molina RM, Torres F, et al. Convalescent plasma for COVID-19: a multicenter, randomized clinical trial [Preprint]. MedRxiv 2020. Available from: https://doi.org/10.1101/2020.08.26.20182444.
- 60. Agarwal A, Mukherjee A, Kumar G, Chatterjee P, Bhatnagar T, Malhotra P, et al. Convalescent plasma in the management of moderate COVID-19 in India: an open-label parallel-arm phase II multicentre randomized controlled trial (PLACID Trial) [Preprint]. MedRxiv 2020. Available from: https://doi.org/10.1101/2020.09.03.20187252.
- 61. Simonovich VA, Burgos Pratx LD, Scibona P, Beruto MV, Vallone MG, Vázquez C, et al. A randomized trial of convalescent plasma in COVID-19 severe pneumonia. N Engl J Med 2020; NEJMoa2031304. Available from: https://doi.org/10.1056/NEJMoa2031304.
- 62. Bajpai M, Kumar S, Maheshwari A, Chabra K, Kale P, Gupta A, et al. Efficacy of convalescent plasma therapy compared to fresh frozen plasma in severely ill COVID-19 patients: a pilot randomized controlled trial [Preprint]. MedRxiv 2020. Available from: https://doi.org/10.1101/2020.10.25.20219337.
- 63. AlQahtani M, Abdulrahman A, AlMadani A, Yousif AlAli S, Al Zamrooni AM, Hejab A, et al. Randomized controlled trial of convalescent plasma therapy against standard therapy in patients with severe COVID-19 disease [Preprint]. 2020 MedRxiv 2020. Available from: https://doi.org/10.1101/2020.11.02.20224303.
- 64. Libster R, Pérez Marc G, Wappner D, Coviello S, Bianchi A, Braem V, et al. Early High-Titer Plasma Therapy to Prevent Severe Covid-19 in Older Adults. N Engl J Med. 2021 Jan 6;NEJMoa2033700.
- 65. Ray Y, Paul SR, Bandopadhyay P, D'Rozario R, Sarif J, Lahiri A, Bhowmik D, et al. Clinical and Immunological Benefits of Convalescent Plasma Therapy in Severe COVID-19: Insights from a Single Center Open Label Randomised Control Trial. [Preprint]. 2020 Infectious Diseases (except HIV/AIDS). https://doi.org/10.1101/2020.11.25.20237883.
- 66. Balcells ME, Rojas L, Le Corre N, Martínez-Valdebenito C, Ceballos ME, et al. Early anti-SARS-CoV-2 convalescent plasma in patients admitted for COVID-19: a randomized phase II clinical trial [Preprint]. MedRxiv 2020. Available from: https://doi.org/10.1101/2020.09.17.20196212.
- 67. Joyner MJ, Bruno KA, Klassen SA, Kunze KL, Johnson PW, Lesser ER, et al. Safety update: COVID-19 convalescent plasma in 20,000 hospitalized patients. Mayo Clin Proc 2020;95(9):1888–97. Available from: https://doi.org/10.1016/j.mayocp.2020.06.028
- 68. Chen J, Xia L, Liu L, Xu Q, Ling Y, Huang D, et al. Antiviral activity and safety of darunavir/cobicistat for the treatment of COVID-19. Open Forum Infect Dis 2020;7(7):ofaa241. Available from: https://doi.org/10.1093/ofid/ofaa241.





- 69. Cadegiani FA, McCoy J, Wambier CG, Goren A. 5-alpha-reductase inhibitors reduce remission time of COVID-19: results from a randomized double blind placebo controlled interventional trial in 130 SARS-CoV-2 positive men [Preprint]. MedRxiv 2020. Available from: https://doi.org/10.1101/2020.11.16.20232512.
- 70. Delgado-Enciso I, Paz-Garcia J, Barajas-Saucedo CE, Mokay-Ramírez KA, Meza-Robles C, Lopez-Flores R, et al. Patient-reported health outcomes after treatment of COVID-19 with nebulized and/or intravenous neutral electrolyzed saline combined with usual medical care versus usual medical care alone: a randomized, open-label, controlled trial [Preprint]. ResearchSquare 2020. Available from: https://doi.org/10.21203/rs.3.rs-68403/v1.
- 71. Olha Holubovska, Denisa Bojkova, Stefano Elli, Marco bechtel, David Boltz, Miguel Muzzio, et al. Enisamium is an inhibitor of the SARS-CoV-2 RNA polymerase and shows improvement of recovery in COVID-19 patients in an interim analysis of a clinical trial. medRxiv [Internet]. 2021.
- 72. Mather JF, Seip RL, McKay RG. Impact of famotidine use on clinical outcomes of hospitalized patients with COVID-19. Am J Gastroenterol 2020;115 (10):1617-23. Available from: https://doi.org/10.14309/ajg.0000000000000832.
- 73. Shoaibi A, Fortin S, Weinstein R, Berlin J, Ryan P. Comparative effectiveness of famotidine in hospitalized COVID-19 patients [Preprint]. MedRxiv 2020. Available from: https://doi.org/10.1101/2020.09.23.20199463.
- 74. Yeramaneni S, Doshi P, Sands K, Cooper M, Kurbegov D, Fromell G. 2020. Famotidine use is not associated with 30-day mortality: a coarsened exact match study in 7158 hospitalized patients with coronavirus disease 2019 from a large healthcare system. Gastroenterology 2020; S0016508520352495. Available from: https://doi.org/10.1053/j.gastro.2020.10.011.
- 75. Chen C, Huang J, Cheng Z, Wu J, Chen S, Zhang Y, et al. Favipiravir versus arbidol for COVID-19: a randomized clinical trial [Preprint]. MedRxiv 2020. Available from: https://doi.org/10.1101/2020.03.17.20037432.
- 76. Ivashchenko AA, Dmitriev KA, Vostokova NV, Azarova VN, Blinow AA, Egorova AN, et al. Interim results of a phase II/III multicenter randomized clinical trial of AVIFAVIR in hospitalized patients with COVID-19. MedRxiv 202. Available from: https://doi.org/10.1101/2020.07.26.20154724.





- 77. Doi Y, Hibino M, Hase R, Yamamoto M, Kasamatsu Y, Hirose M, et al. A prospective, randomized, open-label trial of early versus late favipiravir in hospitalized patients with COVID-19. Antimicrob Agents Chemother 2020; 64:e01897-20. Available from: https://doi.org/10.1128/AAC.01897-20.
- 78. Dabbous HM, El-Sayed MH, El Assal G, Elghazaly H, Ebeid FFS, Sherief AF, et al. A randomized controlled study of favipiravir vs hydroxychloroquine in COVID-19 management: what have we learned so far? [Preprint]. ResearchSquare 2020. Available from: https://doi.org/10.21203/rs.3.rs-83677/v1.
- 79. Zhao H, Zhu Q, Zhang C, Li J, Wei M, Qin Y, et al. Tocilizumab combined with favipiravir in the treatment of COVID-19: a multicenter trial in a small sample size. Biomed Pharmacother 2021; 133:110825. Available from: https://doi.org/10.1016/j.biopha.2020.110825.
- 80. Khamis F, Al Naabi H, Al Lawati A, Ambusaidi Z, Al Sharji M, Al Barwani U, et al. Randomized controlled open label trial on the use of favipiravir combined with inhaled interferon beta-1b in hospitalized patients with moderate to severe COVID-19 pneumonia. Int J Infect Dis 2020; 102:538-43. Available from: https://doi.org/10.1016/j.ijid.2020.11.008.
- 81. Ruzhentsova T, Chukhliaev P, Khavkina D, Garbuzov A, Oseshnyuk R, Soluyanova T, et al. Phase 3 trial of coronavir (favipiravir) in patients with mild to moderate COVID-19 [Preprint]. 2020. Available from SSRN: https://doi.org/10.2139/ssrn.3696907.
- 82. Udwadia ZF, Singh P, Barkate H, Patil S, Rangwala S, Pendse A, et al. Efficacy and safety of favipiravir, an oral RNA-dependent RNA polymerase inhibitor, in mild-to-moderate COVID-19: a randomized, comparative, open-label, multicenter, phase 3 clinical trial [Preprint]. Int J Infect Dis 2020. Available from: https://doi.org/10.1016/j.ijid.2020.11.142.
- 83. Ogarev Mordovia State University, Saransk, Russian Federation, Balykova LA, Govorov AV, A.I.Evdokimov Moscow State University of Medicine and Dentistry, Moscow, Russian Federation, Vasilyev AO, A.I.Evdokimov Moscow State University of Medicine and Dentistry, Moscow, Russian Federation, et al. Characteristics of COVID-19 and possibilities of early causal therapy. Results of favipiravir use in clinical practice. Infekc bolezni. 2020;18(3):30–40.



- 84. Davoodi L, Abedi SM, Salehifar E, Alizadeh-Navai R, Rouhanizadeh H, Khorasani G, Hosseinimehr SJ. Febuxostat therapy in outpatients with suspected COVID-19: a clinical trial. Int J Clin Pract 2020; 74:e13600. Available from: https://doi.org/10.1111/ijcp.13600.
- 85. Lenze EJ, Mattar C, Zorumski CF, Stevens A, Schweiger J, Nicol GE, et al. Fluvoxamine vs placebo and clinical deterioration in outpatients with symptomatic COVID-19: a randomized clinical trial. JAMA 2020 Published online November 12, 2020. Available from: https://doi.org/10.1001/jama.2020.22760.
- 86. Borba MGS, Val FFA, Sampaio VS, Alexandre MAA, Melo GC, Brito M, et al. Effect of high vs low doses of chloroquine diphosphate as adjunctive therapy for patients hospitalized with severe acute respiratory syndrome coronavirus 2 (SARS-CoV-2) infection: a randomized clinical trial. JAMA Netw Open 2020;3(4):e208857. Available from: https://doi.org/10.1001/jamanetworkopen.2020.8857.
- 87. Huang M, Tang T, Pang P, Li M, Ma R, Lu J, et al. Treating COVID-19 with chloroquine. J Mol Cell Biol 2020;12(4):322–25. Available from: https://doi.org/10.1093/jmcb/mjaa014.
- 88. The RECOVERY Collaborative Group. Effect of hydroxychloroquine in hospitalized patients with COVID-19. N Engl J Med 2020;383:2030-40. Available from: https://doi.org/10.1056/NEJMoa2022926.
- 89. Mitja O, Ubals M, Corbacho M, Alemany A, Suner C, Tebe C, et al. A cluster-randomized trial of hydroxychloroquine as prevention of COVID-19 transmission and disease [Preprint]. MedRxiv 2020. Available from: https://doi.org/10.1101/2020.07.20.20157651.
- 90. Boulware DR, Pullen MF, Bangdiwala AS, Pastick KA, Lofgren SM, Okafor EC, et al. A randomized trial of hydroxychloroquine as postexposure prophylaxis for COVID-19. N Engl J Med 2020;383:517-25. Available from: https://doi.org/10.1056/NEJMoa2016638.
- 91. Cavalcanti AB, Zampieri FG, Rosa RG, Azevedo LCP, Veiga VC, Avezum A, et al. Hydroxychloroquine with or without azithromycin in mild-to-moderate COVID-19. N Engl J Med 2020;383:2041-52. Available from: https://doi.org/10.1056/NEJMoa2019014.



- 92. Kamran SM, Mirza ZH, Naseem A, Saeed F, Azam R, Ullah N, et al. Clearing the fog: is HCQ effective in reducing COVID-19 progression: a randomized controlled trial [Preprint]. MedRxiv 2020. Available from: https://doi.org/10.1101/2020.07.30.20165365.
- 93. Skipper CP, Pastick KA, Engen NW, Bangdiwala AS, Abassi M, Lofgren SM, et al. Hydroxychloroquine in nonhospitalized adults with early COVID-19: a randomized trial. Ann Int Med 2020;173(8):623-31. Available from: https://doi.org/10.7326/M20-4207.
- 94. Mitjà O, Corbacho-Monné M, Ubals M, Tebe C, Peñafiel J, Tobias A, et al. Hydroxychloroquine for early treatment of adults with mild COVID-19: a randomized-controlled trial. Clin Infect Dis 2020; ciaa1009. Available from: https://doi.org/10.1093/cid/ciaa1009.
- 95. Tang W, Cao Z, Han M, Wang Z, Chen J, Sun W, et al. Hydroxychloroquine in patients with mainly mild to moderate coronavirus disease 2019: open label, randomised controlled trial. BMJ 2020;369:m1849. Available from: https://doi.org/10.1136/bmj.m1849.
- 96. Chen Z, Hu J, Zhang Z, Jiang SS, Han S, Yan D, et al. Efficacy of hydroxychloroquine in patients with COVID-19: results of a randomized clinical trial [Preprint]. MedRxiv 2020. Available from: https://doi.org/10.1101/2020.03.22.20040758.
- 97. Chen L, Zhang Z-y, Fu J-g, Feng Z-p, Zhang S-z, Han Q-y, et al. Efficacy and safety of chloroquine or hydroxychloroquine in moderate type of COVID-19: a prospective open-label randomized controlled study [Preprint]. MedRxiv 2020. Available from: https://doi.org/10.1101/2020.06.19.20136093.
- 98. Chen C-P, Lin Y-C, Chen T-C, Tseng T-Y, Wong H-L, Kuo C-Y, et al. A multicenter, randomized, open-label, controlled trial to evaluate the efficacy and tolerability of hydroxychloroquine and a retrospective study in adult patients with mild to moderate coronavirus disease 2019 (COVID-19) [Preprint]. MedRxiv 2020. Available from: https://doi.org/10.1101/2020.07.08.20148841.
- 99. Chen J, Liu D, Liu L, Liu P, Xu Q, Xia L, et al. A pilot study of hydroxychloroquine in treatment of patients with moderate COVID-19. 浙江大学学报(医学版)(Journal of Zhejiang University. Medical Sciences) 2020; 49(2):215–19. Available from: https://doi.org/10.3785/j.issn.1008-9292.2020.03.03.
- 100. Abd-Elsalam S, Esmail ES, Khalaf M, Abdo EF, Medhat MA, Abd El Ghafar MS, et al. Hydroxychloroquine in the treatment of COVID-19: a multicenter randomized



- controlled study. Am J Trop Med Hyg 2020; 13(4):635-39. Available from: https://doi.org/10.4269/ajtmh.20-0873.
- 101. Rajasingham R, Bangdiwala AS, Nicol MR, Skipper CP, Pastick KA, Axelrod ML, et al. Hydroxychloroquine as pre-exposure prophylaxis for COVID-19 in healthcare workers: a randomized trial. Clin Infect Dis 2020; ciaa1571. Available from: https://doi.org/10.1093/cid/ciaa1571.
- 102. Ulrich RJ, Troxel AB, Carmody E, Eapen J, Bäcker M, DeHovitz JA, et al. Treating COVID-19 with hydroxychloroquine (TEACH): a multicenter, double-blind, randomized controlled trial in hospitalized patients. Open Forum Infect Dis 2020;7(10): ofaa446. Available from: https://doi.org/10.1093/ofid/ofaa446.
- 103. Grau-Pujol B, Camprubí D, Marti-Soler H, Fernández-Pardos M, Carreras-Abad C, et al. Pre-exposure prophylaxis with hydroxychloroquine for COVID-19: initial results of a double-blind, placebo-controlled randomized clinical trial [Preprint]. ResearchSquare 2020. Available from: https://doi.org/10.21203/rs.3.rs-72132/v1.
- 104. Abella BS, Jolkovsky EL, Biney BT, Uspal JE, Hyman MC, Frank I, et al. Efficacy and safety of hydroxychloroquine vs placebo for pre-exposure SARS-CoV-2 prophylaxis among health care workers: a randomized clinical trial. JAMA Int Med 2020 published online September 30. Available from: https://doi.org/10.1001/jamainternmed.2020.6319.
- 105. WHO Solidarity Trial Consortium, Pan H, Peto R, Abdool Karim Q, Alejandria M, Henao Restrepo AM, Hernandez Garcia C, et al. Repurposed antiviral drugs for COVID-19; interim WHO SOLIDARITY trial results [Preprint]. MedRxiv 2020. Available at: https://doi.org/10.1101/2020.10.15.20209817.
- 106. Barnabas RV, Brown ER, Bershteyn A, Stankiewicz Karita HC, Johnston C, Thorpe LE, Kottkamp A, et al. Hydroxychloroquine as Postexposure Prophylaxis to Prevent Severe Acute Respiratory Syndrome Coronavirus 2 Infection: A Randomized Trial. Annals of Internal Medicine 2020. https://doi.org/10.7326/M20-6519.
- 107. Self WH, Semler MW, Leither LM, Casey JD, Angus DC, Brower RG, et al. Effect of hydroxychloroquine on clinical status at 14 days in hospitalized patients with COVID-19: a randomized clinical trial. JAMA 2020;324(21):2165-76. Available from: https://doi.org/10.1001/jama.2020.22240.
- 108. Brown SM, Peltan I, Kumar N, Leither L, Webb BJ, Starr N, et al. Hydroxychloroquine vs. azithromycin for hospitalized patients with COVID-19





- (HAHPS): results of a randomized, active comparator trial. Ann Am Thor Soc 2020; published online 9 November 2020. Available from: https://doi.org/10.1513/AnnalsATS.202008-940OC.
- 109. Dubée V, Roy P-M, Vielle B, Parot-Schinkel E, Blanchet O, Darsonval A, et al. A placebo-controlled double blind trial of hydroxychloroquine in mild-to-moderate COVID-19 [Preprint]. MedRxiv 2020. Available from: https://doi.org/10.1101/2020.10.19.20214940.
- 110. Omrani AS, Pathan SA, Thomas SA, Harris TRE, Coyle PV, Thomas CE, et al. Randomized double-blinded placebo-controlled trial of hydroxychloroguine with or without azithromycin for virologic cure of non-severe COVID-19. EClinicalMedicine 2020;29: 100645. Available from: https://doi.org/10.1016/j.eclinm.2020.100645.
- 111. Mansour E, Palma AC, Ulaf RG, Ribeiro LC, Bernardes AF, Nunes TA, et al. Pharmacological inhibition of the kinin-kallikrein system in severe COVID-19: a proofof-concept study [Preprint]. MedRxiv 2020. Available from: https://doi.org/10.1101/2020.08.11.20167353.
- 112. Vlaar APJ, e Bruin S, Busch M, Timmermans SAMEG, van Zeggeren IE, Koning R, et al. Anti-C5a antibody IFX-1 (vilobelimab) treatment versus best supportive care for patients with severe COVID-19 (PANAMO): an exploratory, open-label, phase 2 randomised controlled trial. Lancet Rheumatol 2020;2(12):E764-73. Available from: https://doi.org/10.1016/S2665-9913(20)30341-6.
- 113. Esquivel-Moynelo I, Perez-Escribano J, Duncan-Robert Y, Vazque-Blonquist D, Bequet-Romero M, Baez-Rodriguez L, et al. Effect and safety of combination of interferon alpha-2b and gamma or interferon alpha-2b for negativization of SARS-CoV-2 viral RNA: preliminary results of a randomized controlled clinical trial [Preprint]. MedRxiv 2020. Available from: https://doi.org/10.1101/2020.07.29.20164251
- 114. Davoudi-Monfared E, Rahmani H, Khalili H, Hajiabdolbaghi M, Salehi M, Abbasian L, et al. Efficacy and safety of interferon beta-1a in treatment of severe COVID-19: a randomized clinical trial [Preprint] MedRxiv 2020. Available from: https://doi.org/10.1101/2020.05.28.20116467.
- 115. Darazam I, Pourhoseingholi M, Shokouhi S, Irvani S, Mokhtari M, Shabani M, et al. Role of Interferon Therapy in Severe COVID-19: The COVIFERON Randomized Controlled Trial. ResearchSquare [Internet]. 2021.
- 116. Darazam I, Hatami F, Rabiei M, Pourhoseingholi M, Shabani M, Shokouhi S, et al. An Investigation Into the Beneficial Effects of High-Dose Interferon beta 1-a, Compared to Low-Dose Interferon Beta 1-a (the base therapeutic regimen) in moderate to severe COVID-19. ResearchSquare [Internet]. 2021.





- 117. Monk PD, Marsden RJ, Tear VJ, Brookes J, Batten TN, Mankowski M, et al. Safety and efficacy of inhaled nebulised interferon beta-1a (SNG001) for treatment of SARS-CoV-2 infection: a randomised, double-blind, placebo-controlled, phase 2 trial. Lancet Respir Med 2020; published online 12 November 2020. Available from: https://doi.org/10.1016/S2213-2600(20)30511-7.
- 118. Rahmani H, Davoudi-Monfared E, Nourian A, Khalili H, Hajizadeh N, Jalalabadi NZ, et al. Interferon β-1b in treatment of severe COVID-19: a randomized clinical trial. Int Immunopharmacol 2020;88:106903. Available from: https://doi.org/10.1016/j.intimp.2020.106903.
- Fu W, Yan L, Liu L, Hu H, Cheng X, Liu P, et al. An open-label, randomized trial of the combination of IFN-κ plus TFF2 with standard care in the treatment of patients with moderate COVID-19. EclinicalMedicine 2020;27:100547. Available from: https://doi.org/10.1016/j.eclinm.2020.100547.
- 120. Kumar S, de Souza R, Nadkar M, Guleria R, Trikha A, Joshi SR, Loganathan S, Vaidyanathan S, Marwah A, and Athalye S. A Two-Arm, Randomized, Controlled, Multi-Centric, Open-Label Phase-2 Study to Evaluate the Efficacy and Safety of Itolizumab in Moderate to Severe ARDS Patients Due to COVID-19. [Preprint]. Allergy and Immunology 2020. https://doi.org/10.1101/2020.12.01.20239574.
- 121. Shouman W., Nafae M., Awad Hegazy A., et al. Use of Ivermectin as a potential chemoprophylaxis for COVID-19 in Egypt: A Randomised clinical trial Journal of Clinical and Diagnostic Research, doi:10.7860/JCDR/2020/46795.0000
- 122. Chowdhury ATMM, Shahbaz M, Karim MR, Islam J, Guo D, He S. A randomized trial of ivermectin-doxycycline and hydroxychloroquine-azithromycin therapy on COVID19 patients [Preprint]. ResearchSquare 2020. Available from: https://doi.org/10.21203/rs.3.rs-38896/v1.
- 123. Podder C, Chowdhury N, Sina M, Haque W. Outcome of ivermectin treated mild to moderate COVID-19 cases: a single-centre, open-label, randomised controlled study [Internet]. IMC J Med Sci 2020;14(2):002. Available from: http://www.imcjms.com/registration/journal_abstract/353
- 124. Hashim HA, Maulood MF, Rasheed AM, Fatak DF, Kabah KK, Abdulamir AS. Controlled randomized clinical trial on using ivermectin with doxycycline for treating COVID-19 patients in Baghdad, Iraq [Preprint]. MedRxiv 2020. Available from: https://doi.org/10.1101/2020.10.26.20219345.



- 125. Elgazzar A, Hany B, Youssef SA, Hafez M, Moussa H. Efficacy and safety of ivermectin for treatment and prophylaxis of COVID-19 pandemic [Preprint]. ResearchSquare 2020. Available from: https://doi.org/10.21203/rs.3.rs-100956/v1.
- 126. Krolewiecki A, Lifschitz A, Moragas M, Travacio M, Valentini R, Alonso DF, et al. Antiviral effect of high-dose ivermectin in adults with COVID-19: a pilot randomised, controlled, open label, multicentre trial [Preprint]. 2020 Available from SSRN: https://doi.org/10.2139/ssrn.3714649.
- 127. Niaee MS, Gheibi N, Namdar P, Allami A, Zolghadr L, Javadi A, Amin Karampour, et al. 2020. Ivermectin as an adjunct treatment for hospitalized adult COVID-19 patients: a randomized multi-center clinical trial [Preprint]. ResearchSquare 2020. https://doi.org/10.21203/rs.3.rs-109670/v1.
- 128. Sabeena A, Karim MM, Ross ag, Hossain ms, Clemens jd, Sumiya MK, Phru CS, et al. A Five Day Course of Ivermectin for the Treatment of COVID-19 May Reduce the Duration of Illness. International Journal of Infectious Diseases 2020. S1201971220325066. https://doi.org/10.1016/j.ijid.2020.11.191.
- 129. Chaccour C, Casellas A, Blanco-Di Matteo A, Pineda I, Fernandez-Montero A, Ruiz-Castillo P, et al. The effect of early treatment with ivermectin on viral load, symptoms and humoral response in patients with non-severe COVID-19: A pilot, doubleblind, placebo-controlled, randomized clinical trial. EClinicalMedicine. 2021 Jan;100720.
- 130. Zeeshan Khan Chachar A, Ahmad Khan K, Asif M, Tanveer K, Khaqan A, Basri R. Effectiveness of Ivermectin in SARS-CoV-2/COVID-19 Patients. ijSciences. 2020;9(09):31–5.
- 131. Babalola OE, Bode CO, Ajayi AA, Alakaloko FM, Akase IE, Otrofanowei E, et al. Ivermectin shows clinical benefits in mild to moderate Covid19 disease: A randomised controlled double blind dose response study in Lagos. [Internet]. Infectious Diseases (except HIV/AIDS); 2021 Jan [cited 2021 Jan 7]. Available from: http://medrxiv.org/lookup/doi/10.1101/2021.01.05.21249131
- 132. Kirti R, Roy R, Pattadar C, Raj R, Agarwal N, Biswas B, et al. Ivermectin as a potential treatment for mild to moderate COVID-19: A double blind randomized placebocontrolled trial [Internet]. Infectious Diseases (except HIV/AIDS); 2021 Jan [cited 2021 Jan 11]. Available from: http://medrxiv.org/lookup/doi/10.1101/2021.01.05.21249310



- 133. Hill A, Abdulamir A, Ahmed S, Asghar A, Babalola OE, Basri R, et al. Metaanalysis of randomized trials of ivermectin to treat SARS-CoV-2 infection [Internet]. In Review; 2021 Jan [cited 2021 Jan 29]. Available from: https://www.researchsquare.com/article/rs-148845/v1
- 134. Sakoulas G, Geriak M, Kullar R, Greenwood K, Habib M, Vyas A, et al. Intravenous immunoglobulin (IVIG) significantly reduces respiratory morbidity in COVID-19 pneumonia: a prospective randomized trial [Preprint]. MedRxiv 2020. Available from: https://doi.org/10.1101/2020.07.20.20157891.
- 135. Gharebaghi N, Nejadrahim R, Mousavi SJ, Sadat-Ebrahimi S-R, Hajizadeh R. The use of intravenous immunoglobulin gamma for the treatment of severe coronavirus disease 2019: a randomised placebo-controlled double-blind clinical trial [Preprint]. ResearchSquare 2020. Available from: https://doi.org/10.21203/rs.3.rs-40899/v2.
- Tabarsi P, Barati S, Jamaati H, Haseli S, Marjani M, Moniri A, et al. Evaluating the effects of intravenous immunoglobulin (IVIG) on the management of severe COVID-19 cases: a randomized controlled trial [Internet]. Int Immunopharmacol 2020:107205. Available from: https://doi.org/10.1016/j.intimp.2020.107205.
- 137. Hu K, Wang M, Zhao Y, Zhang Y, Wang T, Zheng Z, et al. A small-scale medication of leflunomide as a treatment of COVID-19 in an open-label blank-controlled clinical trial [Internet]. Virol Sin 2020. Available from: https://doi.org/10.1007/s12250-020-00258-7.
- 138. Wang M, Zhao Y, Hu W, Zhao D, Zhang Y, Wang T, et al. Treatment of COVID-19 patients with prolonged post-symptomatic viral shedding with leflunomide -- a single-center, randomized, controlled clinical trial [Internet]. Clin Infect Dis 2020; ciaa1417. Available from: https://doi.org/10.1093/cid/ciaa1417.
- 139. Roostaei A, Meybodi Z, Mosavinasab S, Karimzadeh I, Sahebnasagh A, Gholinataj M, et al. Efficacy and Safety of Levamisole Treatment in Clinical Presentations of Patients With COVID-19: A Double-Blind, Randomized, Controlled Trial. ResearchSquare [Internet]. 2021.
- 140. Cao B, Wang Y, Wen D, Liu W, Wang J, Fan G, et al. A trial of lopinavirritonavir in adults hospitalized with severe Covid-19. N Engl J Med 2020; 382(19): 1787–99. Available from: https://doi.org/10.1056/NEJMoa2001282.



- 141. Li Y, Xie Z, Lin W, Cai W, Wen C, Guan Y, et al. Efficacy and safety of lopinavir/ritonavir or arbidol in adult patients with mild/moderate COVID-19: an exploratory randomized controlled trial [Internet]. Clin Advance 2020, published online 4 May 2020. Available from: https://doi.org/10.1016/j.medj.2020.04.001.
- 142. RECOVERY Collaborative Group. Lopinavir–ritonavir in patients admitted to hospital with COVID-19 (RECOVERY): a randomised, controlled, open-label, platform trial. Lancet 2020; 396 (10259): 1345-52. Available from: https://doi.org/10.1016/S0140-6736(20)32013-4.
- 2143. Zheng F, Zhou Y, Zhou Z, Ye F, Huang B, Huang Y, et al. A novel protein drug, novaferon, as the potential antiviral drug for COVID-19 [Preprint]. MedRxiv 2020. Available from: https://doi.org/10.1101/2020.04.24.20077735.
- 144. Chen Y-K, Huang Y-Q, Tang S-Q, Xu X-L, Zeng Y-M, He X-Q, et al. Comparative effectiveness and safety of ribavirin plus interferon-alpha, lopinavir/ritonavir plus interferon-alpha and ribavirin plus lopinavir/ritonavir plus interferon-alpha in patients with mild to moderate novel coronavirus pneumonia: results of a randomized, open-labeled prospective study [Preprint]. 2020. Available from SSRN: https://doi.org/10.2139/ssrn.3576905.
- 145. Shu L, Niu C, Li R, Huang T, Wang Y, Huang M, et al. Treatment of severe COVID-19 with human umbilical cord mesenchymal stem cells. Stem Cell Res Ther 2020;11(1):361. Available from: https://doi.org/10.1186/s13287-020-01875-5.
- 146. Shi L, Huang H, Lu X, Yan X, Jiang X, Xu R, et al. Treatment with human umbilical cord-derived mesenchymal stem cells for COVID-19 patients with lung damage: a randomised, double-blind, placebo controlled phase 2 trial [Preprint]. MedRxiv 2020. Available from: https://doi.org/10.1101/2020.10.15.20213553.
- 147. Lanzoni G, Linetsky E, Correa D, Cayetano SM, Marttos AC, Alvarez RA, et al. Umbilical cord mesenchymal stem cells for COVID-19 ARDS: a double blind, phase 1/2a, randomized controlled trial [Preprint]. 2020. Available from SSRN: https://doi.org/10.2139/ssrn.3696875.
- 148. Painter WP, Holman W, Bush JA, Almazedi F, Malik H, Eraut NCJE, et al. Human Safety, Tolerability, and Pharmacokinetics of a Novel Broad-Spectrum Oral Antiviral Compound, Molnupiravir, with Activity Against SARS-CoV-2 [Internet].



- Infectious Diseases (except HIV/AIDS); 2020 Dec [cited 2020 Dec 30]. Available from: http://medrxiv.org/lookup/doi/10.1101/2020.12.10.20235747
- 149. Mukhtar K, Qassim S, DanJuma MI, Mohamedali M, Al Farhan H, Khudair MF, El Tayeh AR, et al. On the Possible Beneficial Role for the Regular Use of Potent Mouthwash Solutions as a Preventive Measure for COVID19 Transmission; Invoking the Evolutionary Biology and Game Theory. [Preprint] 2020. https://doi.org/10.1101/2020.11.27.20234997.
- 150. Azmawati MN, Baharom N, Wan Sulaiman W, Rashid ZZ, Wong KK, Ali UK, Othman SN, et al. Early viral clearance among COVID-19 patients when gargling with povidone-iodine and essential oils: A pilot clinical trial. [Preprint] 2020. https://doi.org/10.1101/2020.09.07.20180448.
- 151. Alencar JCG de, Moreira CdL, Müller AD, Chaves CE, Fukuhara MA, Silva EA da, Miyamoto MdFS, et al. Double-blind, randomized, placebo-controlled trial with Nacetylcysteine for treatment of Severe Acute Respiratory Syndrome caused by COVID-19. Clin Infect Dis 2020: ciaa1443. Available from: https://doi.org/10.1093/cid/ciaa1443.
- 152. Kimura KS, Freeman MH, Wessinger BC, Gupta V, Sheng Q, Huang LC, et al. Interim analysis of an open-label randomized controlled trial evaluating nasal irrigations in non-hospitalized patients with COVID-19. Int Forum Allergy Rhinol 2020;10(12):1325-28. Available from: https://doi.org/10.1002/alr.22703.
- 153. Rocco PRM, Silva PL, Cruz FF, Junior MACM, Tierno PFGMM, Moura MA, et al. Early use of nitazoxanide in mild COVID-19 disease: randomized, placebo-controlled trial [Preprint]. MedRxiv 2020. Available from: https://doi.org/10.1101/2020.10.21.20217208.
- 154. Eilidh B, Barlow-Pay F, Short R, Vilches-Moraga A, Price A, McGovern A, et al. Prior routine use of non-steroidal anti-inflammatory drugs (NSAIDs) and important outcomes in hospitalised patients with COVID-19. J Clin Med 2020;9(8):2586. Available from: https://doi.org/10.3390/jcm9082586.
- 155. Jeong HE, Lee H, Shin HJ, Choe YJ, Filion KB, Shin J-Y. Association between NSAIDs use and adverse clinical outcomes among adults hospitalised with COVID-19 in South Korea: a nationwide study [Preprint] MedRxiv 2020. Available from: https://doi.org/10.1101/2020.06.01.20119768.
- 156. Lund LC, Kristensen KB, Reilev M, Christensen S, Thomsen RW, Christiansen CF, et al. Adverse outcomes and mortality in users of non-steroidal anti-inflammatory drugs who tested positive for SARS-CoV-2: a Danish nationwide cohort study. PLOS



- Med 2020;17(9):e1003308. Available from: https://doi.org/10.1371/journal.pmed.1003308.
- 157. Rinott E, Kozer E, Shapira Y, Bar-Haim A, Youngster I. Ibuprofen use and clinical outcomes in COVID-19 patients. Clin Microbiol Infect 2020;26(9):1259.e5-1259.e7. Available from: https://doi.org/10.1016/j.cmi.2020.06.003.
- 158. Wong AYS, MacKenna B, Morton C, Schultze A, Walker AJ, Bhaskaran K, et al. OpenSAFELY: do adults prescribed non-steroidal anti-inflammatory drugs have an increased risk of death from COVID-19? [Preprint]. MedRxiv 2020. Available from: https://doi.org/10.1101/2020.08.12.20171405.
- 159. Imam Z, Odish F, Gill I, O'Connor D, Armstrong J, Vanood A, et al. Older age and comorbidity are independent mortality predictors in a large cohort of 1305 COVID-19 patients in Michigan, United States. J Intern Med 2020;288(4):469–76. Available from: https://doi.org/10.1111/joim.13119.
- 160. Esba LCA, Alqahtani RA, Thomas A, Shamas N, Alswaidan L, Mardawi G. Ibuprofen and NSAIDs use in COVID-19 infected patients is not associated with worse outcomes [Preprint]. ResearchSquare 2020. Available from: https://doi.org/10.21203/rs.3.rs-85148/v1.
- 161. Mohsen Sedighiyan, Hamed Abdollahi, Elmira Karimi, Mostafa Badeli, Reza Erfanian, Shima Raeesi, et al. Omega-3 polyunsaturated fatty acids supplementation improve clinical symptoms in patients with covid-19: A randomized clinical trial. Authorea [Internet]. 2021.
- 162. Araimo F, Imperiale C, Tordiglione P, Ceccarelli G, Borrazzo C, Alessandri F, et al. Ozone as adjuvant support in the treatment of COVID-19: a preliminary report of probiozovid trial [Preprint] J Med Virol 2020: jmv.26636. Available from: https://doi.org/10.1002/jmv.26636.
- 163. Shah M, Captain J, Vaidya V, Kulkarni A, Valsangkar K, Nair PMK, et al. Safety and efficacy of ozone therapy in mild to moderate COVID-19 patients: A phase 1/11 randomized control trial (SEOT study). International Immunopharmacology. 2021 Feb:91:107301.
- 164. Feld JJ, Kandel C, Biondi MJ, Kozak RA, Zahoor MA, Lemieux C, et al. Peginterferon-lambda for the treatment of COVID-19 in outpatients [Preprint]. MedRxiv 2020. Available from: https://doi.org/10.1101/2020.11.09.20228098.
- 165. Jagannathan P, Andrews J, Bonilla H, Hedlin H, Jacobson K, Balasubramanian V, et al. Peginterferon lambda-1a for treatment of outpatients with uncomplicated COVID-19: a randomized placebo-controlled trial [Preprint]. MedRxiv 2020. Available from: https://doi.org/10.1101/2020.11.18.20234161.



- Maldonado V, Hernandez-Ramírez C, Oliva-Pérez EA, Sánchez-Martínez CO, Pimentel-González JF, Molina-Sánchez JR, Jiménez-Villalba YZ, Chávez-Alderete J, and Loza-Mejía MA. Pentoxifylline Decreases Serum LDH Levels and Increases Lymphocyte Count in COVID-19 Patients: Results from an External Pilot Study. *International Immunopharmacology 2020.* 90 (January): 107209. https://doi.org/10.1016/j.intimp.2020.107209.
- 167. Ghandehari S, Matusov Y, Pepkowitz S, Stein D, Kaderi T, Narayanan D, et al. Progesterone in addition to standard of care versus standard of care alone in the treatment of men admitted to the hospital with moderate to severe COVID-19: a randomised control phase 1 trial [Preprint]. 2020. Available from SSRN: https://doi.org/10.2139/ssrn.3709835.
- 168. Sigamani A, Shetty Madhavi S, Sudhishma RM, Chugani A, Chen-Walden H, Kutty T, and Platt D. Galectin Antagonist Use in Mild Cases of SARS-CoV-2 Cases; Pilot Feasibility Randomised, Open Label, Controlled Trial. [Preprint] 2020. https://doi.org/10.1101/2020.12.03.20238840.
- Marcelo Augusto Duarte Silveira, David De Jong, Erica Batista dos Santos Galvao, Juliana Caldas Ribeiro, Thiago Cerqueira Silva, Andresa Aparecida Berretta, et al. Efficacy of propolis as an adjunct treatment for hospitalized COVID-19 patients: a randomized, controlled clinical trial. medRxiv [Internet]. 2021.
- 170. Cadegiani F, McCoy J, Wambier C, Kovacevic M, Shapiro J, Sinclair R, et al. Proxalutamide (GT0918) Reduces the Rate of Hospitalization and Death in COVID-19 Male Patients: A Randomized Double-Blinded Placebo-Controlled Trial. ResearchSquare [Internet]. 2020.
- 171. Onal H, Arslan B, Ergun NU, Topuz S, Semerci SY, Kurnaz M, et al. Treatment of COVID-19 Patients with Quercetin: A Prospective, Single Centre, Randomized, Controlled Trial [Internet]. Preprints; 2021 Jan [cited 2021 Jan 27].
- 172. Amat-Santos IJ, Santos-Martinez S, López-Otero D, Nombela-Franco L, Gutiérrez-Ibanes E, Del Valle R, et al. Ramipril in high risk patients with COVID-19. J Am Coll Cardiol 2020;76(3):268–76. Available from: https://doi.org/10.1016/j.jacc.2020.05.040.
- 173. Li C, Xiong N, Xu Z, Liu C, Zhang W, Yang M, et al. Recombinant supercompound interferon (RSIFN-Co) versus interferon alfa in the treatment of moderate-to-



- severe COVID-19: a multicentre, randomised, phase 2 trial [Preprint]. 2020. Available from SSRN: https://doi.org/10.2139/ssrn.3622363.
- 174. Weinreich DM, Sivapalasingam S, Norton T, Ali S, Gao H, Bhore R, et al. REGN-COV2, a Neutralizing Antibody Cocktail, in Outpatients with Covid-19. N Engl J Med. 2020 Dec 17;NEJMoa2035002.
- 175. Beigel JH, Tomashek KM, Dodd LE, Mehta AK, Zingman BS, Kalil AC, et al. Remdesivir for the treatment of COVID-19 final report. N Engl J Med 2020;383:1813-26. Available from: https://doi.org/10.1056/NEJMoa2007764.
- 176. Goldman JD, Lye DCB, Hui DS, Marks KM, Bruno R, Montejano R, et al. Remdesivir for 5 or 10 days in patients with severe COVID-19. N Engl J Med 2020;383:1827-37. Available from: https://doi.org/10.1056/NEJMoa2015301.
- 177. Wang Y, Zhang D, Du G, Du R, Zhao J, Jin Y, et al. Remdesivir in adults with severe COVID-19: a randomised, double-blind, placebo-controlled, multicentre trial. Lancet 2020;395(10236):1569–78. Available from: https://doi.org/10.1016/S0140-6736(20)31022-9.
- 178. Spinner CD, Gottlieb RL, Criner GJ, Arribas López JR, Cattelan AM, Viladomiu AS, et al. Effect of remdesivir vs standard care on clinical status at 11 days in patients with moderate COVID-19: a randomized clinical trial. JAMA 2020;324(11):1048-57. Available from: https://doi.org/10.1001/jama.2020.16349.
- 179. Cheng L-l, Guan W-j, Duan C-y, Zhang N-f, Lei C-l, Hu Y, et al. Effect of recombinant human granulocyte colony–stimulating factor for patients with coronavirus disease 2019 (COVID-19) and lymphopenia: a randomized clinical trial. JAMA Intern Med 2020; published online 10 September 2020. Available from: https://doi.org/10.1001/jamainternmed.2020.5503.
- 180. Hung IF, Lung KC, Tso EY, Liu R, Chung TW, Chu MY, et al. Triple combination of interferon beta-1b, lopinavir-ritonavir, and ribavirin in the treatment of patients admitted to hospital with COVID-19: an open-label, randomised, phase 2 trial. Lancet 2020;395(10238):1695–1704. Available from: https://doi.org/10.1016/S0140-6736(20)31042-4.
- 181. Cao Y, Wei J, Zou L, Jiang T, Wang G, Chen L, et al. Ruxolitinib in treatment of severe coronavirus disease 2019 (COVID-19): a multicenter, single-blind, randomized



- controlled trial. J Allergy Clin Immunol 2020;146(1):137-46.E3. Available from: https://doi.org/10.1016/j.jaci.2020.05.019.
- 182. The REMAP-CAP Investigators, Gordon AC. Interleukin-6 Receptor Antagonists in Critically Ill Patients with Covid-19 - Preliminary report [Internet]. Intensive Care and Critical Care Medicine; 2021 Jan [cited 2021 Jan 8]. Available from: http://medrxiv.org/lookup/doi/10.1101/2021.01.07.21249390
- 183. Kasgari HA, Moradi S, Shabani AM, Babamahmoodi F, Badabi ARD, Davoudi L, et al. Evaluation of the efficacy of sofosbuvir plus daclatasvir in combination with ribavirin for hospitalized COVID-19 patients with moderate disease compared with standard care: a single-centre, randomized controlled trial. J Antimicrob Chemother 2020; 75(11):3373-78. Available from: https://doi.org/10.1093/jac/dkaa332.
- 184. Sadeghi A, Asgari AA, Norouzi A, Kheiri Z, Anushirvani A, Montazeri M, et al. Sofosbuvir and daclatasvir compared with standard of care in the treatment of patients admitted to hospital with moderate or severe coronavirus infection (COVID-19): a randomized controlled trial. J Antimicrob Chemother 2020;75(11):3379-85. Available from: https://doi.org/10.1093/jac/dkaa334.
- 185. Yakoot M, Eysa B, Gouda E, Hill A, Helmy SA, Elsayed MR, et al. Efficacy and safety of sofosbuvir/daclatasvir in the treatment of COVID-19: a randomized, controlled study [Preprint]. 2020. Available from SSRN: https://doi.org/10.2139/ssrn.3705289.
- 186. Roozbeh F, Saeedi M, Alizadeh-Navaei R, Hedayatizadeh-Omran A, Merat S, Wentzel H, et al. Sofosbuvir and daclatasvir for the treatment of COVID-19 outpatients: a double-blind, randomized controlled trial. Journal of Antimicrobial Chemotherapy. 2020 Dec 18;dkaa501.
- 187. Corral L, Bahamonde A, delas Revillas FA, Gomez-Barquero J, Abadia-Otero J, Garcia-Ibarbia C et al. GLUCOCOVID: a controlled trial of methylprednisolone in adults hospitalized with COVID-19 pneumonia [Preprint]. MedRxiv 2020. Available from: https://doi.org/10.1101/2020.06.17.20133579.
- 188. Jeronimo CMP, Farias MEL, Almeida Val FF, Sampaio VS, Alexandre MAA, Melo GC, et al. Methylprednisolone as adjunctive therapy for patients hospitalized with COVID-19 (metcovid): a randomised, double-blind, phase IIb, placebo-controlled trial. Clin Infect Dis 2020: ciaa1177. Available from: https://doi.org/10.1093/cid/ciaa1177.





- 189. Horby P, Lim WS, Emberson J, Mafham M, Bell J, Linsell L, et al. Effect of dexamethasone in hospitalized patients with COVID-19: preliminary report [Preprint] MedRxiv 2020. Available from: https://doi.org/10.1101/2020.06.22.20137273.
- 190. The WHO Rapid Evidence Appraisal for COVID-19 Therapies (REACT) Working Group. Association between administration of systemic corticosteroids and mortality among critically ill patients with COVID-19: a meta-analysis. JAMA 2020;324:1330-41. Available from: https://doi.org/10.1001/jama.2020.17023.
- 191. Tomazini BM, Maia IS, Cavalcanti AB, Berwanger O, Rosa RG, Veiga VC, et al. Effect of dexamethasone on days alive and ventilator-free in patients with moderate or severe acute respiratory distress syndrome and COVID-19: the CoDEX randomized clinical trial. JAMA 2020; 324(13):1307-16. Available from: https://doi.org/10.1001/jama.2020.17021.
- 192. The Writing Committee for the REMAP-CAP Investigators, et al. Effect of hydrocortisone on mortality and organ support in patients with severe COVID-19: the REMAP-CAP COVID-19 corticosteroid domain randomized clinical trial. JAMA 2020; 324(13):1317-29. https://doi.org/10.1001/jama.2020.17022.
- 193. Dequin P-F, Heming N, Meziani F, Plantefève G, Voiriot G, Badié J, et al. Effect of hydrocortisone on 21-day mortality or respiratory support among critically ill patients with COVID-19: a randomized clinical trial. JAMA 2020;324(13):1298-1306. Available from: https://doi.org/10.1001/jama.2020.16761.
- 194. Farahani RH, Mosaed R, Nezami-Asl A, Chamanara N, Soleiman-Meigooni S, Kalantar S, et al. Evaluation of the efficacy of methylprednisolone pulse therapy in treatment of Covid-19 adult patients with severe respiratory failure: randomized, clinical trial [Preprint]. ResearchSquare 2020. Available from: https://doi.org/10.21203/rs.3.rs-66909/v1.
- 195. Edalatifard M, Akhtari M, Salehi M, Naderi Z, Jamshidi A, Mostafaei S, et al. Intravenous methylprednisolone pulse as a treatment for hospitalised severe COVID-19 patients: results from a randomised controlled clinical trial [Preprint]. Eur Respir J 2020; published online 17 September 2020. Available from: https://doi.org/10.1183/13993003.02808-2020.
- 196. Tang X, Feng Y-M, Ni J-X, Zhang J-Y, Liu L-M, Hu K, et al. Early Use of Corticosteroid May Prolong SARS-CoV-2 Shedding in Non-Intensive Care Unit Patients



- with COVID-19 Pneumonia: A Multicenter, Single-Blind, Randomized Control Trial. Respiration. 2021 Jan 22;1–11.
- 197. Gonzalez Ochoa AJ, Raffetto JD, Hernandez AG, Zavala NA, Gutierrez O, Vargas A, and Loustaunau J. Sulodexide in the Treatment of Patients with Early Stages of COVID-19: A Randomised Controlled Trial. *MedRxiv* 2020. https://doi.org/10.1101/2020.12.04.20242073.
- 198. Duarte M, Pelorosso FG, Nicolosi L, Salgado MV, Vetulli H, Aquieri A, et al. Telmisartan for treatment of COVID-19 patients: an open randomized clinical trial preliminary report [Preprint]. MedRxiv 2020. Available from: https://doi.org/10.1101/2020.08.04.20167205.
- 199. Rosas I, Bräu N, Waters M, Go RC, Hunter BD, Bhagani S, et al. Tocilizumab in hospitalized patients with COVID-19 pneumonia [Preprint]. MedRxiv 2020. Available from: https://doi.org/10.1101/2020.08.27.20183442.
- 200. Wang D, Fu B, Peng Z, Yang D, Han M, Li M, et al. Tocilizumab ameliorates the hypoxia in COVID-19 moderate patients with bilateral pulmonary lesions: a randomized, controlled, open-label, multicenter trial [Preprint]. 2020. Available from SSRN: https://doi.org/10.2139/ssrn.3667681.
- 201. Salvarani C, Dolci G, Massari M, Merlo DF, Cavuto S, Savoldi L, et al. Effect of tocilizumab vs standard care on clinical worsening in patients hospitalized with COVID-19 pneumonia: a randomized clinical trial [Preprint]. JAMA Int Med 2020; published online 20 October 2020. Available from: https://doi.org/10.1001/jamainternmed.2020.6615.
- 202. Stone JH, Frigault MJ, Serling-Boyd NJ, Fernandes AD, Harvey L, Foulkes AS, et al. Efficacy of tocilizumab in patients hospitalized with COVID-19 [Preprint]. N Engl J Med 2020; published online 21 October 2020. Available from: https://doi.org/10.1056/NEJMoa2028836.
- 203. Hermine O, Mariette X, Tharaux P-L, Resche-Rigon M, Porcher R, Ravaud P, and the CORIMUNO-19 Collaborative Group. Effect of tocilizumab vs usual care in adults hospitalized with COVID-19 and moderate or severe pneumonia: a randomized clinical trial [Preprint]. JAMA Int Med 2020; published online 20 October 2020. Available from: https://doi.org/10.1001/jamainternmed.2020.6820.



- 204. Salama C, Han J, Yau L, Reiss WG, Kramer B, Neidhart JD, et al. Tocilizumab in Patients Hospitalized with Covid-19 Pneumonia. N Engl J Med. 2020 Dec 17;NEJMoa2030340.
- 205. Veiga VC, Prats JAGG, Farias DLC, Rosa RG, Dourado LK, Zampieri FG, et al. Effect of tocilizumab on clinical outcomes at 15 days in patients with severe or critical coronavirus disease 2019: randomised controlled trial. BMJ. 2021 Jan 20;n84.
- 206. Wu X, Yu K, Wang Y, Xu W, Ma H, Hou Y, et al. Efficacy and safety of triazavirin therapy for coronavirus disease 2019: a pilot randomized controlled trial. Engineering 2020;6(10):1185-91. Available from: https://doi.org/10.1016/j.eng.2020.08.011.
- 207. Nojomi M, Yasin Z, Keyvani H, Makiani MJ, Roham M, Laali A, et al. Effect of arbidol on COVID-19: a randomized controlled trial [Preprint]. ResearchSquare 2020. Available from: https://doi.org/10.21203/rs.3.rs-78316/v1.
- 208. Yethindra V, Tagaev T, Uulu MS, Parihar Y. Efficacy of umifenovir in the treatment of mild and moderate COVID-19 patients. Int J Res Pharm Sci 2020;11(SPL1):506–09. Available from: https://doi.org/10.26452/ijrps.v11iSPL1.2839.
- 209. Ghaderkhani S, Khaneshan AS, Salami A, Alavijeh PE, Kouchak HE, Khalili H, et al. Efficacy and safety of arbidol in treatment of patients with COVID-19 infection: a randomized clinical trial [Preprint]. ResearchSquare 2020. Available from: https://doi.org/10.21203/rs.3.rs-91430/v1.
- 210. Zhang J, Rao X, Li Y, Zhu Y, Liu F, Guo G, et al. High-dose vitamin C infusion for the treatment of critically ill COVID-19 [Preprint]. ResearchSquare 2020. Available from: https://doi.org/10.21203/rs.3.rs-52778/v1.
- 211. Kumari P, Dembra S, Dembra P, Bhawna F, Gul A, Ali B, et al. The Role of Vitamin C as Adjuvant Therapy in COVID-19. Cureus [Internet]. 2020 Nov 30 [cited 2021 Jan 11]; Available from: https://www.cureus.com/articles/45284-the-role-of-vitamin-c-as-adjuvant-therapy-in-covid-19
- 212. Jamali Moghadam Siahkali S, Zarezade B, Koolaji S, Alinaghi S, Zendehdel A, Tabarestani M, et al. Safety and Effectiveness of High-Dose Vitamin C in Patients with COVID-19; A Randomized Controlled open-label Clinical Trial . ResearchSquare [Internet]. 2021.



- 213. Castillo ME, Costa LME, Barrios JMV, Díaz JFA, Miranda JL, Bouillon R, Gomez JMQ. Effect of calcifediol treatment and best available therapy versus best available therapy on intensive care unit admission and mortality among patients hospitalized for COVID-19: a pilot randomized clinical study [Preprint]. J Steroid Biochem Mol Biol 2020;203:105751. Available from: https://doi.org/10.1016/j.jsbmb.2020.105751.
- 214. Rastogi A, Bhansali A, Khare N, Suri V, Yaddanapudi N, Sachdeva N, et al. Short term, high-dose vitamin D supplementation for COVID-19 disease: a randomised, placebo-controlled, study (SHADE Study) [Preprint]. Postgrad Med J 2020; published online 12 November 2020. Available from: https://doi.org/10.1136/postgradmedj-2020-139065.
- 215. Murai IH, Fernandes AL, Sales LP, Pinto AJ, Goessler KF, Duran CSC, et al. Effect of vitamin D3 supplementation vs placebo on hospital length of stay in patients with severe COVID-19: a multicenter, double-blind, randomized controlled trial [Preprint]. MedRxiv 2020. Available from: https://doi.org/10.1101/2020.11.16.20232397.
- 216. Hassan M, Abdelmaksoud A, Ghweil A, Rashad A, Aref Z, Khodeary A, et al. Olfactory disturbances as presenting manifestation among Egyptian patients with COVID-19: possible role of zinc [Preprint]. ResearchSquare 2020. Available from: https://doi.org/10.21203/rs.3.rs-107577/v1.
- 217. Abd-Elsalam S, Soliman S, Esmail ES, Khalaf M, Mostafa EF, Medhat MA, Ahmed OA, El Ghafar MSA, Alboraie M, and Hassany SM. Do Zinc Supplements Enhance the Clinical Efficacy of Hydroxychloroquine?: A Randomized, Multicenter Trial. *Biological Trace Element Research* 2020. https://doi.org/10.1007/s12011-020-02512-1.
- 218. Abdelmaksoud AA, Ghweil AA, Hassan MH, Rashad A, Khodeary A, Aref ZF, et al. Olfactory Disturbances as Presenting Manifestation Among Egyptian Patients with COVID-19: Possible Role of Zinc. Biol Trace Elem Res [Internet]. 2021 Jan 7 [cited 2021 Jan 11]; Available from: http://link.springer.com/10.1007/s12011-020-02546-5
- 219. Zhong M, Sun A, Xiao T, Yao G, Sang L, Zheng X, Zhang J, et al. A randomized, single-blind, group sequential, active-controlled study to evaluate the clinical efficacy and safety of α-lipoic acid for critically ill patients with coronavirus disease 2019



(COVID-19) [Preprint]. MedRxiv 2020. Available from: https://doi.org/10.1101/2020.04.15.20066266.

